

Mav	1.	2020
iviu y	÷,	2020

To: Benjamin McPherson (NYSDEC)

- From: John Black (Inventum)
- CC: Jon Williams (Riverview); John Yensan (OSC); Craig Slater (CS Law); Todd Waldrop and James Edwards (Inventum)
- RE: Light Oil Area Storm Water Characterization Sampling Summary Report Riverview Innovation & Technology Campus, Inc. Brownfield Cleanup Program Site No. C915353 Town of Tonawanda, New York

Inventum Engineering, P.C. (Inventum), on behalf of Riverview Innovation & Technology Campus, Inc. (Riverview), is submitting this Light Oil Area Storm Water Characterization Report (sampling report) to the New York State Department of Environmental Conservation (NYSDEC) for the Riverview Brownfield Cleanup Program (BCP) Site (#C915353) located at 3875 River Road, Tonawanda, New York.

Summary and Background

On March 24, 2020 the secondary containment structures and area were inspected by:

- Benjamin McPherson (NYSDEC),
- John Black (Inventum), and
- Keith Adderley (Inventum).

With respect to the New York State Governor's Executive Order 202.8 "New York State on PAUSE", it was considered essential work due to the potential for accumulation of stormwater in the light oil area secondary containment that has limited freeboard. Social distancing was maintained when possible.

Sampling was completed in accordance with the March 19, 2020 Work Plan approved by the NYSDEC. The only variation from the Work Plan was the addition of the collection and testing of multiple bag samples of the sediment in the secondary containments prior to the selection of the location of the sample for testing in the laboratory.

481 Carlisle Drive Suite 202 Herndon, Virginia 20170

Background

The concrete walled light oil processing secondary containment area (Figure 1) surrounding the former light oil storage tanks PT-04¹, PT-12, and PT-13 (nomenclature designated for site management purposes) provided spill protection while the Tonawanda Coke facility was in operation.

- In the former Light Oil Area (Figure 1):
 - PT-04 was labeled "abandoned" in a 2010 drawing (Attachment A). In a circa 1982 drawing (T-R-70-F) the tank was identified as a Wash Oil Circulating Tank (16,000 gallon).
 - PT-12 was labeled "abandoned" in a 2010 drawing. In a circa 1982 drawing (T-R-70-F) the tank was identified as a Wash Oil Decanter Tank (20,000 gallon).
 - PT-13 was labeled "abandoned" in a 2010 drawing. In a circa 1982 drawing (Attached T-R-70-F) the tank was identified as a Muck Tank (6,000 gallon).

The material, if any, contained in the former Wash Oil Circulating Tank (PT-04), Wash Oil Decanter Tank (PT-12), and the "Muck" Tank (PT-13) may meet the definition of a K-143 listed hazardous waste under 6NYCRR Part 371 and 40 CFR §261.32. The stairs to the top of these tanks were blocked, and absent the appropriate safety equipment, the tops of the tanks were not accessed during this sampling effort.

The concrete walled former ammonia concentrating area secondary containment (Figure 1) surrounding the former caustic and weak ammonia liquor storage tanks PT-02, PT-03, ST01 and ST-02 (nomenclature designated for site management purposes) provided spill protection while the Tonawanda Coke facility was in operation.

- In the Ammonia Concentrating Area:
 - PT-02 and PT-03 were labeled weak ammonia liquor storage tanks in both 2010 and circa 1982 drawings. Both are labeled as having 174,000-gallon capacity. Reportedly there is 2 to 3 feet of sludge and up to one foot of liquid in each. That was not verified during this program.
 - ST01 was labeled "abandoned" in a 2010 drawing (Attachment A). The tank was not shown on the circa 1982 drawing. There are multiple openings in the top of the tank. There is liquid in the tank, the depth of approximately 1/3 of the diameter from the bottom.
 - ST02 was labeled "caustic storage tank" in a 2010 drawing (Attachment A). The tank was not shown on the circa 1982 drawing. There are multiple openings in the top of the tank, and it is empty.

The contents² of the tanks, if any, within the light oil secondary containment are not in direct contact with accumulated stormwater but there are two pipes from two of the vessels that do not appear to have been properly closed. Out an abundance of caution, the accumulated stormwater in the light oil secondary containment area will be treated through activated carbon prior to discharge to the POTW. and the POTW will be notified that this water was possibly a K-143 waste. There are pipes from the

² The tanks in the light oil area were labeled as "abandoned" in a set of 2010 drawings. The contents, if any, will be tested during and IRM or the RI.



¹ Note: It has been determined that the designations PT and ST were not assigned by staff familiar with the plant or operations. Many storage tanks are designated with PT and several process tanks are designated with ST.

muck tank and decanter that are either not closed, or ineffectively sealed with a wooden plug, and the secondary containment area contains debris and rubble, and does not appear to have been carefully maintained by the previous owner. Riverview intends to clean the light oil secondary containment area as part of a general housekeeping and site safety and security plan for the BCP Site (to be submitted under separate cover). Prior to being able to clean this area, stormwater contained within the secondary containment is being managed as a K-143 listed waste. This water will be treated using granular activated carbon prior to discharge in accordance with existing permits that allow for discharge of treated stormwater from diked/bermed areas. Settling of the water in the secondary containment was the implemented treatment practice during the emergency response. After the light oil processing secondary containment area has been cleaned and decontaminated and the possibility of any release from the vessels has been eliminated, stormwater accumulated within the limits may be managed under the requirements of a NYSDEC approved Stormwater Water Pollution Prevention Plan (SWPPP) for the BCP Site³.

The contents⁴ of the tanks within the weak ammonia liquor secondary containment are not in contact with the stormwater. The secondary containment contains debris and rubble and does not appear to have been carefully maintained by the previous owner. The material at the northeast corner of the secondary containment contain what appears to be coal and some solid tar globules. Riverview intends to clean the weak ammonia liquor oil secondary containment area as part of a general housekeeping and site safety and security plan for the BCP Site (to be submitted under separate cover). Prior to being able to clean this area, stormwater contained within the secondary containment must be characterized and managed in accordance with existing permits that allow for discharge of treated stormwater from diked/bermed areas. Settling of the water in the secondary containment was the implemented treatment practice during the emergency response.

Accumulated water from precipitation must be periodically removed to eliminate a safety hazard associated with access to electrical equipment in the containment and allow access to remove debris and rubble. There is an estimated 45,000 gallons of water in the weak ammonia liquor secondary containment around PT-02 and PT-03 (average depth of 11 inches with water over approximately 55 percent of the area [12,000 square feet]) and 9,200 gallons of water in the secondary containment around PT04, PT-12 and PT-13 (maximum depth of 8 inches with water over 80 percent of the secondary containment [2,300 square feet]). While the water in the containment is from precipitation and not a process, the debris, rubble, and other materials in the secondary containment are in contact with the accumulated water. The material, if any, contained in the former Wash Oil Circulating Tank (PT-04), Wash Oil Decanter tank (PT-12) , and the "Muck" Tank (PT-13) may meet the definition of a K-143 listed hazardous waste under 6NYCRR Part 371 and 40 CFR §261.32. Further, Inventum observed conditions that may allow for the potential contact between precipitation and the contents of the tanks such as ineffectively sealed pipes from the muck tank and decanter.

The liquid materials within the secondary containments will be discharged to the Town of Tonawanda sewer system in accordance with Riverview's existing permit (Industrial Sewer Connection Permit No. 331) until the solids are removed and the concrete cleaned. Secondary containment water after

⁴ The tanks in the light oil area were labeled as "abandoned" in a set of 2010 drawings. The contents, if any, will be tested during and IRM or the RI.



³ Inventum submitted a Draft SWPPP to the NYSDEC on April 25, 2020.

sampling and decontamination will be managed in accordance with an approved BCP Site SWPPP. In order to verify that the water is suitable for discharge to the sewer, Inventum, under the supervision of the NYSDEC, collected samples from the accumulated water in the two secondary containment areas.

In addition to the surface water samples, representative samples of the solids in the secondary containments were collected. One sample was collected from each secondary containment. The sample locations were based on the results of photoionization detector (PID) measurements of sediment samples collected around the secondary containments.

Scope of Work

Surface Water Sampling

Four (4) samples of water were collected from within the secondary containment areas shown on Figure 2. Two (2) samples were collected from the secondary containment enclosing former process tanks PT-04, PT-12, and PT-13 and two (2) samples were collected from the secondary containment area enclosing former process tanks PT-02 and PT-03. The locations were selected based on examination of the accumulated liquids by both the NYSDEC and Inventum on the day of sampling.

Representative water samples were collected at three locations (SW-WAL01, SW-WAL02, and SW-LOS02) using new disposable polypropylene dipper cups affixed to a telescoping rod. One sample (SW-LOA01) was collected using a new disposable 3-foot long polyethylene bailer secured with nylon rope from a sump at the southeast corner of the secondary containment.

Solids Screening and Sampling

After the water samples were collected, representative solids (Marked with "RS") were collected from five (5) locations in the light oil area secondary containment and four (4) locations in the weak ammonia liquor secondary containment (Figure 2). Headspace screening of the solids was conducted with a PID equipped with a 10.6 eV lamp. A summary of the screening results is shown in Table A below:

Screening Location	Visual Observations	Headspace Screening (ppm)
Light Oil Secondary Containme	nt Area	
North East Corner	Black sludge, some organic matter	1.2
North East Sump	Black sludge, light oil odor, produced	204
	sheen and bright green LNAPL	
North West Corner	Black sludge, some plant matter	1.4
South West Corner	Some sludge, mostly plant matter	13.8
South East Sump	Some sludge, mostly plant matter	1.3
Weak Ammonia Liquor Second	ary Containment	
South West Corner	Mostly gravel, black sandy material	4.2
South Center	Mostly gravel	0.4
South East Corner	Black sandy material	4.5
Northeast Corner	Mostly gravel, black sandy material	1.5

Table A: Solid Soil Screening Summary



Solid samples for headspace screening were collected using shovels or stainless-steel spoons. The spoons and shovels were decontaminated prior to and after the sampling with an Alconox wash and a distilled water rinse. This decontamination water was discharged to the Town of Tonawanda sewer system in accordance with Riverview's existing permit (Industrial Sewer Connection Permit No. 331).

Representative solids sample from the light oil area (SS-LOA01) was collected using a pre-cleaned and disposable polypropylene dipper cup affixed to a telescoping rod. The representative Solids sample from the Weak Ammonia Liquor area (SS-WAL-01) was collected using a pre-cleaned stainless-steel spoon. The sample locations are shown on Figure 2.

Laboratory Analysis

Water samples for Volatile Organic Compound (VOC) analysis were collected prior to conducting field screening (pH and temperature) with an Oakton pH meter. Samples (water and solid) were delivered under chain-of-custody procedures to Paradigm Environmental Services, Inc of Rochester, New York (ELAP ID# 10958) for the following analyses. Laboratory reporting includes a NYSDEC Category A deliverable (Attachment B) and an EDD.

- Tier 1 Characterization
 - Toxicity Characteristic Leaching Procedure (TCLP) using EPA Method 1311 for:
 - Semi-Volatile Organic Compounds (SVOCs) using EPA Method 8270D
 - VOCs using EPA Method 8260C
 - Resource Conversation and Recovery Act (RCRA) Metals using EPA Method 6010C
 - Mercury using EPA Method 7470A
 - Pesticides using EPA Method 8081B
 - Herbicides using EPA Method 8151A
 - Polychlorinated Biphenyls (PCBs) using EPA Method 8082A
 - Flash Point using EPA Method 1010A
 - pH using EPA Method 9045D
 - Reactivity, Cyanide using EPA Method 7.3.4.2 reference
 - o Reactivity, Sulfide using EPA Method 7.3.4.3 reference
- Tier 2 Discharge Water Quality
 - o Target Compound List (TCL) SVOCs using EPA Method 8270D
 - TCL VOCs using EPA Method 8260C

Data

The laboratory analyses from Paradigm is attached as Attachment B and is summarized in Tables 1, 2 and 3.

The data indicate that the water sampled from the weak ammonia liquor tank secondary containment contains no VOCs in excess of the New York State Class GA Ambient Water Quality Standards or Guidance Values (Table 1). Benzene was detected in the sample collected at SW.WAL01 at an estimated concentration of 0.630 micrograms per liter (μ g/L).Fluoranthene (SW.WAL01 and SW.WAL02) and Pyrene (SW.WAL.01) were measured at estimated concentrations below the Class GA standard/guidance



Results from both SW.WAL.01 and SW.WAL.02 show that the water does not exhibit a RCRA characteristic hazardous waste. All TCLP results were non-detect as shown on Tables 1 and 2. No PCBs were detected in either of the samples.

The data indicates that the water sampled from the light oil secondary containment contains no VOCs in excess of the Class GA standards/guidance (Table 1). Ethylbenzene was detected in the sample collected at SW.LOA01 (3.14 μ g/L) as was m,p-Xylene at an estimated concentration of 3.14 μ g/L. Acetone was detected in the sample collected at SW.LOA02 at an estimated concentration of 8.06 μ g/L.

Several SVOCs were detected in both samples from the light oil secondary containment area (Table 1). Benzo(a)pyrene (11.5 μ g/L) and Indeno (1,2,3-cd) pyrene (15.4 μ g/L) were detected at concentrations above the Class GA standard/guidance from SW.LOA01. Indeno (1,2,3-cd) pyrene was detected at an estimated concentration of 5.55 μ g/L above the Class GA standard/guidance at SW.LOA02. Results from both SW.LOA.01 and SW. LOA.02 show that the water does not exhibit a RCRA characteristic hazardous waste. All TCLP results were non-detect as shown on Tables 1 and 2 with the exception of the sample from SW.LOA02 which contained 2,4-D (0.5 milligrams per liter [mg/L]) and an estimated concentration of Heptachlor (0.858 μ g/L). No PCBs were detected in either of the samples.

The data for the solid samples are summarized in Table 3. Ethylbenzene, m,p-xylene, o-xylene, and toluene were detected at concentrations below both the Part 375 Commercial and Industrial Use Soil Cleanup Objectives (SCOs). Benzene was detected at a concentration (146,000 micrograms per kilogram [µg/kg] above the Industrial Use SCO in the sample from the light oil area (SS.LOA01).

As anticipated, several SVOCs were detected in the solid samples from both the weak ammonia liquor and light oil area secondary containment. A similar suite of SVOCs were detected from each area, but the concentrations were consistently higher in the sample from the light oil area. Benzo(a)anthracene, benzo(b)pyrene, benzo(b)fluoranthene, dibenz(a,h)anthracene, and Indeno(1,2,3-cd)pyrene were detected at concentrations above either the Commercial or Industrial SCOs in the sample (SS.WAL01) from the weak ammonia liquor area. Benzo(a)anthracene, benzo(b)pyrene, benzo(b)fluoranthene, benzo(k)fluoranthene, chrysene, dibenz(a,h)anthracene, Indeno(1,2,3-cd)pyrene, and naphthalene were present in the sample (SS.LOA01) from the light oil area at detectable or estimated concentrations above the Commercial or Industrial SCOs.

Results from both SS.LOA01 and SS.WAL01 show that the solid material does not exhibit a RCRA characteristic hazardous waste. Benzene and Barium were detected in the TCLP analysis, but below the concentrations that are characteristic of a hazardous waste (Table 3).

Recommendations

Based on the data collected, the following recommendations are proposed:

- 1. The liquids in the weak ammonia liquor secondary containment are sufficiently treated by settling. The water in this area should be pumped to the sewer system leading to the Town of Tonawanda outfall.
- 2. The liquids in the light oil area contain compounds that are consistent with the former contents of the light oil decanter and tanks and will be managed as K-143 hazardous waste until treated with GAC and discharged to the POTW under Permit No. 331. This water will be pumped



though a carbon vessel at no greater than 10 gallons per minute prior to discharge to the sewer system leading to the Town of Tonawanda outfall.

- 3. After pumping the free water to the Town of Tonawanda outfall, the solids in the weak ammonia liquor secondary containment should be moved to the west end and allowed to dewater. Following dewatering, the liquids in the east end of the secondary containment should be maintained at a level to reduce contact with the solids.
- 4. The tanks in the light oil area (PT-04, PT-12, and PT-13) shall be inspected to determine if they contain liquids or sludges.
- 5. If the tanks in the light oil area are empty, the solids in the secondary containment, including the sumps at the northeast and southeast corners, should be removed, stabilized and disposed offsite. The secondary containment should be cleaned to allow future accumulations of water to be managed in accordance with the SWPPP.
- 6. If the tanks are full, an IRM to empty the contents will be developed and proposed.



Tables



Table - 1 LOA Water Data

Organic Compounds

Light Oil Area Secondary Containments

Riverview Innovatioon Technology Campus, Inc.

Tonawanda, New York

BCP Site No. 915353

Analytes (a,b,c)	CAS No.	New York State Class GA Ambient Water Quality Standards and Guidance Values or TCLP Regulatory Limits	Sample No. SW.WAL.01.032 42020	Sample No. SW.WAL.02.0324 2020	Sample No. SW.LOA.01.03242 020	Sample No. SW.LOA.02.03242 020
General Chemistry		•			1	
pH (S.U.)		-	7.67	7.69	7.61	7.26
TCL VOCs (µg/L)						
Acetone	67-64-1	50	10.0 U	10.0 U	10.0 U	8.06 J
Benzene	71-43-2	1	0.630 J	1.00 U	1.00 U	1.00 U
Ethylbenzene	100-41-4	5	2.00 U	2.00 U	3.14	2.00 U
m,p-Xylene	136777-61-2	5	2.00 U	2.00 U	3.14 J	2.00 U
<u>TCL SVOCs (BNAs) (µg/L)</u>						
Acenaphthylene	208-96-8	NE	10.0 U	10.0 U	20.5	5.82 J
Anthracene	120-12-7	50	10.0 U	10.0 U	13.4	10.0 U
Benzo (a) anthracene	56-55-3	0.002	10.0 U	10.0 U	22.3	5.97 J
Benzo (a) pyrene	50-32-8	ND	10.0 U	10.0 U	11.5	10.0 U
Benzo (b) fluoranthene	205-99-2	0.002	10.0 U	10.0 U	41.8	21.0
Benzo (g,h,i) perylene	191-24-2	NE	10.0 U	10.0 U	12.1	10.0 U
Benzo (k) fluoranthene	207-08-9	0.002	10.0 U	10.0 U	21.8	10.6
Carbazole	86-74-8	NE	10.0 U	10.0 U	7.22 J	10.0 U
Chrysene	218-01-9	0.002	10.0 U	10.0 U	37.2	28.8
Dibenzofuran	132-64-9	NE	10.0 U	10.0 U	9.08 J	10.0 U
Fluoranthene	206-44-0	50	9.69 J	5.89 J	48.2	47.3
Fluorene	86-73-7	50	10.0 U	10.0 U	19.9	10.0 U
Indeno (1,2,3-cd) pyrene	193-39-5	0.002	10.0 U	10.0 U	15.4	5.55 J
Phenanthrene	85-01-8	50	10.0 U	10.0 U	34.8	20.6
Pyrene	129-00-0	50	5.46 J	10.0 U	44.2	26.8
TCLP Pesticides (µg/L)						
Heptachlor	76-44-8	8	1.00 U	1.00 U	1.00 U	0.858 J
пертасню	/0-44-0	8	1.00 0	1.00 0	1.00 0	0.000 J
TCLP Herbicides (mg/L)		I	I		I	
2,4-D	94-75-7	10	0.50 U	0.50 U	0.50 U	0.5
2 d V	7-73-7	10	0.00 0	0.000	0.00 0	0.5
Waste Characterization General	Chemistry	1	L	L	I	
Flash Point (Celsius)		-	>70	>70	>70	>70
Reactivity, Cyanide (mg/L)	57-12-5	-	100 U	100 U	100 U	100 U
Reactivity, Sulfide (mg/L)	18496-25-8	-	100 U	100 U	100 U	100 U
<u>, , , , , , , , , , , , , , , , , , , </u>						
					•	· · · · · · · · · · · · · · · · · · ·

a/ Only analytes with at least one detection (or estimated detection) or shown. Detections shown in bold. Yellow highlighted cells exceed standard or guidance value shown.

b/ Results with "J" qualifer indicate estimated concentration above the method detection limit, but below the reporting limit.

"U" = analyte not detected above reporting limit shown.

c/All samples were non-detect for TCLP SVOCs, TCLP VOCs, and Polychlorinated Biphenyls (PCBs)

TCL = Target Compound List; TCLP = Toxicity Characteristic Leaching Procedure

ug/L = micrograms per liter; mg/L = milligrams per liter

Table - 2 Water Sampling Data Metal Compounds Light Oil Area Secondary Containments Riverview Innovation Technology Campus, Inc. Tonawanda, New York BCP Site No. 915353

Analytes (a,b)	CAS Number	TCLP Regulatory Limits	Sample No. SW.WAL.01.0324 2020	Sample No. SW.WAL.02.0324 2020	Sample No. SW.LOA.01.0324 2020	Sample No. SW.LOA.02.0324 2020
TCLP Metals (mg/L)						
Arsenic	7440-38-2	5	0.500 U	0.500 U	0.500 U	0.500 U
Barium	7440-39-3	100	0.500 U	0.500 U	0.500 U	0.500 U
Cadmium	7440-43-9	1	0.0250 U	0.0250 U	0.0250 U	0.0250 U
Chromium	7440-47-3	5	0.500 U	0.500 U	0.500 U	0.500 U
Lead	7439-92-1	5	0.500 U	0.500 U	0.500 U	0.500 U
Mercury	7439-97-6	0.2	0.00200 U	0.00200 U	0.00200 U	0.00200 U
Selenium	7782-49-2	1	0.200 U	0.200 U	0.200 U	0.200 U
Silver	7440-22-4	5	0.500 U	0.500 U	0.500 U	0.500 U

a/All metals analysis shown. No results were detected above reporting limits shown.

b/ "U" = analyte not detected above reporting limit shown.

TCLP = Toxicity Characteristic Leaching Procedure mg/L = milligrams per liter



Table 3 Sediment/Solids Sampling Light Oil Area Secondary Containments Riverview Innovation Technology Campus, Inc. Tonawanda, New York BCP Site No. 915353



Analytes	CAS No.	NYSDEC Part 375 Commercial SCOs	NYSDEC Part 375 Industrial SCOs	Sample No. SS.WAL.01.03242 020	Sample No. SS.LOA.01.03242 020
General Chemistry					
pH (S.U)				8.01	7.15
<u>TCL VOCs (µg/kg)</u>			•		
Benzene	71-43-2	44,000	89,000	2110	146000
Ethylbenzene	100-41-4	390,000	780,000	2820	82900
m,p-Xylene	136777-61-2	500,000	1,000,000	7630	69600
o-Xylene	95-47-6	500,000	1,000,000	2650	18800
Toluene	108-88-3	500,000	1,000,000	1520	75200
<u>TCL SVOCs (BNAs) (µg/kg)</u>					
2-Methylnapthalene	91-57-6	-	-	3840 U	79600
Acenaphthene	83-32-9	500,000	1,000,000	3840 U	39700 J
Acenaphthylene	208-96-8	500,000	1,000,000	13300	59600
Anthracene	120-12-7	500,000	1,000,000	6000	56300
Benzo (a) anthracene	56-55-3	5,600	11,000	23200	93300
Benzo (a) pyrene	50-32-8	1,000	1,100	38700	42400 J
Benzo (b) fluoranthene	205-99-2	5,600	11,000	54900	90000
Benzo (g,h,i) perylene	191-24-2	500,000	1,000,000	33600	32800 J
Benzo (k) fluoranthene	207-08-9	56,000	110,000	25900	64500
Carbazole	86-74-8	NE	NE	5340	48400 U
Chrysene	218-01-9	56,000	110,000	30800	136000
Dibenz (a,h) anthracene	53-70-3	560	1,100	8920	48400 U
Dibenzofuran	132-64-9	NE	NE	3840 U	51000
Fluoranthene	206-44-0	500,000	1,000,000	36600	233000
Fluorene	86-73-7	500,000	1,000,000	2820 J	90600
Indeno (1,2,3-cd) pyrene	193-39-5	5,600	11,000	34600	48400 U
Naphthalene	91-20-3	500,000	1,000,000	14100	631000
Phenanthrene	85-01-8	500,000	1,000,000	14000	225000
Pyrene	129-00-0	500,000	1,000,000	34500	177000



Analytes	CAS No.	NYSDEC Part 375 Commercial SCOs	NYSDEC Part 375 Industrial SCOs	Sample No. SS.WAL.01.03242 020	Sample No. SS.LOA.01.03242 020
Waste Characterization General Chemistry					
Flash Point, Celsius	Flashpt	-	-	>70	>70
Reactivity, Cyanide (mg/Kg)	57-12-5	-	-	100 U	100 U
Reactivity, Sulfide (mg/Kg)	18496-25-8	-	-	100 U	880
Paint Filter Test (Pass/Fail)	PF	-	-	Pass	Fail
<u>TCLP VOCs (ug/L) (c)</u>					
Benzene	71-43-2	50	00	20.0 U	380
TCLP Metals (mg/L) (c)					
Barium	7440-39-3	1(00	0.681	0.456 J

a/ Only analytes with at least one detection (or estimated detection) or shown. Detections shown in bold. Highlighted cells exceed the Commercial SCO (yellow), Industrial SCO (red) and include non-detect samples with elevated reporting limits above the standard.

b/ Results with "J" qualifer indicate estimated concentration above the method detection limit, but below the reporting limit."U" = analyte not detected above reporting limit shown. "L" = laboratory control sample recovery outside accepted QC limits.

c/All samples were non-detect for TCLP SVOCs, TCLP Pesticides, TCLP Herbicides, and Polychlorinated Biphenyls (PCBs)

TCL = Target Compound List; TCLP = Toxicity Characteristic Leaching Procedure

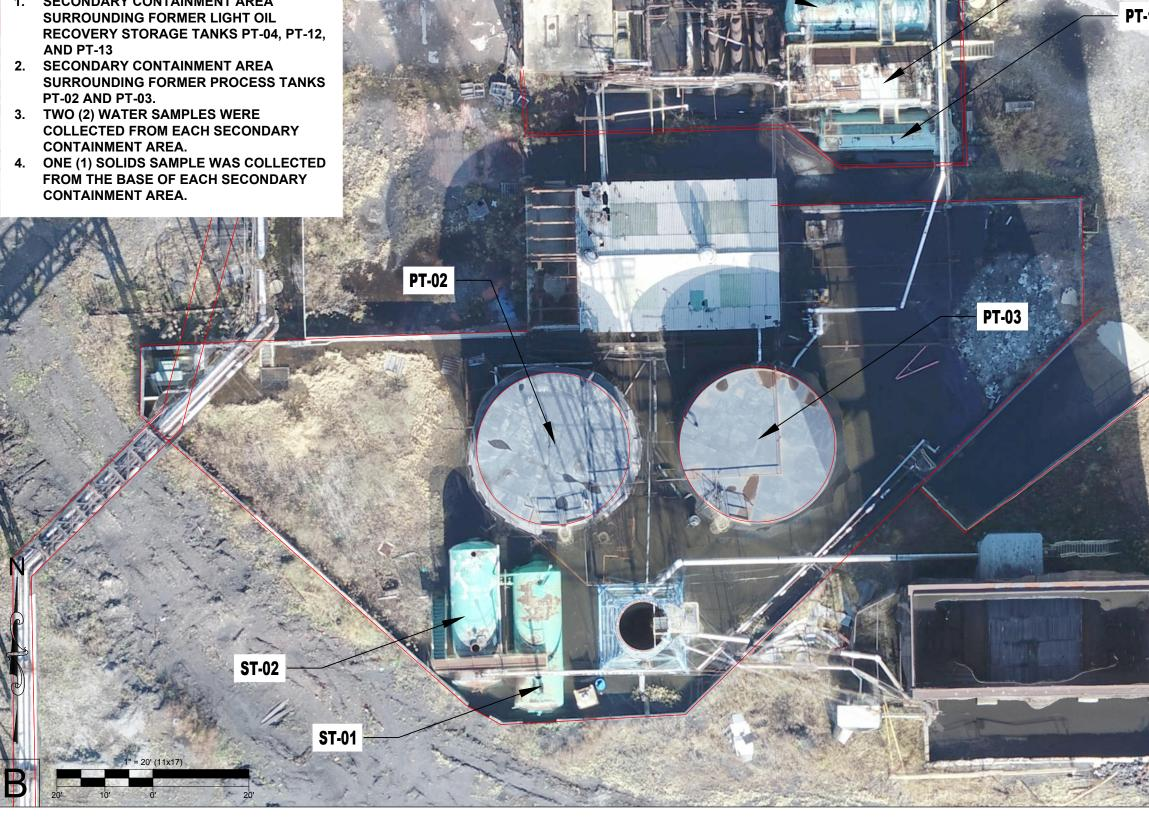
ug/L = micrograms per liter; mg/L = milligrams per liter

Figures



NOTES:

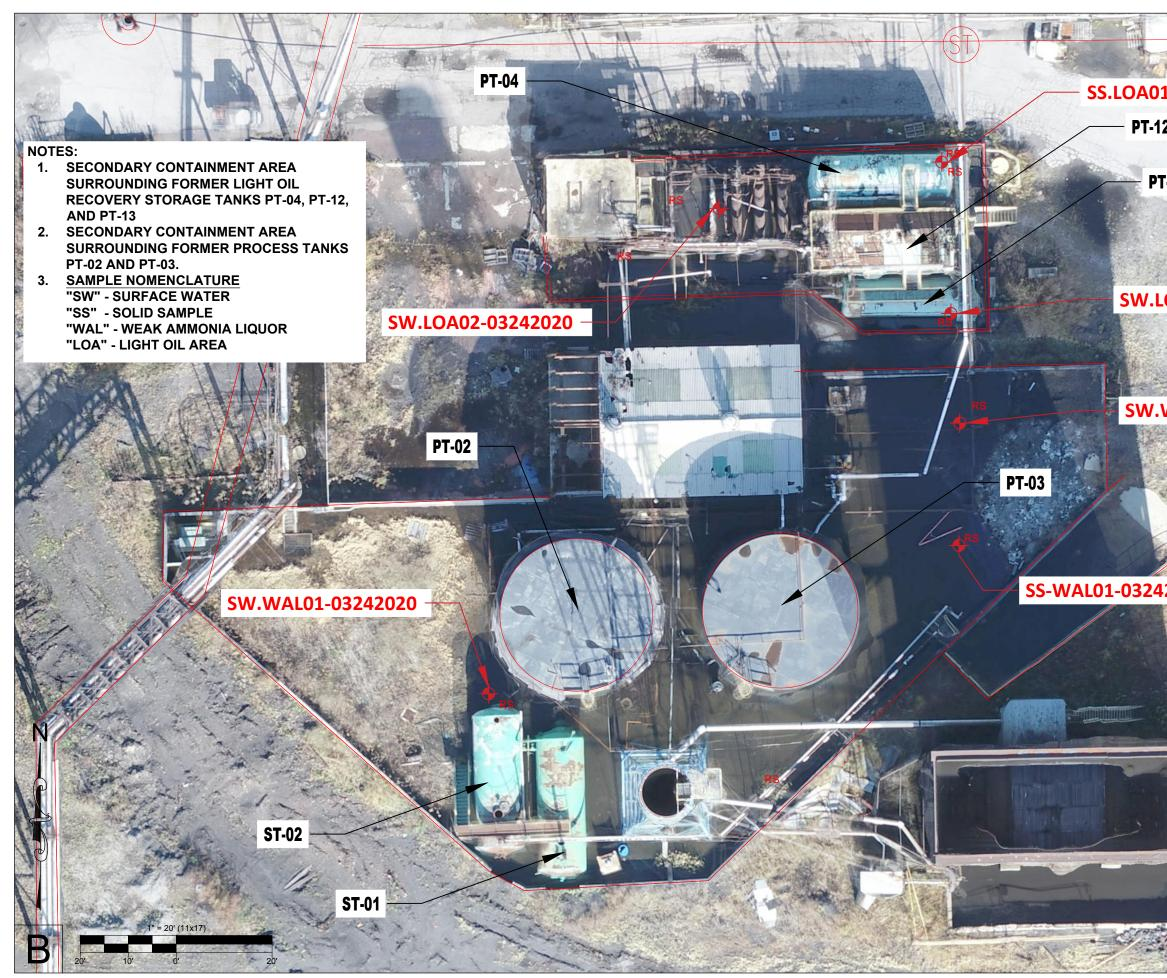
1. SECONDARY CONTAINMENT AREA SURROUNDING FORMER LIGHT OIL AND PT-13



AN INT PT-04

PT-12 PT-13	DRAWING BY CHECKED CHECKED APPROVED APPROVED APPROVED APPROVED BURDINEERING MORETATI-THE ROWMON PRIVISE CRANUML RECENTOR RECONTRACT: NARE DIRETER IN RELIT ON RECENSA RECENSA'E CARA SECURITION OF RELITION OF RELITION OF RELITION OF RECENSA'E FORMALL RECONTRACTORS AND SUBJECT OF RELITION OF RELITION OF RELITION OF RECENSA'E FORMALL RECONTRACTORS AND SUBJECT OF RELITIONS OF RELITION OF RELITI
	RIVERVIEW INNOVATION & TECHNOLOGY CAMPUS, INC. 3875 RIVER ROAD TOMMMANDA, NEW YORK 14150
	FIGURE 1 LIGHT OIL PROCESS TANKS SECONDARY CONTAINMENT AREA WASTE CHARACTERIZATION
	INVENTUM ENGINEERING 481 CARLISLE DRIVE SUITE 202 HERNDON, VIRGINIA 20170 (703) 722-6049 www.InventumEng.com
	FIGURE 1 DRAWING NUMBER

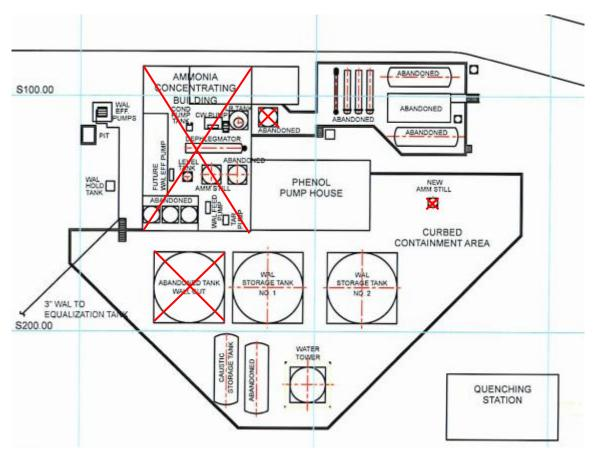
13

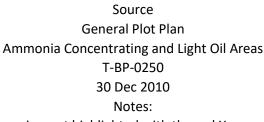


1.03242020 2	DRAWING BY CHECKED APPROVED AP
r-13 OA01-03242020	
	RIVERVIEW INNOVATION & TECHNOLOGY CAMPUS, INC. 3875 RIVER ROAD TONAWANDA, NEW YORK 14150
WAL02-03242020	FIGURE 2 LIGHT OIL PROCESS TANKS SECONDARY CONTAINMENT AREA WASTE CHARACTERIZATION SAMPLE LOCATIONS
	INVENTUM ENGINEERING 481 CARLISLE DRIVE SUITE 202 HERNDON, VIRGINIA 20170 (703) 722-6049 www.InventumEng.com
	FIGURE 2
	DRAWING NUMBER

Attachment A



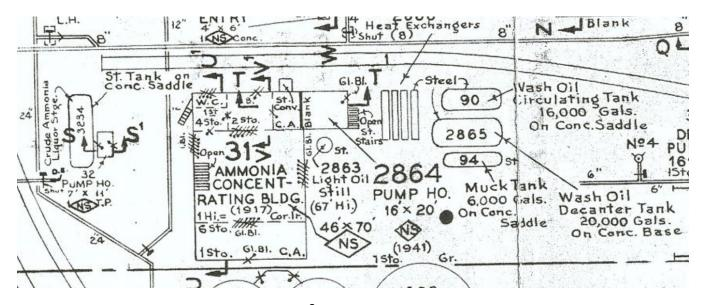




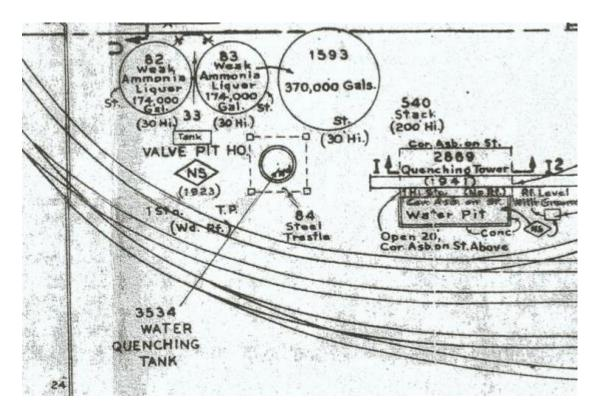
(1) The Buildings and equipment highlighted with the red Xs were previously removed.

(2) The Ammonia Concentrating Building was previously demolished. With the removal of the Building the west end of the Light Oil Containment Area has been replaced with a berm of debris.





Source T-R-70-F n.d. (circa 1982)



Source T-R-72-F n.d.(circa 1982)



Attachment B





Client:	<u>Inventum Engineering, P.C</u>	•		
Project Reference:	Riverview			
Sample Identifier:	SW.WAL.01.03242020			
Lab Sample ID:	201337-01		Date Sampled:	3/24/2020
Matrix:	Water		Date Received:	3/26/2020
<u>Flash Point</u>				
Analyte	Result	<u>Units</u>	Qualifier	Date Analyzed

Flash Point, Celsius

>70.0 C

3/30/2020

Method Reference(s): EPA 1010A

ELAP does not offer this test for approval as part of their laboratory certification program.



Client:	<u>Inventum En</u>	gineering,	<u>. P.C.</u>				
Project Reference:	Riverview						
Sample Identifier:	SW.WAL.01.	03242020					
Lab Sample ID:	201337-01			Date	e Sampled:	3/24/2020	
Matrix:	Water			Date	e Received:	3/26/2020	
<u>PCBs</u>							
<u>Analyte</u>		<u>Result</u>	<u>Units</u>		Qualifier	Date Analy	vzed
PCB-1016		< 1.02	ug/L			3/30/2020	11:34
PCB-1221		< 1.02	ug/L			3/30/2020	11:34
PCB-1232		< 1.02	ug/L			3/30/2020	11:34
PCB-1242		< 1.02	ug/L			3/30/2020	11:34
PCB-1248		< 1.02	ug/L			3/30/2020	11:34
PCB-1254		< 1.02	ug/L			3/30/2020	11:34
PCB-1260		< 1.02	ug/L			3/30/2020	11:34
PCB-1262		< 1.02	ug/L			3/30/2020	11:34
PCB-1268		< 1.02	ug/L			3/30/2020	11:34
<u>Surrogate</u>		Perce	ent Recovery	Limits	<u>Outliers</u>	Date Analy	zed
Tetrachloro-m-xylene			70.0	29.6 - 91.8		3/30/2020	11:34
Method Reference	ce(s): EPA 808 EPA 353						
Preparation Date							



Client:	<u>Inventum Engineering, P.C.</u>		
Project Reference:	Riverview		
Sample Identifier:	SW.WAL.01.03242020		
Lab Sample ID:	201337-01	Date Sampled:	3/24/2020
Matrix:	Water	Date Received:	3/26/2020

Semi-Volatile Organics (Acid/Base Neutrals)

Analyte	<u>Result</u>	<u>Units</u>	Qualifier	Date Analyzed
1,1-Biphenyl	< 10.0	ug/L		3/30/2020 16:49
1,2,4,5-Tetrachlorobenzene	< 10.0	ug/L		3/30/2020 16:49
1,2,4-Trichlorobenzene	< 10.0	ug/L		3/30/2020 16:49
1,2-Dichlorobenzene	< 10.0	ug/L		3/30/2020 16:49
1,3-Dichlorobenzene	< 10.0	ug/L		3/30/2020 16:49
1,4-Dichlorobenzene	< 10.0	ug/L		3/30/2020 16:49
2,2-Oxybis (1-chloropropane)	< 10.0	ug/L		3/30/2020 16:49
2,3,4,6-Tetrachlorophenol	< 10.0	ug/L	DL	3/30/2020 16:49
2,4,5-Trichlorophenol	< 20.0	ug/L		3/30/2020 16:49
2,4,6-Trichlorophenol	< 10.0	ug/L	DL	3/30/2020 16:49
2,4-Dichlorophenol	< 10.0	ug/L		3/30/2020 16:49
2,4-Dimethylphenol	< 20.0	ug/L		3/30/2020 16:49
2,4-Dinitrophenol	< 20.0	ug/L		3/30/2020 16:49
2,4-Dinitrotoluene	< 10.0	ug/L		3/30/2020 16:49
2,6-Dinitrotoluene	< 10.0	ug/L		3/30/2020 16:49
2-Chloronaphthalene	< 10.0	ug/L		3/30/2020 16:49
2-Chlorophenol	< 10.0	ug/L		3/30/2020 16:49
2-Methylnapthalene	< 10.0	ug/L		3/30/2020 16:49
2-Methylphenol	< 10.0	ug/L		3/30/2020 16:49
2-Nitroaniline	< 20.0	ug/L		3/30/2020 16:49
2-Nitrophenol	< 10.0	ug/L		3/30/2020 16:49
3&4-Methylphenol	< 10.0	ug/L		3/30/2020 16:49
3,3'-Dichlorobenzidine	< 10.0	ug/L		3/30/2020 16:49



Clie	ent:	<u>Inventum Engineering, P.C.</u>					
Pro	oject Reference:	Riverview					
Sa	ample Identifier:	SW.WAL.01.	03242020				
L	ab Sample ID:	201337-01			Date Sampled:	3/24/2020	
Μ	latrix:	Water			Date Received:	3/26/2020	
	3-Nitroaniline		< 20.0	ug/L		3/30/2020	16:49
	4,6-Dinitro-2-methylp	henol	< 20.0	ug/L		3/30/2020	16:49
	4-Bromophenyl pheny	l ether	< 10.0	ug/L		3/30/2020	16:49
	4-Chloro-3-methylphe	nol	< 10.0	ug/L		3/30/2020	16:49
	4-Chloroaniline		< 10.0	ug/L		3/30/2020	16:49
	4-Chlorophenyl pheny	l ether	< 10.0	ug/L		3/30/2020	16:49
	4-Nitroaniline		< 20.0	ug/L		3/30/2020	16:49
	4-Nitrophenol		< 20.0	ug/L		3/30/2020	16:49
	Acenaphthene		< 10.0	ug/L		3/30/2020	16:49
	Acenaphthylene		< 10.0	ug/L		3/30/2020	16:49
	Acetophenone		< 10.0	ug/L		3/30/2020	16:49
	Anthracene		< 10.0	ug/L		3/30/2020	16:49
	Atrazine		< 10.0	ug/L		3/30/2020	16:49
	Benzaldehyde		< 10.0	ug/L		3/30/2020	16:49
	Benzo (a) anthracene		< 10.0	ug/L		3/30/2020	16:49
	Benzo (a) pyrene		< 10.0	ug/L		3/30/2020	16:49
	Benzo (b) fluoranthen	e	< 10.0	ug/L		3/30/2020	16:49
	Benzo (g,h,i) perylene		< 10.0	ug/L		3/30/2020	16:49
	Benzo (k) fluoranthen	e	< 10.0	ug/L		3/30/2020	16:49
	Bis (2-chloroethoxy) n	nethane	< 10.0	ug/L		3/30/2020	16:49
	Bis (2-chloroethyl) eth	er	< 10.0	ug/L		3/30/2020	16:49
	Bis (2-ethylhexyl) phtl	nalate	< 10.0	ug/L		3/30/2020	16:49
	Butylbenzylphthalate		< 10.0	ug/L		3/30/2020	16:49
	Caprolactam		< 10.0	ug/L		3/30/2020	16:49
	Carbazole		< 10.0	ug/L		3/30/2020	16:49



Client:	<u>Inventum En</u>	igineering, P.	<u>.C.</u>			
Project Reference:	Riverview					
Sample Identifier:	SW.WAL.01.	03242020		Data Samuladi	2/24/2020	
Lab Sample ID: Matrix:	201337-01 Water			Date Sampled: Date Received:	3/24/2020 3/26/2020	
Chrysene	Water	< 10.0	ug/L	Date Received.	3/30/2020	16.40
Dibenz (a,h) anthracei		< 10.0			3/30/2020	
Dibenzofuran	ne	< 10.0 < 10.0	ug/L		3/30/2020	
			ug/L			
Diethyl phthalate		< 10.0	ug/L		3/30/2020	
Dimethyl phthalate		< 20.0	ug/L		3/30/2020	
Di-n-butyl phthalate		< 10.0	ug/L		3/30/2020	
Di-n-octylphthalate		< 10.0	ug/L		3/30/2020	
Fluoranthene		9.69	ug/L	J	3/30/2020	
Fluorene		< 10.0	ug/L		3/30/2020	16:49
Hexachlorobenzene		< 10.0	ug/L		3/30/2020	16:49
Hexachlorobutadiene		< 10.0	ug/L		3/30/2020	16:49
Hexachlorocyclopenta	diene	< 10.0	ug/L		3/30/2020	16:49
Hexachloroethane		< 10.0	ug/L		3/30/2020	16:49
Indeno (1,2,3-cd) pyre	ene	< 10.0	ug/L		3/30/2020	16:49
Isophorone		< 10.0	ug/L		3/30/2020	16:49
Naphthalene		< 10.0	ug/L		3/30/2020	16:49
Nitrobenzene		< 10.0	ug/L		3/30/2020	16:49
N-Nitroso-di-n-propyl	amine	< 10.0	ug/L		3/30/2020	16:49
N-Nitrosodiphenylam	ine	< 10.0	ug/L		3/30/2020	16:49
Pentachlorophenol		< 20.0	ug/L		3/30/2020	16:49
Phenanthrene		< 10.0	ug/L		3/30/2020	16:49
Phenol		< 10.0	ug/L		3/30/2020	
Pyrene		5.46	ug/L	J	3/30/2020	
5			0,	,	, , ,	-



Client:	<u>Inventum Engi</u>	<u>neering, P.C.</u>				
Project Reference:	Riverview					
Sample Identifier:	SW.WAL.01.03	3242020				
Lab Sample ID:	201337-01		Dat	e Sampled:	3/24/2020	
Matrix:	Water		Dat	e Received:	3/26/2020	
<u>Surrogate</u>		Percent Recovery	<u>Limits</u>	Outliers	Date Analy	vzed
2,4,6-Tribromophenol		87.2	61.4 - 115		3/30/2020	16:49
2-Fluorobiphenyl		69.4	38.4 - 101		3/30/2020	16:49
2-Fluorophenol		41.8	12.7 - 105		3/30/2020	16:49
Nitrobenzene-d5		79.8	57.3 - 100		3/30/2020	16:49
Phenol-d5		30.8	10 - 107		3/30/2020	16:49
Terphenyl-d14		88.7	58.1 - 117		3/30/2020	16:49
Method Referen	cce(s): EPA 8270D EPA 3510C					
Preparation Dat Data File:	te: 3/30/2020 B45439.D)				



Client:	<u>Inventum Engineering, P.C.</u>					
Project Reference:	Riverview					
Sample Identifier:	SW.WAL.01.	03242020				
Lab Sample ID:	201337-01			Date Sampled:	3/24/2020	
Matrix:	Water			Date Received:	3/26/2020	
Volatile Organics						
<u>Analyte</u>		<u>Result</u>	<u>Units</u>	Qualifier	Date Analy	vzed
1,1,1-Trichloroethane		< 2.00	ug/L		4/3/2020	19:06
1,1,2,2-Tetrachloroeth	ane	< 2.00	ug/L		4/3/2020	19:06
1,1,2-Trichloroethane		< 2.00	ug/L		4/3/2020	19:06
1,1-Dichloroethane		< 2.00	ug/L		4/3/2020	19:06
1,1-Dichloroethene		< 2.00	ug/L		4/3/2020	19:06
1,2,3-Trichlorobenzen	e	< 5.00	ug/L		4/3/2020	19:06
1,2,4-Trichlorobenzen	e	< 5.00	ug/L		4/3/2020	19:06
1,2-Dibromo-3-Chloro	propane	< 10.0	ug/L		4/3/2020	19:06
1,2-Dibromoethane		< 2.00	ug/L		4/3/2020	19:06
1,2-Dichlorobenzene		< 2.00	ug/L		4/3/2020	19:06
1,2-Dichloroethane		< 2.00	ug/L		4/3/2020	19:06
1,2-Dichloropropane		< 2.00	ug/L		4/3/2020	19:06
1,3-Dichlorobenzene		< 2.00	ug/L		4/3/2020	19:06
1,4-Dichlorobenzene		< 2.00	ug/L		4/3/2020	19:06
1,4-Dioxane		< 20.0	ug/L		4/3/2020	19:06
2-Butanone		< 10.0	ug/L		4/3/2020	19:06
2-Hexanone		< 5.00	ug/L		4/3/2020	19:06
4-Methyl-2-pentanone		< 5.00	ug/L		4/3/2020	19:06
Acetone		< 10.0	ug/L		4/3/2020	19:06
Benzene		0.630	ug/L	J	4/3/2020	19:06
Bromochloromethane		< 5.00	ug/L		4/3/2020	19:06
Bromodichloromethar	ıe	< 2.00	ug/L		4/3/2020	19:06
Bromoform		< 5.00	ug/L		4/3/2020	19:06



Client:	<u>Inventum En</u>	<u>gineering, P.</u>	<u>C.</u>			
Project Reference:	Riverview					
Sample Identifier:	SW.WAL.01.	03242020				
Lab Sample ID:	201337-01			Date Sampled:	3/24/2020	
Matrix:	Water			Date Received:	3/26/2020	
Bromomethane		< 2.00	ug/L		4/3/2020	19:06
Carbon disulfide		< 2.00	ug/L		4/3/2020	19:06
Carbon Tetrachloride		< 2.00	ug/L		4/3/2020	19:06
Chlorobenzene		< 2.00	ug/L		4/3/2020	19:06
Chloroethane		< 2.00	ug/L		4/3/2020	19:06
Chloroform		< 2.00	ug/L		4/3/2020	19:06
Chloromethane		< 2.00	ug/L		4/3/2020	19:06
cis-1,2-Dichloroethene	1	< 2.00	ug/L		4/3/2020	19:06
cis-1,3-Dichloroproper	ie	< 2.00	ug/L		4/3/2020	19:06
Cyclohexane		< 10.0	ug/L		4/3/2020	19:06
Dibromochloromethan	ie	< 2.00	ug/L		4/3/2020	19:06
Dichlorodifluorometha	ine	< 2.00	ug/L		4/3/2020	19:06
Ethylbenzene		< 2.00	ug/L		4/3/2020	19:06
Freon 113		< 2.00	ug/L		4/3/2020	19:06
Isopropylbenzene		< 2.00	ug/L		4/3/2020	19:06
m,p-Xylene		< 2.00	ug/L		4/3/2020	19:06
Methyl acetate		< 2.00	ug/L		4/3/2020	19:06
Methyl tert-butyl Ethe	r	< 2.00	ug/L		4/3/2020	19:06
Methylcyclohexane		< 2.00	ug/L		4/3/2020	19:06
Methylene chloride		< 5.00	ug/L		4/3/2020	19:06
o-Xylene		< 2.00	ug/L		4/3/2020	19:06
Styrene		< 5.00	ug/L		4/3/2020	19:06
Tetrachloroethene		< 2.00	ug/L		4/3/2020	19:06
Toluene		< 2.00	ug/L		4/3/2020	19:06
trans-1,2-Dichloroethe	ene	< 2.00	ug/L		4/3/2020	19:06



Client:	<u>Inventu</u>	Inventum Engineering, P.C.						
Project Reference:	Rivervie	W						
Sample Identifier:	SW.WA	L.01.032420	20					
Lab Sample ID:	201337	7-01		Dat	e Sampled:	3/24/2020		
Matrix:	Water			Dat	e Received:	3/26/2020		
trans-1,3-Dichloropro	pene	< 2.00	ug/L			4/3/2020	19:06	
Trichloroethene		< 2.00	ug/L			4/3/2020	19:06	
Trichlorofluorometha	ne	< 2.00	ug/L			4/3/2020	19:06	
Vinyl chloride		< 2.00	ug/L			4/3/2020	19:06	
<u>Surrogate</u>		P	ercent Recovery	<u>Limits</u>	<u>Outliers</u>	Date Analy	zed	
1,2-Dichloroethane-d4	ł		115	80.8 - 132		4/3/2020	19:06	
4-Bromofluorobenzen	e		99.2	56.6 - 130		4/3/2020	19:06	
Pentafluorobenzene			102	87.4 - 113		4/3/2020	19:06	
Toluene-D8			97.3	82.2 - 115		4/3/2020	19:06	
Method Referen		EPA 8260C						
Data File:		EPA 5030C x69426.D						



Client:	<u>Inventum Engineering, P.(</u>			
Project Reference:	Riverview			
Sample Identifier:	SW.WAL.01.03242020			
Lab Sample ID:	201337-01		Date Sampled:	3/24/2020
Matrix:	Water		Date Received:	3/26/2020
<u>pH</u>				
<u>Analyte</u>	Result	<u>Units</u>	Qualifier	Date Analyzed
рН	7.67 @ 15.0 C	S.U.		3/26/2020 11:32
Mathad Dafavo				

Method Reference(s):SM22 4500 H+ BELAP does not offer this test for approval as part of their laboratory certification program.



Client:	<u>Inventum Engineering, P.C.</u>		
Project Reference:	Riverview		
Sample Identifier:	SW.WAL.01.03242020		
Lab Sample ID:	201337-01A	Date Sampled:	3/24/2020
Matrix:	TCLP Extract	Date Received:	3/26/2020

TCLP Semi-Volatile Organics

<u>Analyte</u>	Result	<u>Units</u>	Regulatory Limit	Qualifier	Date Analy	yzed
1,4-Dichlorobenzene	< 40.0	ug/L	7500		3/29/2020	16:31
2,4,5-Trichlorophenol	< 40.0	ug/L	400000		3/29/2020	16:31
2,4,6-Trichlorophenol	< 40.0	ug/L	2000		3/29/2020	16:31
2,4-Dinitrotoluene	< 40.0	ug/L	130		3/29/2020	16:31
Cresols (as m,p,o-Cresol)	< 80.0	ug/L	200000		3/29/2020	16:31
Hexachlorobenzene	< 40.0	ug/L	130		3/29/2020	16:31
Hexachlorobutadiene	< 40.0	ug/L	500		3/29/2020	16:31
Hexachloroethane	< 40.0	ug/L	3000		3/29/2020	16:31
Nitrobenzene	< 40.0	ug/L	2000		3/29/2020	16:31
Pentachlorophenol	< 80.0	ug/L	100000		3/29/2020	16:31
Pyridine	< 40.0	ug/L	5000		3/29/2020	16:31
<u>Surrogate</u>	Perce	ent Recovery	<u>Limits</u>	<u>Outliers</u>	Date Analy	zed
2,4,6-Tribromophenol		85.4	61.4 - 115		3/29/2020	16:31
2-Fluorobiphenyl		77.3	38.4 - 101		3/29/2020	16:31
2-Fluorophenol		69.0	12.7 - 105		3/29/2020	16:31
Nitrobenzene-d5		86.8	57.3 - 100		3/29/2020	16:31
Phenol-d5		65.8	10 - 107		3/29/2020	16:31
Terphenyl-d14		86.3	58.1 - 117		3/29/2020	16:31
Method Reference(s):	EPA 8270D EPA 1311 / 3510C					
Preparation Date: Data File:	3/28/2020 B45422.D					



Client:	<u>Inventum Engineering,</u>	Inventum Engineering, P.C.						
Project Reference:	Riverview							
Sample Identifier:	SW.WAL.01.03242020							
Lab Sample ID:	201337-01A		Date Sampled:	3/24/2020				
Matrix:	TCLP Extract		Date Received:	3/26/2020				
TCLP Mercury								
<u>Analyte</u>	<u>Result</u>	<u>Units</u>	Regulatory Limit Qualifier	Date Analyzed				
Mercury	< 0.00200	mg/L	0.2	4/1/2020 09:52				

Method Reference(s):	EPA 7470A
	EPA 1311
Preparation Date:	3/31/2020
Data File:	Hg200401A



Client:	Inventum Engineer	ring, P.C.				
Project Reference:	Riverview					
Sample Identifier:	SW.WAL.01.03242	020				
Lab Sample ID:	201337-01A		Date S	Sampled:	3/24/2020	
Matrix:	TCLP Extract		Date I	Received:	3/26/2020	
TCLP Pesticides						
<u>Analyte</u>	Res	ult <u>Units</u>	Regulatory Limit	Qualifier	Date Analy	<u>yzed</u>
Chlordane	< 2.00	ug/L	30		3/30/2020	13:14
Endrin	< 1.00	ug/L	20		3/30/2020	13:14
gamma-BHC (Lindane) < 1.00	ug/L	400		3/30/2020	13:14
Heptachlor	< 1.00	ug/L	8		3/30/2020	13:14
Heptachlor Epoxide	< 2.00	ug/L	8		3/30/2020	13:14
Methoxychlor	< 1.00	ug/L	10000		3/30/2020	13:14
Toxaphene	< 20.0	ug/L	500		3/30/2020	13:14
<u>Surrogate</u>]	Percent Recovery	<u>Limits</u>	<u>Outliers</u>	Date Analy	zed
Decachlorobiphenyl (1	1)	116	14.8 - 154		3/30/2020	13:14
Tetrachloro-m-xylene	(1)	88.1	32.7 - 101		3/30/2020	13:14
Method Referen	ce(s): EPA 8081B					

This report is part of a multipage document and should only be evaluated in its entirety. The Chain of Custody provides additional sample information, including compliance with the sample condition requirements upon receipt.

 EPA 1311 / 3510C

 Preparation Date:
 3/28/2020



Client:	<u>Inventum Engineering, I</u>	<u>P.C.</u>				
Project Reference:	Riverview					
Sample Identifier:	SW.WAL.01.03242020					
Lab Sample ID:	201337-01A		Date Sampled:	3/24/2020		
Matrix:	TCLP Extract		Date Received:	3/26/2020		
TCLP RCRA Metals (ICP)						
Analyte	Result	<u>Units</u>	Regulatory Limit Qualifier	Date Analyzed		

Analyte	<u>Result</u>	<u>Units</u>	Regulatory Limit Qualifier	<u>Date Analyzed</u>
Arsenic	< 0.500	mg/L	5	3/30/2020 18:35
Barium	< 0.500	mg/L	100	3/30/2020 18:35
Cadmium	< 0.0250	mg/L	1	3/30/2020 18:35
Chromium	< 0.500	mg/L	5	3/30/2020 18:35
Lead	< 0.500	mg/L	5	3/30/2020 18:35
Selenium	< 0.200	mg/L	1	3/30/2020 18:35
Silver	< 0.500	mg/L	5	3/30/2020 18:35
Mothed Deference(a),	04 60100			

Method Reference(s):	EPA 6010C
	EPA 1311 / 3005A
Preparation Date:	3/30/2020
Data File:	200330B



Client:	Inventum Engineering, P.C.						
Project Reference:	Riverview						
Sample Identifier:	SW.WAL.01.0	324202	0				
Lab Sample ID:	201337-01A			Date S	Sampled:	3/24/2020	
Matrix:	TCLP Extract			Date	Received:	3/26/2020	
TCLP Volatile Org	anics						
<u>Analyte</u>		<u>Result</u>	<u>Units</u>	Regulatory Limit	Qualifier	Date Analy	yzed
1,1-Dichloroethene		< 20.0	ug/L	700		4/3/2020	16:29
1,2-Dichloroethane		< 20.0	ug/L	500		4/3/2020	16:29
2-Butanone		< 100	ug/L	200000		4/3/2020	16:29
Benzene		< 20.0	ug/L	500		4/3/2020	16:29
Carbon Tetrachloride		< 20.0	ug/L	500		4/3/2020	16:29
Chlorobenzene		< 20.0	ug/L	100000		4/3/2020	16:29
Chloroform		< 20.0	ug/L	6000		4/3/2020	16:29
Tetrachloroethene		< 20.0	ug/L	700		4/3/2020	16:29
Trichloroethene		< 20.0	ug/L	500		4/3/2020	16:29
Vinyl chloride		< 20.0	ug/L	200		4/3/2020	16:29
<u>Surrogate</u>		Pe	rcent Recovery	<u>Limits</u>	<u>Outliers</u>	Date Analy	zed
1,2-Dichloroethane-d4			108	80.8 - 132		4/3/2020	16:29
4-Bromofluorobenzene	9		99.5	56.6 - 130		4/3/2020	16:29
Pentafluorobenzene			102	87.4 - 113		4/3/2020	16:29
Toluene-D8			97.2	82.2 - 115		4/3/2020	16:29
Method Reference	••						
Data File:	EPA 1311 x69419.D	,					



Client:	<u>Inventum Engineering, P.C.</u>			
Project Reference:	Riverview			
Sample Identifier:	SW.LOA.01.03242020			
Lab Sample ID:	201337-02		Date Sampled:	3/24/2020
Matrix:	Water		Date Received:	3/26/2020
Flash Point				
Analvte	Result	Units	Oualifier	Date Analyzed

Analyte	<u>Result</u>	<u>UIIIts</u>	Quaimer	<u>Date Analyzeu</u>
Flash Point, Celsius	>70.0	С		3/30/2020

Method Reference(s): EPA 1010A

ELAP does not offer this test for approval as part of their laboratory certification program.



Client:	<u>Inventum Er</u>	ngineering	<u>, P.C.</u>				
Project Reference:	Riverview						
Sample Identifier:	SW.LOA.01.	03242020					
Lab Sample ID:	201337-02			Date	e Sampled:	3/24/2020	
Matrix:	Water			Date	e Received:	3/26/2020	
<u>PCBs</u>							
<u>Analyte</u>		<u>Result</u>	<u>Units</u>		Qualifier	Date Analy	vzed
PCB-1016		< 1.00	ug/L			3/30/2020	13:57
PCB-1221		< 1.00	ug/L			3/30/2020	13:57
PCB-1232		< 1.00	ug/L			3/30/2020	13:57
PCB-1242		< 1.00	ug/L			3/30/2020	13:57
PCB-1248		< 1.00	ug/L			3/30/2020	13:57
PCB-1254		< 1.00	ug/L			3/30/2020	13:57
PCB-1260		< 1.00	ug/L			3/30/2020	13:57
PCB-1262		< 1.00	ug/L			3/30/2020	13:57
PCB-1268		< 1.00	ug/L			3/30/2020	13:57
Surrogate		Perc	ent Recovery	Limits	Outliers	Date Analy	zed
Tetrachloro-m-xylene			54.0	29.6 - 91.8		3/30/2020	13:57
Method Reference							
Preparation Date	EPA 35 2/30/2						



Client:	<u>Inventum Engineering, P.C.</u>		
Project Reference:	Riverview		
Sample Identifier:	SW.LOA.01.03242020		
Lab Sample ID:	201337-02	Date Sampled:	3/24/2020
Matrix:	Water	Date Received:	3/26/2020

Semi-Volatile Organics (Acid/Base Neutrals)

Analyte	<u>Result</u>	<u>Units</u>	Qualifier	Date Analyzed
1,1-Biphenyl	< 10.0	ug/L		3/30/2020 17:18
1,2,4,5-Tetrachlorobenzene	< 10.0	ug/L		3/30/2020 17:18
1,2,4-Trichlorobenzene	< 10.0	ug/L		3/30/2020 17:18
1,2-Dichlorobenzene	< 10.0	ug/L		3/30/2020 17:18
1,3-Dichlorobenzene	< 10.0	ug/L		3/30/2020 17:18
1,4-Dichlorobenzene	< 10.0	ug/L		3/30/2020 17:18
2,2-Oxybis (1-chloropropane)	< 10.0	ug/L		3/30/2020 17:18
2,3,4,6-Tetrachlorophenol	< 10.0	ug/L	DL	3/30/2020 17:18
2,4,5-Trichlorophenol	< 20.0	ug/L		3/30/2020 17:18
2,4,6-Trichlorophenol	< 10.0	ug/L	DL	3/30/2020 17:18
2,4-Dichlorophenol	< 10.0	ug/L		3/30/2020 17:18
2,4-Dimethylphenol	< 20.0	ug/L		3/30/2020 17:18
2,4-Dinitrophenol	< 20.0	ug/L		3/30/2020 17:18
2,4-Dinitrotoluene	< 10.0	ug/L		3/30/2020 17:18
2,6-Dinitrotoluene	< 10.0	ug/L		3/30/2020 17:18
2-Chloronaphthalene	< 10.0	ug/L		3/30/2020 17:18
2-Chlorophenol	< 10.0	ug/L		3/30/2020 17:18
2-Methylnapthalene	< 10.0	ug/L		3/30/2020 17:18
2-Methylphenol	< 10.0	ug/L		3/30/2020 17:18
2-Nitroaniline	< 20.0	ug/L		3/30/2020 17:18
2-Nitrophenol	< 10.0	ug/L		3/30/2020 17:18
3&4-Methylphenol	< 10.0	ug/L		3/30/2020 17:18
3,3'-Dichlorobenzidine	< 10.0	ug/L		3/30/2020 17:18



Clie	ent:	<u>Inventum En</u>	<u>gineering, P.(</u>	<u>C.</u>			
Pro	ject Reference:	Riverview					
Sa	ample Identifier:	SW.LOA.01.0	3242020				
La	ab Sample ID:	201337-02			Date Sampled:	3/24/2020	
Μ	atrix:	Water			Date Received:	3/26/2020	
	3-Nitroaniline		< 20.0	ug/L		3/30/2020	17:18
	4,6-Dinitro-2-methylp	henol	< 20.0	ug/L		3/30/2020	17:18
	4-Bromophenyl pheny	l ether	< 10.0	ug/L		3/30/2020	17:18
	4-Chloro-3-methylphe	nol	< 10.0	ug/L		3/30/2020	17:18
	4-Chloroaniline		< 10.0	ug/L		3/30/2020	17:18
	4-Chlorophenyl pheny	l ether	< 10.0	ug/L		3/30/2020	17:18
	4-Nitroaniline		< 20.0	ug/L		3/30/2020	17:18
	4-Nitrophenol		< 20.0	ug/L		3/30/2020	17:18
	Acenaphthene		< 10.0	ug/L		3/30/2020	17:18
	Acenaphthylene		20.5	ug/L		3/30/2020	17:18
	Acetophenone		< 10.0	ug/L		3/30/2020	17:18
	Anthracene		13.4	ug/L		3/30/2020	17:18
	Atrazine		< 10.0	ug/L		3/30/2020	17:18
	Benzaldehyde		< 10.0	ug/L		3/30/2020	17:18
	Benzo (a) anthracene		22.3	ug/L		3/30/2020	17:18
	Benzo (a) pyrene		11.5	ug/L		3/30/2020	17:18
	Benzo (b) fluoranthen	e	41.8	ug/L		3/30/2020	17:18
	Benzo (g,h,i) perylene		12.1	ug/L		3/30/2020	17:18
	Benzo (k) fluoranthen	e	21.8	ug/L		3/30/2020	17:18
	Bis (2-chloroethoxy) n	nethane	< 10.0	ug/L		3/30/2020	17:18
	Bis (2-chloroethyl) eth	er	< 10.0	ug/L		3/30/2020	17:18
	Bis (2-ethylhexyl) phtl	nalate	< 10.0	ug/L		3/30/2020	17:18
	Butylbenzylphthalate		< 10.0	ug/L		3/30/2020	17:18
	Caprolactam		< 10.0	ug/L		3/30/2020	17:18
	Carbazole		7.22	ug/L	J	3/30/2020	17:18



Client:	<u>Inventum En</u>	<u>gineering, P.(</u>	<u>C.</u>			
Project Reference:	Riverview					
Sample Identifier: Lab Sample ID: Matrix:	SW.LOA.01.0 201337-02 Water	3242020		Date Sampled: Date Received:	3/24/2020 3/26/2020	
Chrysene		37.2	ug/L		3/30/2020	17:18
Dibenz (a,h) anthracer	ie	< 10.0	ug/L		3/30/2020	17:18
Dibenzofuran		9.08	ug/L	J	3/30/2020	17:18
Diethyl phthalate		< 10.0	ug/L		3/30/2020	17:18
Dimethyl phthalate		< 20.0	ug/L		3/30/2020	17:18
Di-n-butyl phthalate		< 10.0	ug/L		3/30/2020	17:18
Di-n-octylphthalate		< 10.0	ug/L		3/30/2020	17:18
Fluoranthene		48.2	ug/L		3/30/2020	17:18
Fluorene		19.9	ug/L		3/30/2020	17:18
Hexachlorobenzene		< 10.0	ug/L		3/30/2020	17:18
Hexachlorobutadiene		< 10.0	ug/L		3/30/2020	17:18
Hexachlorocyclopenta	diene	< 10.0	ug/L		3/30/2020	17:18
Hexachloroethane		< 10.0	ug/L		3/30/2020	17:18
Indeno (1,2,3-cd) pyre	ne	15.4	ug/L		3/30/2020	17:18
Isophorone		< 10.0	ug/L		3/30/2020	17:18
Naphthalene		< 10.0	ug/L		3/30/2020	17:18
Nitrobenzene		< 10.0	ug/L		3/30/2020	17:18
N-Nitroso-di-n-propyl	amine	< 10.0	ug/L		3/30/2020	17:18
N-Nitrosodiphenylami	ne	< 10.0	ug/L		3/30/2020	17:18
Pentachlorophenol		< 20.0	ug/L		3/30/2020	17:18
Phenanthrene		34.8	ug/L		3/30/2020	17:18
Phenol		< 10.0	ug/L		3/30/2020	17:18
Pyrene		44.2	ug/L		3/30/2020	17:18



Client:	<u>Inventum Engin</u>	<u>eering, P.C.</u>				
Project Reference:	Riverview					
Sample Identifier:	SW.LOA.01.0324	42020				
Lab Sample ID:	201337-02		Dat	e Sampled:	3/24/2020	
Matrix:	Water		Dat	e Received:	3/26/2020	
<u>Surrogate</u>		Percent Recovery	<u>Limits</u>	<u>Outliers</u>	Date Analy	vzed
2,4,6-Tribromophenol		82.0	61.4 - 115		3/30/2020	17:18
2-Fluorobiphenyl		68.0	38.4 - 101		3/30/2020	17:18
2-Fluorophenol		38.0	12.7 - 105		3/30/2020	17:18
Nitrobenzene-d5		79.7	57.3 - 100		3/30/2020	17:18
Phenol-d5		27.9	10 - 107		3/30/2020	17:18
Terphenyl-d14		79.8	58.1 - 117		3/30/2020	17:18
Method Reference Preparation Date	EPA 3510C					
Data File:	B45440.D					



Client:	Inventum Eng	<u>gineering, P</u>	<u>.C.</u>			
Project Reference:	Riverview					
Sample Identifier: Lab Sample ID: Matrix:	SW.LOA.01.0 201337-02 Water	3242020		Date Sampled: Date Received:	3/24/2020 3/26/2020	
Volatile Organics						
Analyte		<u>Result</u>	<u>Units</u>	Qualifier	Date Analy	zed
1,1,1-Trichloroethane		< 2.00	ug/L		4/3/2020	19:28
1,1,2,2-Tetrachloroetha	ane	< 2.00	ug/L		4/3/2020	19:28
1,1,2-Trichloroethane		< 2.00	ug/L		4/3/2020	19:28
1,1-Dichloroethane		< 2.00	ug/L		4/3/2020	19:28
1,1-Dichloroethene		< 2.00	ug/L		4/3/2020	19:28
1,2,3-Trichlorobenzene	<u>)</u>	< 5.00	ug/L		4/3/2020	19:28
1,2,4-Trichlorobenzene	<u>)</u>	< 5.00	ug/L		4/3/2020	19:28
1,2-Dibromo-3-Chlorop	oropane	< 10.0	ug/L		4/3/2020	19:28
1,2-Dibromoethane		< 2.00	ug/L		4/3/2020	19:28
1,2-Dichlorobenzene		< 2.00	ug/L		4/3/2020	19:28
1,2-Dichloroethane		< 2.00	ug/L		4/3/2020	19:28
1,2-Dichloropropane		< 2.00	ug/L		4/3/2020	19:28
1,3-Dichlorobenzene		< 2.00	ug/L		4/3/2020	19:28
1,4-Dichlorobenzene		< 2.00	ug/L		4/3/2020	19:28
1,4-Dioxane		< 20.0	ug/L		4/3/2020	19:28
2-Butanone		< 10.0	ug/L		4/3/2020	19:28
2-Hexanone		< 5.00	ug/L		4/3/2020	19:28
4-Methyl-2-pentanone		< 5.00	ug/L		4/3/2020	19:28
Acetone		< 10.0	ug/L		4/3/2020	19:28
Benzene		< 1.00	ug/L		4/3/2020	19:28
Bromochloromethane		< 5.00	ug/L		4/3/2020	19:28
Bromodichloromethan	е	< 2.00	ug/L		4/3/2020	19:28
Bromoform		< 5.00	ug/L		4/3/2020	19:28



Client:	<u>Inventum En</u>	<u>gineering, P</u>	<u>.C.</u>			
Project Reference:	Riverview					
Sample Identifier:	SW.LOA.01.0	3242020				
Lab Sample ID:	201337-02			Date Sampled:	3/24/2020	
Matrix:	Water			Date Received:	3/26/2020	
Bromomethane		< 2.00	ug/L		4/3/2020	19:28
Carbon disulfide		< 2.00	ug/L		4/3/2020	19:28
Carbon Tetrachloride		< 2.00	ug/L		4/3/2020	19:28
Chlorobenzene		< 2.00	ug/L		4/3/2020	19:28
Chloroethane		< 2.00	ug/L		4/3/2020	19:28
Chloroform		< 2.00	ug/L		4/3/2020	19:28
Chloromethane		< 2.00	ug/L		4/3/2020	19:28
cis-1,2-Dichloroethene	1	< 2.00	ug/L		4/3/2020	19:28
cis-1,3-Dichloroproper	ie	< 2.00	ug/L		4/3/2020	19:28
Cyclohexane		< 10.0	ug/L		4/3/2020	19:28
Dibromochloromethan	ie	< 2.00	ug/L		4/3/2020	19:28
Dichlorodifluorometha	ine	< 2.00	ug/L		4/3/2020	19:28
Ethylbenzene		3.14	ug/L		4/3/2020	19:28
Freon 113		< 2.00	ug/L		4/3/2020	19:28
Isopropylbenzene		< 2.00	ug/L		4/3/2020	19:28
m,p-Xylene		1.25	ug/L	J	4/3/2020	19:28
Methyl acetate		< 2.00	ug/L		4/3/2020	19:28
Methyl tert-butyl Ethe	r	< 2.00	ug/L		4/3/2020	19:28
Methylcyclohexane		< 2.00	ug/L		4/3/2020	19:28
Methylene chloride		< 5.00	ug/L		4/3/2020	19:28
o-Xylene		< 2.00	ug/L		4/3/2020	19:28
Styrene		< 5.00	ug/L		4/3/2020	19:28
Tetrachloroethene		< 2.00	ug/L		4/3/2020	19:28
Toluene		< 2.00	ug/L		4/3/2020	19:28
trans-1,2-Dichloroethe	ene	< 2.00	ug/L		4/3/2020	19:28



Client:	Inventur	<u>n Engineerin</u>	<u>ig, P.C.</u>				
Project Reference:	Riverviev	V					
Sample Identifier:	SW.LOA	.01.03242020)				
Lab Sample ID:	201337-	-02		Dat	e Sampled:	3/24/2020	
Matrix:	Water			Dat	e Received:	3/26/2020	
trans-1,3-Dichloropro	pene	< 2.00	ug/L			4/3/2020	19:28
Trichloroethene		< 2.00	ug/L			4/3/2020	19:28
Trichlorofluorometha	ne	< 2.00	ug/L			4/3/2020	19:28
Vinyl chloride		< 2.00	ug/L			4/3/2020	19:28
<u>Surrogate</u>		Pe	rcent Recovery	Limits	<u>Outliers</u>	Date Analy	zed
1,2-Dichloroethane-d4	4		114	80.8 - 132		4/3/2020	19:28
4-Bromofluorobenzen	e		103	56.6 - 130		4/3/2020	19:28
Pentafluorobenzene			101	87.4 - 113		4/3/2020	19:28
Toluene-D8			96.4	82.2 - 115		4/3/2020	19:28
Method Referen		PA 8260C					
Data File:		PA 5030C 59427.D					



Client:	<u>Inventum Engineering, P.(</u>			
Project Reference:	Riverview			
Sample Identifier:	SW.LOA.01.03242020			
Lab Sample ID:	201337-02		Date Sampled:	3/24/2020
Matrix:	Water		Date Received:	3/26/2020
<u>pH</u>				
<u>Analyte</u>	Result	<u>Units</u>	Qualifier	Date Analyzed
рН	7.61 @ 15.7 C	S.U.		3/26/2020 11:35
Mathad Pafara	sea(c): SM22 4500 IL B			

Method Reference(s):SM22 4500 H+ BELAP does not offer this test for approval as part of their laboratory certification program.



Client:	<u>Inventum Engineering, P.C.</u>		
Project Reference:	Riverview		
Sample Identifier:	SW.LOA.01.03242020		
Lab Sample ID:	201337-02A	Date Sampled:	3/24/2020
Matrix:	TCLP Extract	Date Received:	3/26/2020

TCLP Semi-Volatile Organics

<u>Analyte</u>	<u>Result</u>	<u>Units</u>	<u>Regulatory Limit</u>	<u>Qualifier</u>	Date Analy	zed
1,4-Dichlorobenzene	< 40.0	ug/L	7500		3/29/2020	17:01
2,4,5-Trichlorophenol	< 40.0	ug/L	400000		3/29/2020	17:01
2,4,6-Trichlorophenol	< 40.0	ug/L	2000		3/29/2020	17:01
2,4-Dinitrotoluene	< 40.0	ug/L	130		3/29/2020	17:01
Cresols (as m,p,o-Cresol)	< 80.0	ug/L	200000		3/29/2020	17:01
Hexachlorobenzene	< 40.0	ug/L	130		3/29/2020	17:01
Hexachlorobutadiene	< 40.0	ug/L	500		3/29/2020	17:01
Hexachloroethane	< 40.0	ug/L	3000		3/29/2020	17:01
Nitrobenzene	< 40.0	ug/L	2000		3/29/2020	17:01
Pentachlorophenol	< 80.0	ug/L	100000		3/29/2020	17:01
Pyridine	< 40.0	ug/L	5000		3/29/2020	17:01
<u>Surrogate</u>	Perce	ent Recovery	<u>Limits</u>	Outliers	Date Analy	zed
2,4,6-Tribromophenol		78.9	61.4 - 115		3/29/2020	17:01
2-Fluorobiphenyl		73.1	38.4 - 101		3/29/2020	17:01
2-Fluorophenol		62.8	12.7 - 105		3/29/2020	17:01
Nitrobenzene-d5		93.5	57.3 - 100		3/29/2020	17:01
Phenol-d5		57.8	10 - 107		3/29/2020	17:01
Terphenyl-d14		78.9	58.1 - 117		3/29/2020	17:01
Method Reference(s):	EPA 8270D EPA 1311 / 3510C					
Preparation Date: Data File:	3/28/2020 B45423.D					



Client:	<u>Inventum Engine</u>	<u>ering, P.(</u>			
Project Reference:	Riverview				
Sample Identifier:	SW.LOA.01.03242	2020			
Lab Sample ID:	201337-02A			Date Sampled:	3/24/2020
Matrix:	TCLP Extract			Date Received:	3/26/2020
TCLP Mercury					
<u>Analyte</u>	R	<u>esult</u>	<u>Units</u>	Regulatory Limit Qualifier	Date Analyzed
Mercury	< 0.	00200	mg/L	0.2	4/1/2020 09:54

Mercury	,	< 0.00200	mg/L	0.2	4/1/2020 09:54
	Method Reference(s):	EPA 7470A			
		EPA 1311			
	Preparation Date:	3/31/2020			
	Data File:	Hg200401A			



Client:	Inventum Enginee	ering, P.C.				
Project Reference:	Riverview					
Sample Identifier:	SW.LOA.01.03242	020				
Lab Sample ID:	201337-02A		Date S	Sampled:	3/24/2020	
Matrix:	TCLP Extract		Date I	Received:	3/26/2020	
TCLP Pesticides						
<u>Analyte</u>	Re	<u>sult Units</u>	Regulatory Limit	<u>Qualifier</u>	Date Anal	yzed
Chlordane	< 2.0	0 ug/L	30		3/30/2020	13:33
Endrin	< 1.0	0 ug/L	20		3/30/2020	13:33
gamma-BHC (Lindane) < 1.0	0 ug/L	400		3/30/2020	13:33
Heptachlor	< 1.0	0 ug/L	8		3/30/2020	13:33
Heptachlor Epoxide	< 2.0	0 ug/L	8		3/30/2020	13:33
Methoxychlor	< 1.0	0 ug/L	10000		3/30/2020	13:33
Toxaphene	< 20.	0 ug/L	500		3/30/2020	13:33
<u>Surrogate</u>		Percent Recovery	<u>Limits</u>	<u>Outliers</u>	Date Analy	zed
Decachlorobiphenyl (1	1)	128	14.8 - 154		3/30/2020	13:33
Tetrachloro-m-xylene	(1)	89.1	32.7 - 101		3/30/2020	13:33
Method Referen	ce(s): EPA 8081B					

This report is part of a multipage document and should only be evaluated in its entirety. The Chain of Custody provides additional sample information, including compliance with the sample condition requirements upon receipt.

 EPA 1311 / 3510C

 Preparation Date:
 3/28/2020



Client:	<u>Inventum Engineering, P.C.</u>		
Project Reference:	Riverview		
Sample Identifier:	SW.LOA.01.03242020		
Lab Sample ID:	201337-02A	Date Sampled:	3/24/2020
Matrix:	TCLP Extract	Date Received:	3/26/2020
TCLP RCRA Metal	<u>s (ICP)</u>		

<u>Analyte</u>	<u>Result</u>	<u>Units</u>	Regulatory Limit Qualifier	Date Analyzed
Arsenic	< 0.500	mg/L	5	3/30/2020 18:39
Barium	< 0.500	mg/L	100	3/30/2020 18:39
Cadmium	< 0.0250	mg/L	1	3/30/2020 18:39
Chromium	< 0.500	mg/L	5	3/30/2020 18:39
Lead	< 0.500	mg/L	5	3/30/2020 18:39
Selenium	< 0.200	mg/L	1	3/30/2020 18:39
Silver	< 0.500	mg/L	5	3/30/2020 18:39
Method Reference(s):	EPA 6010C			

EPA 1311 / 3005A

3/30/2020

200330B

This report is part of a multipage document and should only be evaluated in its entirety. The Chain of Custody provides additional sample information, including compliance with the sample condition requirements upon receipt.

Preparation Date:

Data File:



Client:	<u>Inventum Engineering, P.C.</u>							
Project Reference:	Riverview							
Sample Identifier:	SW.LOA.01.03	3242020)					
Lab Sample ID:	201337-02A			Date S	Sampled:	3/24/2020		
Matrix:	TCLP Extract			Date	Received:	3/26/2020		
TCLP Volatile Org	<u>anics</u>							
<u>Analyte</u>		<u>Result</u>	<u>Units</u>	Regulatory Limit	<u>Qualifier</u>	Date Anal	yzed	
1,1-Dichloroethene		< 20.0	ug/L	700		4/3/2020	16:52	
1,2-Dichloroethane		< 20.0	ug/L	500		4/3/2020	16:52	
2-Butanone		< 100	ug/L	200000		4/3/2020	16:52	
Benzene		< 20.0	ug/L	500		4/3/2020	16:52	
Carbon Tetrachloride		< 20.0	ug/L	500		4/3/2020	16:52	
Chlorobenzene		< 20.0	ug/L	100000		4/3/2020	16:52	
Chloroform		< 20.0	ug/L	6000		4/3/2020	16:52	
Tetrachloroethene		< 20.0	ug/L	700		4/3/2020	16:52	
Trichloroethene		< 20.0	ug/L	500		4/3/2020	16:52	
Vinyl chloride		< 20.0	ug/L	200		4/3/2020	16:52	
<u>Surrogate</u>		Pei	<u>cent Recovery</u>	Limits	Outliers	Date Analy	zed	
1,2-Dichloroethane-d4			108	80.8 - 132		4/3/2020	16:52	
4-Bromofluorobenzene	2		99.4	56.6 - 130		4/3/2020	16:52	
Pentafluorobenzene			103	87.4 - 113		4/3/2020	16:52	
Toluene-D8			97.8	82.2 - 115		4/3/2020	16:52	
Method Reference								
Data File:	EPA 1311 x69420.D							



Client:	<u>Inventum Engineering, P.C.</u>			
Project Reference:	Riverview			
Sample Identifier:	SW.LOA.02.03242020			
Lab Sample ID:	201337-03		Date Sampled:	3/24/2020
Matrix:	Water		Date Received:	3/26/2020
Flash Point				
Analvte	Result	Units	Oualifier	Date Analyzed

Allalyte	<u>Result</u>	<u>UIIIts</u>	Quaimer	<u>Date Analyzeu</u>
Flash Point, Celsius	>70.0	С		3/30/2020

Method Reference(s): EPA 1010A

ELAP does not offer this test for approval as part of their laboratory certification program.



Client:	<u>Inventum Er</u>	ngineering	<u>, P.C.</u>				
Project Reference:	Riverview						
Sample Identifier:	SW.LOA.02.	03242020					
Lab Sample ID:	201337-03			Date	e Sampled:	3/24/2020	
Matrix:	Water			Date	e Received:	3/26/2020	
<u>PCBs</u>							
<u>Analyte</u>		<u>Result</u>	<u>Units</u>		Qualifier	Date Analy	vzed
PCB-1016		< 1.00	ug/L			3/30/2020	14:20
PCB-1221		< 1.00	ug/L			3/30/2020	14:20
PCB-1232		< 1.00	ug/L			3/30/2020	14:20
PCB-1242		< 1.00	ug/L			3/30/2020	14:20
PCB-1248		< 1.00	ug/L			3/30/2020	14:20
PCB-1254		< 1.00	ug/L			3/30/2020	14:20
PCB-1260		< 1.00	ug/L			3/30/2020	14:20
PCB-1262		< 1.00	ug/L			3/30/2020	14:20
PCB-1268		< 1.00	ug/L			3/30/2020	14:20
Surrogate		Perc	ent Recovery	Limits	Outliers	Date Analy	zed
Tetrachloro-m-xylene			36.0	29.6 - 91.8		3/30/2020	14:20
Method Reference							
Preparation Date	EPA 35 e: 3/30/2						



Client:	<u>Inventum Engineering, P.C.</u>		
Project Reference:	Riverview		
Sample Identifier:	SW.LOA.02.03242020		
Lab Sample ID:	201337-03	Date Sampled:	3/24/2020
Matrix:	Water	Date Received:	3/26/2020

Semi-Volatile Organics (Acid/Base Neutrals)

Analyte	<u>Result</u>	<u>Units</u>	Qualifier	Date Analyzed
1,1-Biphenyl	< 10.0	ug/L		3/30/2020 17:47
1,2,4,5-Tetrachlorobenzene	< 10.0	ug/L		3/30/2020 17:47
1,2,4-Trichlorobenzene	< 10.0	ug/L		3/30/2020 17:47
1,2-Dichlorobenzene	< 10.0	ug/L		3/30/2020 17:47
1,3-Dichlorobenzene	< 10.0	ug/L		3/30/2020 17:47
1,4-Dichlorobenzene	< 10.0	ug/L		3/30/2020 17:47
2,2-Oxybis (1-chloropropane)	< 10.0	ug/L		3/30/2020 17:47
2,3,4,6-Tetrachlorophenol	< 10.0	ug/L	DL	3/30/2020 17:47
2,4,5-Trichlorophenol	< 20.0	ug/L		3/30/2020 17:47
2,4,6-Trichlorophenol	< 10.0	ug/L	DL	3/30/2020 17:47
2,4-Dichlorophenol	< 10.0	ug/L		3/30/2020 17:47
2,4-Dimethylphenol	< 20.0	ug/L		3/30/2020 17:47
2,4-Dinitrophenol	< 20.0	ug/L		3/30/2020 17:47
2,4-Dinitrotoluene	< 10.0	ug/L		3/30/2020 17:47
2,6-Dinitrotoluene	< 10.0	ug/L		3/30/2020 17:47
2-Chloronaphthalene	< 10.0	ug/L		3/30/2020 17:47
2-Chlorophenol	< 10.0	ug/L		3/30/2020 17:47
2-Methylnapthalene	< 10.0	ug/L		3/30/2020 17:47
2-Methylphenol	< 10.0	ug/L		3/30/2020 17:47
2-Nitroaniline	< 20.0	ug/L		3/30/2020 17:47
2-Nitrophenol	< 10.0	ug/L		3/30/2020 17:47
3&4-Methylphenol	< 10.0	ug/L		3/30/2020 17:47
3,3'-Dichlorobenzidine	< 10.0	ug/L		3/30/2020 17:47



Client:	<u>Inventum E</u>	ngineering,	<u>P.C.</u>			
Project Reference:	Riverview					
Sample Identifier:	SW.LOA.02	.03242020				
Lab Sample ID:	201337-03			Date Sampled:	3/24/2020	
Matrix:	Water			Date Received:	3/26/2020	
3-Nitroaniline		< 20.0	ug/L		3/30/2020	17:47
4,6-Dinitro-2-methyl	phenol	< 20.0	ug/L		3/30/2020	17:47
4-Bromophenyl phen	yl ether	< 10.0	ug/L		3/30/2020	17:47
4-Chloro-3-methylph	enol	< 10.0	ug/L		3/30/2020	17:47
4-Chloroaniline		< 10.0	ug/L		3/30/2020	17:47
4-Chlorophenyl phen	yl ether	< 10.0	ug/L		3/30/2020	17:47
4-Nitroaniline		< 20.0	ug/L		3/30/2020	17:47
4-Nitrophenol		< 20.0	ug/L		3/30/2020	17:47
Acenaphthene		< 10.0	ug/L		3/30/2020	17:47
Acenaphthylene		5.82	ug/L	J	3/30/2020	17:47
Acetophenone		< 10.0	ug/L		3/30/2020	17:47
Anthracene		< 10.0	ug/L		3/30/2020	17:47
Atrazine		< 10.0	ug/L		3/30/2020	17:47
Benzaldehyde		< 10.0	ug/L		3/30/2020	17:47
Benzo (a) anthracene	9	5.97	ug/L	J	3/30/2020	17:47
Benzo (a) pyrene		< 10.0	ug/L		3/30/2020	17:47
Benzo (b) fluoranthe	ne	21.0	ug/L		3/30/2020	17:47
Benzo (g,h,i) perylene	9	< 10.0	ug/L		3/30/2020	17:47
Benzo (k) fluoranthei	ne	10.6	ug/L		3/30/2020	17:47
Bis (2-chloroethoxy)	methane	< 10.0	ug/L		3/30/2020	17:47
Bis (2-chloroethyl) et	her	< 10.0	ug/L		3/30/2020	17:47
Bis (2-ethylhexyl) ph	thalate	< 10.0	ug/L		3/30/2020	17:47
Butylbenzylphthalate	2	< 10.0	ug/L		3/30/2020	17:47
Caprolactam		< 10.0	ug/L		3/30/2020	17:47
Carbazole		< 10.0	ug/L		3/30/2020	17:47



Client:	Inventum En	<u>gineering, P.</u>	<u>C.</u>			
Project Reference:	Riverview					
Sample Identifier: Lab Sample ID:	SW.LOA.02.0 201337-03	3242020		Date Sampled:	3/24/2020	
Matrix:	Water			Date Sampled. Date Received:	3/24/2020	
Chrysene	Water	28.8	ug/L		3/30/2020	17.47
Dibenz (a,h) anthracer	1e	< 10.0	ug/L		3/30/2020	
Dibenzofuran		< 10.0	ug/L		3/30/2020	
Diethyl phthalate		< 10.0	ug/L		3/30/2020	
Dimethyl phthalate		< 20.0	ug/L		3/30/2020	
Di-n-butyl phthalate		< 10.0	ug/L		3/30/2020	
Di-n-octylphthalate		< 10.0	ug/L		3/30/2020	
Fluoranthene		47.3	ug/L		3/30/2020	
Fluorene		< 10.0	ug/L		3/30/2020	17:47
Hexachlorobenzene		< 10.0	ug/L		3/30/2020	17:47
Hexachlorobutadiene		< 10.0	ug/L		3/30/2020	17:47
Hexachlorocyclopenta	diene	< 10.0	ug/L		3/30/2020	17:47
Hexachloroethane		< 10.0	ug/L		3/30/2020	17:47
Indeno (1,2,3-cd) pyre	ne	5.55	ug/L	J	3/30/2020	17:47
Isophorone		< 10.0	ug/L		3/30/2020	17:47
Naphthalene		< 10.0	ug/L		3/30/2020	17:47
Nitrobenzene		< 10.0	ug/L		3/30/2020	17:47
N-Nitroso-di-n-propyl	amine	< 10.0	ug/L		3/30/2020	17:47
N-Nitrosodiphenylami	ne	< 10.0	ug/L		3/30/2020	17:47
Pentachlorophenol		< 20.0	ug/L		3/30/2020	17:47
Phenanthrene		20.6	ug/L		3/30/2020	17:47
Phenol		< 10.0	ug/L		3/30/2020	17:47
Pyrene		26.8	ug/L		3/30/2020	17:47



Client:	Inventum Engir	<u>neering, P.C.</u>				
Project Reference:	Riverview					
Sample Identifier:	SW.LOA.02.032	42020				
Lab Sample ID:	201337-03		Dat	e Sampled:	3/24/2020	
Matrix:	Water		Dat	e Received:	3/26/2020	I
Surrogate		Percent Recovery	<u>Limits</u>	Outliers	Date Anal	yzed
2,4,6-Tribromophenol		89.1	61.4 - 115		3/30/2020	17:47
2-Fluorobiphenyl		72.3	38.4 - 101		3/30/2020	17:47
2-Fluorophenol		40.7	12.7 - 105		3/30/2020	17:47
Nitrobenzene-d5		83.4	57.3 - 100		3/30/2020	17:47
Phenol-d5		30.4	10 - 107		3/30/2020	17:47
Terphenyl-d14		85.3	58.1 - 117		3/30/2020	17:47
Method Reference	EPA 8270D EPA 3510C					
Preparation Date Data File:						



Client:	Inventum Eng	<u>gineering, P.</u>	<u>C.</u>		
Project Reference:	Riverview				
Sample Identifier: Lab Sample ID: Matrix:	SW.LOA.02.0 201337-03 Water	3242020		Date Sampled: Date Received:	3/24/2020 3/26/2020
Volatile Organics					
Analyte		<u>Result</u>	<u>Units</u>	Qualifier	Date Analyzed
1,1,1-Trichloroethane		< 2.00	ug/L		4/3/2020 19:51
1,1,2,2-Tetrachloroetha	ane	< 2.00	ug/L		4/3/2020 19:51
1,1,2-Trichloroethane		< 2.00	ug/L		4/3/2020 19:51
1,1-Dichloroethane		< 2.00	ug/L		4/3/2020 19:51
1,1-Dichloroethene		< 2.00	ug/L		4/3/2020 19:51
1,2,3-Trichlorobenzene	<u>)</u>	< 5.00	ug/L		4/3/2020 19:51
1,2,4-Trichlorobenzene	<u>)</u>	< 5.00	ug/L		4/3/2020 19:51
1,2-Dibromo-3-Chlorop	oropane	< 10.0	ug/L		4/3/2020 19:51
1,2-Dibromoethane		< 2.00	ug/L		4/3/2020 19:51
1,2-Dichlorobenzene		< 2.00	ug/L		4/3/2020 19:51
1,2-Dichloroethane		< 2.00	ug/L		4/3/2020 19:51
1,2-Dichloropropane		< 2.00	ug/L		4/3/2020 19:51
1,3-Dichlorobenzene		< 2.00	ug/L		4/3/2020 19:51
1,4-Dichlorobenzene		< 2.00	ug/L		4/3/2020 19:51
1,4-Dioxane		< 20.0	ug/L		4/3/2020 19:51
2-Butanone		< 10.0	ug/L		4/3/2020 19:51
2-Hexanone		< 5.00	ug/L		4/3/2020 19:51
4-Methyl-2-pentanone		< 5.00	ug/L		4/3/2020 19:51
Acetone		8.06	ug/L	J	4/3/2020 19:51
Benzene		< 1.00	ug/L		4/3/2020 19:51
Bromochloromethane		< 5.00	ug/L		4/3/2020 19:51
Bromodichloromethan	е	< 2.00	ug/L		4/3/2020 19:51
Bromoform		< 5.00	ug/L		4/3/2020 19:51



Client:	<u>Inventum En</u>	<u>gineering, P</u>	<u>.C.</u>			
Project Reference:	Riverview					
Sample Identifier:	SW.LOA.02.0	3242020				
Lab Sample ID:	201337-03			Date Sampled:	3/24/2020	
Matrix:	Water			Date Received:	3/26/2020	
Bromomethane		< 2.00	ug/L		4/3/2020	19:51
Carbon disulfide		< 2.00	ug/L		4/3/2020	19:51
Carbon Tetrachloride		< 2.00	ug/L		4/3/2020	19:51
Chlorobenzene		< 2.00	ug/L		4/3/2020	19:51
Chloroethane		< 2.00	ug/L		4/3/2020	19:51
Chloroform		< 2.00	ug/L		4/3/2020	19:51
Chloromethane		< 2.00	ug/L		4/3/2020	19:51
cis-1,2-Dichloroethene	1	< 2.00	ug/L		4/3/2020	19:51
cis-1,3-Dichloroproper	ie	< 2.00	ug/L		4/3/2020	19:51
Cyclohexane		< 10.0	ug/L		4/3/2020	19:51
Dibromochloromethan	e	< 2.00	ug/L		4/3/2020	19:51
Dichlorodifluorometha	ine	< 2.00	ug/L		4/3/2020	19:51
Ethylbenzene		< 2.00	ug/L		4/3/2020	19:51
Freon 113		< 2.00	ug/L		4/3/2020	19:51
Isopropylbenzene		< 2.00	ug/L		4/3/2020	19:51
m,p-Xylene		< 2.00	ug/L		4/3/2020	19:51
Methyl acetate		< 2.00	ug/L		4/3/2020	19:51
Methyl tert-butyl Ethe	ſ	< 2.00	ug/L		4/3/2020	19:51
Methylcyclohexane		< 2.00	ug/L		4/3/2020	19:51
Methylene chloride		< 5.00	ug/L		4/3/2020	19:51
o-Xylene		< 2.00	ug/L		4/3/2020	19:51
Styrene		< 5.00	ug/L		4/3/2020	19:51
Tetrachloroethene		< 2.00	ug/L		4/3/2020	19:51
Toluene		< 2.00	ug/L		4/3/2020	19:51
trans-1,2-Dichloroethe	ne	< 2.00	ug/L		4/3/2020	19:51



Client:	Inventur	<u>n Engineerin</u>	<u>ig, P.C.</u>				
Project Reference:	Riverviev	V					
Sample Identifier:	SW.LOA	.02.03242020)				
Lab Sample ID:	201337-	03		Dat	e Sampled:	3/24/2020	
Matrix:	Water			Dat	e Received:	3/26/2020	
trans-1,3-Dichloropro	pene	< 2.00	ug/L			4/3/2020	19:51
Trichloroethene		< 2.00	ug/L			4/3/2020	19:51
Trichlorofluorometha	ne	< 2.00	ug/L			4/3/2020	19:51
Vinyl chloride		< 2.00	ug/L			4/3/2020	19:51
<u>Surrogate</u>		Pe	rcent Recovery	<u>Limits</u>	<u>Outliers</u>	Date Analy	<u>zed</u>
1,2-Dichloroethane-d4	ł		112	80.8 - 132		4/3/2020	19:51
4-Bromofluorobenzen	e		98.5	56.6 - 130		4/3/2020	19:51
Pentafluorobenzene			103	87.4 - 113		4/3/2020	19:51
Toluene-D8			97.5	82.2 - 115		4/3/2020	19:51
Method Referen	()	PA 8260C					
Data File:		PA 5030C 59428.D					



Client:	<u>Inventum Engineering, P.(</u>			
Project Reference:	Riverview			
Sample Identifier:	SW.LOA.02.03242020			
Lab Sample ID:	201337-03		Date Sampled:	3/24/2020
Matrix:	Water		Date Received:	3/26/2020
<u>pH</u>				
<u>Analyte</u>	Result	<u>Units</u>	Qualifier	Date Analyzed
рН	7.26 @ 15.5 C	S.U.		3/26/2020 11:37
Mathad Pafara	SM22 4500 H - B			

Method Reference(s):SM22 4500 H+ BELAP does not offer this test for approval as part of their laboratory certification program.



Client:	<u>Inventum Engineering, P.C.</u>		
Project Reference:	Riverview		
Sample Identifier:	SW.LOA.02.03242020		
Lab Sample ID:	201337-03A	Date Sampled:	3/24/2020
Matrix:	TCLP Extract	Date Received:	3/26/2020

TCLP Semi-Volatile Organics

Analyte	<u>Result</u>	<u>Units</u>	Regulatory Limit	Qualifier	Date Analy	yzed
1,4-Dichlorobenzene	< 40.0	ug/L	7500		3/29/2020	17:30
2,4,5-Trichlorophenol	< 40.0	ug/L	400000		3/29/2020	17:30
2,4,6-Trichlorophenol	< 40.0	ug/L	2000		3/29/2020	17:30
2,4-Dinitrotoluene	< 40.0	ug/L	130		3/29/2020	17:30
Cresols (as m,p,o-Cresol)	< 80.0	ug/L	200000		3/29/2020	17:30
Hexachlorobenzene	< 40.0	ug/L	130		3/29/2020	17:30
Hexachlorobutadiene	< 40.0	ug/L	500		3/29/2020	17:30
Hexachloroethane	< 40.0	ug/L	3000		3/29/2020	17:30
Nitrobenzene	< 40.0	ug/L	2000		3/29/2020	17:30
Pentachlorophenol	< 80.0	ug/L	100000		3/29/2020	17:30
Pyridine	< 40.0	ug/L	5000		3/29/2020	17:30
Surrogate	Perce	ent Recovery	Limits	<u>Outliers</u>	Date Analy	zed
2,4,6-Tribromophenol		82.1	61.4 - 115		3/29/2020	17:30
2-Fluorobiphenyl		76.9	38.4 - 101		3/29/2020	17:30
2-Fluorophenol		63.4	12.7 - 105		3/29/2020	17:30
Nitrobenzene-d5		76.8	57.3 - 100		3/29/2020	17:30
Phenol-d5		58.9	10 - 107		3/29/2020	17:30
Terphenyl-d14		83.1	58.1 - 117		3/29/2020	17:30
Method Reference(s):	EPA 8270D					
Preparation Date: Data File:	EPA 1311 / 3510C 3/28/2020 B45424.D					



Client:	<u>Inventum Engi</u>	<u>neering,</u>	<u>P.C.</u>		
Project Reference:	Riverview				
Sample Identifier:	SW.LOA.02.032	242020			
Lab Sample ID:	201337-03A			Date Sampled:	3/24/2020
Matrix:	TCLP Extract			Date Received:	3/26/2020
TCLP Mercury					
<u>Analyte</u>		<u>Result</u>	<u>Units</u>	Regulatory Limit Qualifier	Date Analyzed
Mercury	<	0.00200	mg/L	0.2	4/1/2020 09:56

Method Reference(s):	EPA 7470A
	EPA 1311
Preparation Date:	3/31/2020
Data File:	Hg200401A



Client:	Inventum Engine	<u>eering</u> ,	<u>P.C.</u>				
Project Reference:	Riverview						
Sample Identifier:	SW.LOA.02.0324	12020					
Lab Sample ID:	201337-03A			Date	Sampled:	3/24/2020	
Matrix:	TCLP Extract			Date	Received:	3/26/2020	
TCLP Pesticides							
Analyte	I	<u>Result</u>	<u>Units</u>	Regulatory Limit	<u>Qualifier</u>	Date Analy	yzed
Chlordane	< 2	2.00	ug/L	30		3/30/2020	13:52
Endrin	< 1	L.00	ug/L	20		3/30/2020	13:52
gamma-BHC (Lindane) <1	L.00	ug/L	400		3/30/2020	13:52
Heptachlor	0.6	858	ug/L	8	J	3/30/2020	13:52
Heptachlor Epoxide	< 2	2.00	ug/L	8		3/30/2020	13:52
Methoxychlor	< 1	L.00	ug/L	10000		3/30/2020	13:52
Toxaphene	< 2	20.0	ug/L	500		3/30/2020	13:52
<u>Surrogate</u>		Perce	ent Recovery	<u>Limits</u>	<u>Outliers</u>	Date Analy	zed
Decachlorobiphenyl (2	1)		129	14.8 - 154		3/30/2020	13:52
Tetrachloro-m-xylene	(1)		93.7	32.7 - 101		3/30/2020	13:52
Method Referen	ce(s): EPA 8081B						

Preparation Date:

EPA 1311 / 3510C 3/28/2020



Client:	<u>Inventum Engineering, P.(</u>	<u>C.</u>		
Project Reference:	Riverview			
Sample Identifier:	SW.LOA.02.03242020			
Lab Sample ID:	201337-03A		Date Sampled:	3/24/2020
Matrix:	TCLP Extract		Date Received:	3/26/2020
TCLP RCRA Meta	l <u>s (ICP)</u>			
Analyte	Result	Units	Regulatory Limit Qualifier	Date Analyzed

<u>Analyte</u>	<u>Result</u>	<u>Units</u>	Regulatory Limit Qualifier	Date Analyzed
Arsenic	< 0.500	mg/L	5	3/30/2020 18:53
Barium	< 0.500	mg/L	100	3/30/2020 18:53
Cadmium	< 0.0250	mg/L	1	3/30/2020 18:53
Chromium	< 0.500	mg/L	5	3/30/2020 18:53
Lead	< 0.500	mg/L	5	3/30/2020 18:53
Selenium	< 0.200	mg/L	1	3/30/2020 18:53
Silver	< 0.500	mg/L	5	3/30/2020 18:53
Method Reference(s):	EPA 6010C			

Method Reference(s):	EPA 6010C
	EPA 1311 / 3005A
Preparation Date:	3/30/2020
Data File:	200330B



Client:	Inventum Engineering, P.C.						
Project Reference:	Riverview						
Sample Identifier:	SW.LOA.02.03	3242020)				
Lab Sample ID:	201337-03A			Date S	Sampled:	3/24/2020	
Matrix:	TCLP Extract			Date	Received:	3/26/2020	
TCLP Volatile Org	<u>anics</u>						
<u>Analyte</u>		<u>Result</u>	<u>Units</u>	Regulatory Limit	Qualifier	Date Anal	yzed
1,1-Dichloroethene		< 20.0	ug/L	700		4/3/2020	17:14
1,2-Dichloroethane		< 20.0	ug/L	500		4/3/2020	17:14
2-Butanone		< 100	ug/L	200000		4/3/2020	17:14
Benzene		< 20.0	ug/L	500		4/3/2020	17:14
Carbon Tetrachloride		< 20.0	ug/L	500		4/3/2020	17:14
Chlorobenzene		< 20.0	ug/L	100000		4/3/2020	17:14
Chloroform		< 20.0	ug/L	6000		4/3/2020	17:14
Tetrachloroethene		< 20.0	ug/L	700		4/3/2020	17:14
Trichloroethene		< 20.0	ug/L	500		4/3/2020	17:14
Vinyl chloride		< 20.0	ug/L	200		4/3/2020	17:14
<u>Surrogate</u>		Pe	rcent Recovery	<u>Limits</u>	<u>Outliers</u>	Date Analy	yzed
1,2-Dichloroethane-d4			106	80.8 - 132		4/3/2020	17:14
4-Bromofluorobenzene	9		99.2	56.6 - 130		4/3/2020	17:14
Pentafluorobenzene			97.4	87.4 - 113		4/3/2020	17:14
Toluene-D8			93.1	82.2 - 115		4/3/2020	17:14
Method Reference							
Data File:	EPA 1311 x69421.D	L / 5030C)					



Client:	<u>Inventum Engineering, P.C</u>	<u>.</u>		
Project Reference:	Riverview			
Sample Identifier:	SW.WAL.02.03242020			
Lab Sample ID:	201337-04		Date Sampled:	3/24/2020
Matrix:	Water		Date Received:	3/26/2020
<u>Flash Point</u>				
Analyte	Result	<u>Units</u>	Qualifier	Date Analyzed

Flash Point, Celsius

>70.0 C

3/30/2020

Method Reference(s): EPA 1010A

ELAP does not offer this test for approval as part of their laboratory certification program.



Client:	<u>Inventum En</u>	ngineering	<u>, P.C.</u>				
Project Reference:	Riverview						
Sample Identifier:	SW.WAL.02	.03242020					
Lab Sample ID:	201337-04			Date	e Sampled:	3/24/2020	
Matrix:	Water			Dat	e Received:	3/26/2020	
<u>PCBs</u>							
<u>Analyte</u>		<u>Result</u>	<u>Units</u>		Qualifier	Date Analy	yzed
PCB-1016		< 1.00	ug/L			3/30/2020	12:44
PCB-1221		< 1.00	ug/L			3/30/2020	12:44
PCB-1232		< 1.00	ug/L			3/30/2020	12:44
PCB-1242		< 1.00	ug/L			3/30/2020	12:44
PCB-1248		< 1.00	ug/L			3/30/2020	12:44
PCB-1254		< 1.00	ug/L			3/30/2020	12:44
PCB-1260		< 1.00	ug/L			3/30/2020	12:44
PCB-1262		< 1.00	ug/L			3/30/2020	12:44
PCB-1268		< 1.00	ug/L			3/30/2020	12:44
Surrogate		Perc	ent Recovery	Limits	Outliers	Date Analy	zed
Tetrachloro-m-xylene			69.5	29.6 - 91.8		3/30/2020	12:44
Method Reference							
Preparation Date	EPA 35 e: 3/30/2						



Client:	<u>Inventum Engineering, P.C.</u>		
Project Reference:	Riverview		
Sample Identifier:	SW.WAL.02.03242020		
Lab Sample ID:	201337-04	Date Sampled:	3/24/2020
Matrix:	Water	Date Received:	3/26/2020

Semi-Volatile Organics (Acid/Base Neutrals)

Analyte	<u>Result</u>	<u>Units</u>	Qualifier	Date Analyzed
1,1-Biphenyl	< 10.0	ug/L		3/30/2020 18:15
1,2,4,5-Tetrachlorobenzene	< 10.0	ug/L		3/30/2020 18:15
1,2,4-Trichlorobenzene	< 10.0	ug/L		3/30/2020 18:15
1,2-Dichlorobenzene	< 10.0	ug/L		3/30/2020 18:15
1,3-Dichlorobenzene	< 10.0	ug/L		3/30/2020 18:15
1,4-Dichlorobenzene	< 10.0	ug/L		3/30/2020 18:15
2,2-Oxybis (1-chloropropane)	< 10.0	ug/L		3/30/2020 18:15
2,3,4,6-Tetrachlorophenol	< 10.0	ug/L	DL	3/30/2020 18:15
2,4,5-Trichlorophenol	< 20.0	ug/L		3/30/2020 18:15
2,4,6-Trichlorophenol	< 10.0	ug/L	DL	3/30/2020 18:15
2,4-Dichlorophenol	< 10.0	ug/L		3/30/2020 18:15
2,4-Dimethylphenol	< 20.0	ug/L		3/30/2020 18:15
2,4-Dinitrophenol	< 20.0	ug/L		3/30/2020 18:15
2,4-Dinitrotoluene	< 10.0	ug/L		3/30/2020 18:15
2,6-Dinitrotoluene	< 10.0	ug/L		3/30/2020 18:15
2-Chloronaphthalene	< 10.0	ug/L		3/30/2020 18:15
2-Chlorophenol	< 10.0	ug/L		3/30/2020 18:15
2-Methylnapthalene	< 10.0	ug/L		3/30/2020 18:15
2-Methylphenol	< 10.0	ug/L		3/30/2020 18:15
2-Nitroaniline	< 20.0	ug/L		3/30/2020 18:15
2-Nitrophenol	< 10.0	ug/L		3/30/2020 18:15
3&4-Methylphenol	< 10.0	ug/L		3/30/2020 18:15
3,3'-Dichlorobenzidine	< 10.0	ug/L		3/30/2020 18:15



Client:	<u>Inventum E</u>	ngineering,	<u>P.C.</u>			
Project Reference:	Riverview					
Sample Identifier:	SW.WAL.02	2.03242020				
Lab Sample ID:	201337-04			Date Sampled:	3/24/2020	
Matrix:	Water			Date Received:	3/26/2020	
3-Nitroaniline		< 20.0	ug/L		3/30/2020	18:15
4,6-Dinitro-2-methyl	phenol	< 20.0	ug/L		3/30/2020	18:15
4-Bromophenyl phen	yl ether	< 10.0	ug/L		3/30/2020	18:15
4-Chloro-3-methylph	enol	< 10.0	ug/L		3/30/2020	18:15
4-Chloroaniline		< 10.0	ug/L		3/30/2020	18:15
4-Chlorophenyl phen	yl ether	< 10.0	ug/L		3/30/2020	18:15
4-Nitroaniline		< 20.0	ug/L		3/30/2020	18:15
4-Nitrophenol		< 20.0	ug/L		3/30/2020	18:15
Acenaphthene		< 10.0	ug/L		3/30/2020	18:15
Acenaphthylene		< 10.0	ug/L		3/30/2020	18:15
Acetophenone		< 10.0	ug/L		3/30/2020	18:15
Anthracene		< 10.0	ug/L		3/30/2020	18:15
Atrazine		< 10.0	ug/L		3/30/2020	18:15
Benzaldehyde		< 10.0	ug/L		3/30/2020	18:15
Benzo (a) anthracene		< 10.0	ug/L		3/30/2020	18:15
Benzo (a) pyrene		< 10.0	ug/L		3/30/2020	18:15
Benzo (b) fluoranthe	ne	< 10.0	ug/L		3/30/2020	18:15
Benzo (g,h,i) perylene	9	< 10.0	ug/L		3/30/2020	18:15
Benzo (k) fluoranthe	ne	< 10.0	ug/L		3/30/2020	18:15
Bis (2-chloroethoxy)	methane	< 10.0	ug/L		3/30/2020	18:15
Bis (2-chloroethyl) et	cher	< 10.0	ug/L		3/30/2020	18:15
Bis (2-ethylhexyl) ph	thalate	< 10.0	ug/L		3/30/2020	18:15
Butylbenzylphthalate	2	< 10.0	ug/L		3/30/2020	18:15
Caprolactam		< 10.0	ug/L		3/30/2020	18:15
Carbazole		< 10.0	ug/L		3/30/2020	18:15



Client:	<u>Inventum En</u>	<u>gineering, P.</u>	<u>C.</u>			
Project Reference:	Riverview					
Sample Identifier: Lab Sample ID: Matrix:	SW.WAL.02.0 201337-04 Water	03242020		Date Sampled: Date Received:	3/24/2020 3/26/2020	
Chrysene		< 10.0	ug/L		3/30/2020	18:15
Dibenz (a,h) anthracer	ie	< 10.0	ug/L		3/30/2020	
Dibenzofuran		< 10.0	ug/L		3/30/2020	
Diethyl phthalate		< 10.0	ug/L		3/30/2020	18:15
Dimethyl phthalate		< 20.0	ug/L		3/30/2020	18:15
Di-n-butyl phthalate		< 10.0	ug/L		3/30/2020	18:15
Di-n-octylphthalate		< 10.0	ug/L		3/30/2020	18:15
Fluoranthene		5.89	ug/L	J	3/30/2020	18:15
Fluorene		< 10.0	ug/L		3/30/2020	18:15
Hexachlorobenzene		< 10.0	ug/L		3/30/2020	18:15
Hexachlorobutadiene		< 10.0	ug/L		3/30/2020	18:15
Hexachlorocyclopenta	diene	< 10.0	ug/L		3/30/2020	18:15
Hexachloroethane		< 10.0	ug/L		3/30/2020	18:15
Indeno (1,2,3-cd) pyre	ne	< 10.0	ug/L		3/30/2020	18:15
Isophorone		< 10.0	ug/L		3/30/2020	18:15
Naphthalene		< 10.0	ug/L		3/30/2020	18:15
Nitrobenzene		< 10.0	ug/L		3/30/2020	18:15
N-Nitroso-di-n-propyl	amine	< 10.0	ug/L		3/30/2020	18:15
N-Nitrosodiphenylami	ne	< 10.0	ug/L		3/30/2020	18:15
Pentachlorophenol		< 20.0	ug/L		3/30/2020	18:15
Phenanthrene		< 10.0	ug/L		3/30/2020	18:15
Phenol		< 10.0	ug/L		3/30/2020	18:15
Pyrene		< 10.0	ug/L		3/30/2020	18:15



Client:	Inventum Engin	<u>eering, P.C.</u>				
Project Reference:	Riverview					
Sample Identifier:	SW.WAL.02.032	242020				
Lab Sample ID:	201337-04		Dat	e Sampled:	3/24/2020	
Matrix:	Water		Dat	e Received:	3/26/2020	
Surrogate		Percent Recovery	<u>Limits</u>	<u>Outliers</u>	Date Analy	vzed
2,4,6-Tribromophenol		86.9	61.4 - 115		3/30/2020	18:15
2-Fluorobiphenyl		64.4	38.4 - 101		3/30/2020	18:15
2-Fluorophenol		39.0	12.7 - 105		3/30/2020	18:15
Nitrobenzene-d5		75.7	57.3 - 100		3/30/2020	18:15
Phenol-d5		29.8	10 - 107		3/30/2020	18:15
Terphenyl-d14		83.1	58.1 - 117		3/30/2020	18:15
Method Reference	ce(s): EPA 8270D EPA 3510C					
Preparation Date Data File:	e: 3/30/2020 B45442.D					



Client:	<u>Inventum En</u>	<u>gineering, P.</u>	<u>C.</u>		
Project Reference:	Riverview				
Sample Identifier:	SW.WAL.02.0	03242020			
Lab Sample ID:	201337-04			Date Sampled:	3/24/2020
Matrix:	Water			Date Received:	3/26/2020
<u>Volatile Organics</u>					
<u>Analyte</u>		<u>Result</u>	<u>Units</u>	Qualifier	Date Analyzed
1,1,1-Trichloroethane		< 2.00	ug/L		4/3/2020 20:13
1,1,2,2-Tetrachloroeth	ane	< 2.00	ug/L		4/3/2020 20:13
1,1,2-Trichloroethane		< 2.00	ug/L		4/3/2020 20:13
1,1-Dichloroethane		< 2.00	ug/L		4/3/2020 20:13
1,1-Dichloroethene		< 2.00	ug/L		4/3/2020 20:13
1,2,3-Trichlorobenzen	e	< 5.00	ug/L		4/3/2020 20:13
1,2,4-Trichlorobenzen	e	< 5.00	ug/L		4/3/2020 20:13
1,2-Dibromo-3-Chloro	propane	< 10.0	ug/L		4/3/2020 20:13
1,2-Dibromoethane		< 2.00	ug/L		4/3/2020 20:13
1,2-Dichlorobenzene		< 2.00	ug/L		4/3/2020 20:13
1,2-Dichloroethane		< 2.00	ug/L		4/3/2020 20:13
1,2-Dichloropropane		< 2.00	ug/L		4/3/2020 20:13
1,3-Dichlorobenzene		< 2.00	ug/L		4/3/2020 20:13
1,4-Dichlorobenzene		< 2.00	ug/L		4/3/2020 20:13
1,4-Dioxane		< 20.0	ug/L		4/3/2020 20:13
2-Butanone		< 10.0	ug/L		4/3/2020 20:13
2-Hexanone		< 5.00	ug/L		4/3/2020 20:13
4-Methyl-2-pentanone	•	< 5.00	ug/L		4/3/2020 20:13
Acetone		< 10.0	ug/L		4/3/2020 20:13
Benzene		< 1.00	ug/L		4/3/2020 20:13
Bromochloromethane		< 5.00	ug/L		4/3/2020 20:13
Bromodichloromethar	ie	< 2.00	ug/L		4/3/2020 20:13
Bromoform		< 5.00	ug/L		4/3/2020 20:13



Client:	<u>Inventum En</u>	<u>gineering, P.(</u>	<u>C.</u>			
Project Reference:	Riverview					
Sample Identifier:	SW.WAL.02.	03242020				
Lab Sample ID:	201337-04			Date Sampled:	3/24/2020	
Matrix:	Water			Date Received:	3/26/2020	
Bromomethane		< 2.00	ug/L		4/3/2020	20:13
Carbon disulfide		< 2.00	ug/L		4/3/2020	20:13
Carbon Tetrachloride		< 2.00	ug/L		4/3/2020	20:13
Chlorobenzene		< 2.00	ug/L		4/3/2020	20:13
Chloroethane		< 2.00	ug/L		4/3/2020	20:13
Chloroform		< 2.00	ug/L		4/3/2020	20:13
Chloromethane		< 2.00	ug/L		4/3/2020	20:13
cis-1,2-Dichloroethene	2	< 2.00	ug/L		4/3/2020	20:13
cis-1,3-Dichloroprope	ne	< 2.00	ug/L		4/3/2020	20:13
Cyclohexane		< 10.0	ug/L		4/3/2020	20:13
Dibromochloromethar	ie	< 2.00	ug/L		4/3/2020	20:13
Dichlorodifluorometha	ane	< 2.00	ug/L		4/3/2020	20:13
Ethylbenzene		< 2.00	ug/L		4/3/2020	20:13
Freon 113		< 2.00	ug/L		4/3/2020	20:13
Isopropylbenzene		< 2.00	ug/L		4/3/2020	20:13
m,p-Xylene		< 2.00	ug/L		4/3/2020	20:13
Methyl acetate		< 2.00	ug/L		4/3/2020	20:13
Methyl tert-butyl Ethe	r	< 2.00	ug/L		4/3/2020	20:13
Methylcyclohexane		< 2.00	ug/L		4/3/2020	20:13
Methylene chloride		< 5.00	ug/L		4/3/2020	20:13
o-Xylene		< 2.00	ug/L		4/3/2020	20:13
Styrene		< 5.00	ug/L		4/3/2020	20:13
Tetrachloroethene		< 2.00	ug/L		4/3/2020	20:13
Toluene		< 2.00	ug/L		4/3/2020	20:13
trans-1,2-Dichloroethe	ene	< 2.00	ug/L		4/3/2020	20:13



Client:	Inventum Engineering, P.C.						
Project Reference:	Riverviev	N					
Sample Identifier:	SW.WA	L.02.0324202	20				
Lab Sample ID:	201337	-04		Dat	e Sampled:	3/24/2020	
Matrix:	Water			Dat	e Received:	3/26/2020	
trans-1,3-Dichloropro	pene	< 2.00	ug/L			4/3/2020	20:13
Trichloroethene		< 2.00	ug/L			4/3/2020	20:13
Trichlorofluorometha	ne	< 2.00	ug/L			4/3/2020	20:13
Vinyl chloride		< 2.00	ug/L			4/3/2020	20:13
<u>Surrogate</u>		Pe	ercent Recovery	<u>Limits</u>	<u>Outliers</u>	Date Analy	zed
1,2-Dichloroethane-d4	1		112	80.8 - 132		4/3/2020	20:13
4-Bromofluorobenzen	e		103	56.6 - 130		4/3/2020	20:13
Pentafluorobenzene			103	87.4 - 113		4/3/2020	20:13
Toluene-D8			98.2	82.2 - 115		4/3/2020	20:13
Method Referen	ice(s): E	PA 8260C					
Data File:		PA 5030C 69429.D					



Client:	Inventum Engineering, P.C.				
Project Reference:	Riverview				
Sample Identifier:	SW.WAL.02.03242020				
Lab Sample ID:	201337-04		Date Sampled:	3/24/2020	
Matrix:	Water		Date Received:	3/26/2020	
<u>pH</u>					
<u>Analyte</u>	Result	<u>Units</u>	Qualifier	Date Analyzed	
рН	7.69 @ 15.7 C	S.U.		3/26/2020 11:40	
Mathad Pafara	SM22 4E00 H + P				

Method Reference(s):SM22 4500 H+ BELAP does not offer this test for approval as part of their laboratory certification program.



Client:	<u>Inventum Engineering, P.C.</u>		
Project Reference:	Riverview		
Sample Identifier:	SW.WAL.02.03242020		
Lab Sample ID:	201337-04A	Date Sampled:	3/24/2020
Matrix:	TCLP Extract	Date Received:	3/26/2020

TCLP Semi-Volatile Organics

<u>Analyte</u>	Result	<u>Units</u>	<u>Regulatory Limit</u>	<u>Qualifier</u>	Date Anal	yzed
1,4-Dichlorobenzene	< 40.0	ug/L	7500		3/29/2020	17:59
2,4,5-Trichlorophenol	< 40.0	ug/L	400000		3/29/2020	17:59
2,4,6-Trichlorophenol	< 40.0	ug/L	2000		3/29/2020	17:59
2,4-Dinitrotoluene	< 40.0	ug/L	130		3/29/2020	17:59
Cresols (as m,p,o-Cresol)	< 80.0	ug/L	200000		3/29/2020	17:59
Hexachlorobenzene	< 40.0	ug/L	130		3/29/2020	17:59
Hexachlorobutadiene	< 40.0	ug/L	500		3/29/2020	17:59
Hexachloroethane	< 40.0	ug/L	3000		3/29/2020	17:59
Nitrobenzene	< 40.0	ug/L	2000		3/29/2020	17:59
Pentachlorophenol	< 80.0	ug/L	100000		3/29/2020	17:59
Pyridine	< 40.0	ug/L	5000		3/29/2020	17:59
Surrogate	Perce	ent Recovery	<u>Limits</u>	<u>Outliers</u>	Date Analy	zed
2,4,6-Tribromophenol		39.1	61.4 - 115	*	3/29/2020	17:59
2-Fluorobiphenyl		73.0	38.4 - 101		3/29/2020	17:59
2-Fluorophenol		34.7	12.7 - 105		3/29/2020	17:59
Nitrobenzene-d5		95.7	57.3 - 100		3/29/2020	17:59
Phenol-d5		53.1	10 - 107		3/29/2020	17:59
Terphenyl-d14		83.5	58.1 - 117		3/29/2020	17:59
Method Reference(s):	EPA 8270D EPA 1311 / 3510C					
Preparation Date: Data File:	3/28/2020 B45425.D					



Client:	Inventum Engineerin	<u>ng, P.C.</u>		
Project Reference:	Riverview			
Sample Identifier:	SW.WAL.02.0324202	20		
Lab Sample ID:	201337-04A		Date Sampled:	3/24/2020
Matrix:	TCLP Extract		Date Received:	3/26/2020
TCLP Mercury				
<u>Analyte</u>	Resul	t <u>Units</u>	Regulatory Limit Qualifier	Date Analyzed
Mercury	< 0.0020	00 mg/L	0.2	4/1/2020 09:58

Method Reference(s):	EPA 7470A
	EPA 1311
Preparation Date:	3/31/2020
Data File:	Hg200401A



Client:	<u>Inventum Engi</u>	<u>neering,</u>	<u>P.C.</u>				
Project Reference:	Riverview						
Sample Identifier:	SW.WAL.02.03	242020					
Lab Sample ID:	201337-04A			Date S	Sampled:	3/24/2020	
Matrix:	TCLP Extract			Date l	Received:	3/26/2020	
TCLP Pesticides							
<u>Analyte</u>		<u>Result</u>	<u>Units</u>	Regulatory Limit	Qualifier	Date Analy	yzed
Chlordane	<	2.00	ug/L	30		3/30/2020	14:11
Endrin	<	1.00	ug/L	20		3/30/2020	14:11
gamma-BHC (Lindane) <	1.00	ug/L	400		3/30/2020	14:11
Heptachlor	<	1.00	ug/L	8		3/30/2020	14:11
Heptachlor Epoxide	<	2.00	ug/L	8		3/30/2020	14:11
Methoxychlor	<	1.00	ug/L	10000		3/30/2020	14:11
Toxaphene	<	20.0	ug/L	500		3/30/2020	14:11
<u>Surrogate</u>		Perce	ent Recovery	<u>Limits</u>	<u>Outliers</u>	Date Analy	zed
Decachlorobiphenyl (1	1)		119	14.8 - 154		3/30/2020	14:11
Tetrachloro-m-xylene	(1)		84.8	32.7 - 101		3/30/2020	14:11
Method Referen	ce(s): EPA 8081B						

Preparation Date:

EPA 1311 / 3510C 3/28/2020



Client:	Inventum Engine	ering, P	<u>P.C.</u>		
Project Reference:	Riverview				
Sample Identifier:	SW.WAL.02.0324	2020			
Lab Sample ID:	201337-04A			Date Sampled:	3/24/2020
Matrix:	TCLP Extract			Date Received:	3/26/2020
TCLP RCRA Meta	l <u>s (ICP)</u>				
<u>Analyte</u>	R	<u>esult</u>	<u>Units</u>	Regulatory Limit Qualifier	Date Analyzed
Arsenic	< 0.	500	mg/L	5	3/30/2020 18:58
			-		

		8/	-	-,,
Barium	< 0.500	mg/L	100	3/30/2020 18:58
Cadmium	< 0.0250	mg/L	1	3/30/2020 18:58
Chromium	< 0.500	mg/L	5	3/30/2020 18:58
Lead	< 0.500	mg/L	5	3/30/2020 18:58
Selenium	< 0.200	mg/L	1	3/30/2020 18:58
Silver	< 0.500	mg/L	5	3/30/2020 18:58

Method Reference(s):	EPA 6010C
	EPA 1311 / 3005A
Preparation Date:	3/30/2020
Data File:	200330B



Client:	Inventum Engineering, P.C.						
Project Reference:	Riverview						
Sample Identifier:	SW.WAL.02.0	324202	0				
Lab Sample ID:	201337-04A			Date S	Sampled:	3/24/2020	
Matrix:	TCLP Extract			Date	Received:	3/26/2020	
TCLP Volatile Org	<u>anics</u>						
<u>Analyte</u>		<u>Result</u>	<u>Units</u>	Regulatory Limit	<u>Qualifier</u>	Date Anal	yzed
1,1-Dichloroethene		< 20.0	ug/L	700		4/3/2020	17:36
1,2-Dichloroethane		< 20.0	ug/L	500		4/3/2020	17:36
2-Butanone		< 100	ug/L	200000		4/3/2020	17:36
Benzene		< 20.0	ug/L	500		4/3/2020	17:36
Carbon Tetrachloride		< 20.0	ug/L	500		4/3/2020	17:36
Chlorobenzene		< 20.0	ug/L	100000		4/3/2020	17:36
Chloroform		< 20.0	ug/L	6000		4/3/2020	17:36
Tetrachloroethene		< 20.0	ug/L	700		4/3/2020	17:36
Trichloroethene		< 20.0	ug/L	500		4/3/2020	17:36
Vinyl chloride		< 20.0	ug/L	200		4/3/2020	17:36
<u>Surrogate</u>		Pe	rcent Recovery	Limits	<u>Outliers</u>	Date Analy	yzed
1,2-Dichloroethane-d4			106	80.8 - 132		4/3/2020	17:36
4-Bromofluorobenzene	e		103	56.6 - 130		4/3/2020	17:36
Pentafluorobenzene			103	87.4 - 113		4/3/2020	17:36
Toluene-D8			96.8	82.2 - 115		4/3/2020	17:36
Method Reference							
Data File:	EPA 1311 x69422.D	L / 5030C)					



Analytical Report Appendix

The reported results relate only to the samples as they have been received by the laboratory.

Each page of this document is part of a multipage report. This document may not be reproduced except in its entirety, without the prior consent of Paradigm Environmental Services, Inc.

All soil/sludge samples have been reported on a dry weight basis, unless qualified "reported as received". Other solids are reported as received.

Low level Volatiles blank reports for soil/solid matrix are based on a nominal 5 gram weight. Sample results and reporting limits are based on actual weight, which may be more or less than 5 grams.

The Chain of Custody provides additional information, including compliance with sample condition requirements upon receipt. Sample condition requirements are defined under the 2003 NELAC Standard, sections 5.5.8.3.1 and 5.5.8.3.2.

NYSDOH ELAP does not certify for all parameters. Paradigm Environmental Services or the indicated subcontracted laboratory does hold certification for all analytes where certification is offered by ELAP unless otherwise specified. Aliquots separated for certain tests, such as TCLP, are indicated on the Chain of Custody and final reports with an "A" suffix.

Data qualifiers are used, when necessary, to provide additional information about the data. This information may be communicated as a flag or as text at the bottom of the report. Please refer to the following list of analyte-specific, frequently used data flags and their meaning:

"<" = Analyzed for but not detected at or above the quantitation limit.

"E" = Result has been estimated, calibration limit exceeded.

"Z" = See case narrative.

"D" = Sample, Laboratory Control Sample, or Matrix Spike Duplicate results above Relative Percent Difference limit.

"M" = Matrix spike recoveries outside QC limits. Matrix bias indicated.

"B" = Method blank contained trace levels of analyte. Refer to included method blank report.

"J" = Result estimated between the quantitation limit and half the quantitation limit.

"L" = Laboratory Control Sample recovery outside accepted QC limits.

"P" = Concentration differs by more than 40% between the primary and secondary analytical columns. "NC" = Not calculable. Applicable to RPD if sample or duplicate result is non-detect or estimated (see primary report for data flags). Applicable to MS if sample is greater or equal to ten times the spike added. Applicable to sample surrogates or MS if sample dilution is 10x or higher.

"*" = Indicates any recoveries outside associated acceptance windows. Surrogate outliers in samples are presumed matrix effects. LCS demonstrates method compliance unless otherwise noted. "(1)" = Indicates data from primary column used for QC calculation.

"A" = denotes a parameter for which ELAP does not offer approval as part of their laboratory certification program.

"F" = denotes a parameter for which Paradigm does not carry certification, the results for which should therefore only be used where ELAP certification is not required, such as personal exposure assessment.

GENERAL TERMS AND CONDITIONS LABORATORY SERVICES

These Terms and Conditions embody the whole agreement of the parties in the absence of a signed and executed contract between the Laboratory (LAB) and Client. They shall supersede all previous communications, representations, or agreements, either verbal or written, between the parties. The LAB specifically rejects all additional, inconsistent, or conflicting terms, whether printed or otherwise set forth in any purchase order or other communication from the Client to the LAB. The invalidity or unenforceability in whole or in part of any provision, term or condition hereof shall not affect in any way the validity or enforceability of the remainder of the Terms and Conditions. No waiver by LAB of any provision, term, or condition hereof or of any breach by or obligation of the Client hereunder shall constitute a waiver of such provision, term, or condition on any other occasion or a waiver of any other breach by or obligation of the Client. This agreement shall be administered and interpreted under the laws of the state which services are procured.

Warranty.	Recognizing that the nature of many samples is unknown and that some may contain potentially hazardous components, LAB warrants only that it will perform testing services, obtain findings, and prepare reports in accordance with generally accepted analytical laboratory principles and practices at the time of performance of services. LAB makes no other warranty, express or implied.
Scope and	LAB agrees to perform the services described in the chain of custody to which these terms and conditions are attached. Unless the
Compensation.	parties agree in writing to the contrary, the duties of LAB shall not be construed to exceed the services specifically described. LAB wi use LAB default method for all tests unless specified otherwise on the Work Order.
	Payment terms are net 30 days from the date of invoice. All overdue payments are subject to an interest charge of one and one-half percent (1-1/2%) per month or a portion thereof. Client shall also be responsible for costs of collection, including payment of reasonable attorney fees if such expense is incurred. The prices, unless stated, do not include any sale, use or other taxes. Such taxes will be added to invoice prices when required.
Prices.	Compensation for services performed will be based on the current Lab Analytical Fee Schedule or on quotations agreed to in writing by the parties. Turnaround time based charges are determined from the time of resolution of all work order questions. Testimony, court appearances or data compilation for legal action will be charged separately. Evaluation and reporting of initial screening runs
Limitations of	may incur additional fees. In the event of any error, omission, or other professional negligence, the sole and exclusive responsibility of LAB shall be to re-
Liability.	perform the deficient work at its own expense and LAB shall have no other liability whatsoever. All claims shall be deemed waived unless made in writing and received by LAB within ninety (90) days following completion of services. LAB shall have no liability, obligation, or responsibility of any kind for losses, costs, expenses, or other damages (including but not limited to any special, direct, incidental or consequential damages) with respect to LAB's services or results. All results provided by LAB are strictly for the use of its clients and LAB is in no way responsible for the use of such results by clients
	or third parties. All reports should be considered in their entirety, and LAB is not responsible for the separation, detachment, or other use of any portion of these reports. Client may not assign the lab report without the written consent of the LAB. Client covenants and agrees, at its/his/her sole expense, to indemnify, protect, defend, and save harmless the LAB from and against any and all damages, losses, liabilities, obligations, penalties, claims, litigation, demands, defenses, judgments, suits, actions, proceedings, costs, disbursements and/or expenses (including, without limitation attorneys' and experts' fees and disbursements) of any kind whatsoever which may at any time be imposed upon, incurred by or asserted or awarded against client relating to, resulting from or arising out of (a) the breach of this agreement by this client, (b) the negligence of the client in handling, delivering or disclosing any hazardous substance, (c) the violation of the Client of any applicable law, (d) non-compliance by the Client with any environmental permit or (e) a material misrepresentation in disclosing the materials to be tested.
Hazard Disclosure.	Client represents and warrants that any sample delivered to LAB will be preceded or accompanied by complete written disclosure of the presence of any hazardous substances known or suspected by Client. Client further warrants that any sample containing any hazardous substance that is to be delivered to LAB will be packaged, labeled, transported, and delivered properly and in accordance with applicable laws.
Sample Handling.	Prior to LAB's acceptance of any sample (or after any revocation of acceptance), the entire risk of loss or of damage to such sample remains with Client. Samples are accepted when receipt is acknowledged on chain of custody documentation. In no event will LAB have any responsibility for the action or inaction of any carrier shipping or delivering any sample to or from LAB premises. Client authorizes LAB to proceed with the analysis of samples as received by the laboratory, recognizing that any samples not in compliance with all current DOH-ELAP-NELAP requirements for containers, preservation or holding time will be noted as such on the final report. Disposal of hazardous waste samples is the responsibility of the Client. If the Client does not wish such samples returned, LAB may add storage and disposal fees to the final invoice. Maximum storage time for samples is 30 days after completion of analysis unless modified by applicable state or federal laws. Client will be required to give the LAB written instructions concerning disposal of these samples.
	LAB reserves the absolute right, exercisable at any time, to refuse to receive delivery of, refuse to accept, or revoke acceptance of any sample, which, in the sole judgment of LAB (a) is of unsuitable volume, (b) may be or become unsuitable for or may pose a risk in handling, transport, or processing for any health, safety, environmental or other reason whether or not due to the presence in the sample of any hazardous substance, and whether or not such presence has been disclosed to LAB by Client or (c) if the condition or sample date make the sample unsuitable for analysis.
Legal Responsibility.	LAB is solely responsible for performance of this contract, and no affiliated company, director, officer, employee, or agent shall have any legal responsibility hereunder, whether in contract or tort including negligence.
Assignment.	LAB may assign its performance obligations under this contract to other parties, as it deems necessary. LAB shall disclose to Client any assignee (subcontractor) by ELAP ID # on the submitted final report.
Force Majeure.	LAB shall have no responsibility or liability to the Client for any failure or delay in performance by LAB, which results in whole or in part from any cause or circumstance beyond the reasonable control of LAB. Such causes and circumstances shall include, but not limited to, acts of God, acts or orders of any government authority, strikes or other labor disputes, natural disasters, accidents, wars, civil disturbances, difficulties or delays in transportation, mail or delivery services, inability to obtain sufficient services or supplies from LAB's usual suppliers, or any other cause beyond LAB's reasonable control.
Law.	This contract shall be continued under the laws of the State of New York without regard to its conflicts of laws provision.

Rush 1 day Rush 2 day Rush 3 day 10 day Standard 5 day Date Needed 032420 DATE COLLECTED 37420 and indicate date needed: 32420 **Turnaround Time** ううしん ちょうしょう PROJECT REFERENCE Availability contingent upon lab approval; additional fees may apply. PARADIGM TIME A Pil None Required 30 00 001 Other Batch QC Category B Category A nase indicate package needec 0 ≤ 0 5 **⊡ >** 70 Matrix Codes: AQ - Aqueous Liquid NQ - Non-Aqueous Liquid Client Inventum 512 LOA.01.02242020 AQ **Report Supplements** ADDRESS CONTRACTS 50 LOA, 02,03 CLIENT: ATTN Distate . 22 . 232 Jun 40 SW.W41.01.03242020 TEL SPOL 571217676 Other EDD NYSDEC EDD Basic EDD None Required SAMPLE IDENTIFIER ass indicate EDD needed track ULACK 179 Lake Avenue, Rochester, NY 14608 Office (585) 647-2530 Fax (585) 647-3311 NW 31266020 P D2#202 02102 CHAIN OF CUSTODY and AQ WA - Water WG - Groundwater By signing this form, client agrees to Paradigm Terms and Conditions (reverse). Received @ Lab By Received Relinqui "C ice 1 3/25/2020 impled By Ag ned By × - 23 - + ≥ ≦ W/Ve 0 m m o o CITY: ATTN: PHONE ADDRESS CLIENT: 6 ≤ c z пΟ TI Б 5 ZOC 11 TCLP+Past/Herb 5 DW - Winking Water 1 ١, VAND TIVE CH -INVOICE TO 16:01 STATE: 3/20/2020 ernel 3/35/hca. 3/23/22 Date/Time 1 SO - Soil SL - Sludge PCB ZIP: See additional page for sample conditions. Ser Ħ Derennen Flash, pM, reachivity Filtre ond 0 S ATC Sent 50% えいて Quotation #: SD - Solid PT - Paint iventurent.com Email: REMARKS O LAXO 0 ar rest Boules and John. blacke P.I.F. Total Cost: TCLY LAB PROJECT ID Samples WP - Wipe CK - Caulk 3 202 TC4 VOC TC4500 seta PARADIGM LAB SAMPLE NUMBER OL - Oil AR - Air 2 Ø ř F P

	date needed	Rush 2 day	10 day Batch QC Rush 3 day Category A	Standard 5 day	Turnaround Time Availability contingent upon lab a			1 221 actres	DATE COLLECTED TIME 0 0 0 A R		Hiverview	PROJECT REFERENCE		PARADIGM		
	Other Other Other EDD Other EDD Other EDD Other EDD Other			R	around Time Report Supplements Availability contingent upon lab approval; additional fees may apply.			SWALOZ 25242	SAMPLE IDENTIFIER		Matrix Codes: AQ - Aqueous Liquid NO - Non-Anneous Liquid		I Z J	ADDRESS: 101 CAO LA E		170 Lake Avenue R
	$r_{1} = \frac{1}{2} \frac{1}$	Whail 3/26/2	Kennquished By Date/Time	A B B	An tol			ZOZAR LE L'L'L'L'L'L'L'L'L'L'L'L'L'L'L'L'L'L'	x-z+> wmoon TO zmozcz wzmz->+z00 SVOC 3 PCB PCB PCC 3 PCC		WA - Water DW - Dmking Water WG - Groundwater WW Wastewater WW Wastewater	ATTN	DIZO PHONE: O STATE:	CLIENT: ADDRESS: Star	CHAIN OF CUSTODY	170 I ake Avenue Rochester. NY 14608 Office (585) 647-2530 Fax (585) 647-3311
See additional page for sample conditions.	O m Terms and Conditions (reverse).	1044	1/2020	offul/20205t	124/2020		Ru- ICIUZ	J J FILTER IN J	REMARKS		SD - Solid WP - Wipe SL - Sludge PT - Paint CK - Caulk	inverturence,	ZIPE: Quotation # ・ Email: ふんか、ん)のと	201337		H7-3311
ditions.								040	PARADIGM LAB SAMPLE NUMBER	9	OL - Oil AR - Air	00~	KC		Z	NC

Chain of Custody Supplement

Client:	Inventum	Completed by	: moly/ail
Lab Project ID:	201337	Date:	3/26/2020
	Sample Conditio Per NELAC/ELAP 210	n Requirements)/241/242/243/244	
Condition	NELAC compliance with the sample c Yes	ondition requirements u No	pon receipt N/A
Container Type	$\overline{\mathbf{A}}$		
Comments	Transferred porting for	all sayles for p	H to 25 oral poly
Transferred to method- compliant container	RSJ to P3		X
Headspace (<1 mL) Comments	VOA, TOUPUOA		
Preservation Comments			
Chlorine Absent (<0.10 ppm per test strip) Comments			
Holding Time Comments	¥	f4	
Temperature Comments	J'ujul		metpy
Compliant Sample Quantity/T			
Comments	NO bottle art for VOA	sent directly to	sub lab



ANALYTICAL REPORT

Lab Number:	L2013258
Client:	Paradigm Environmental Services 179 Lake Avenue
	Rochester, NY 14608
ATTN:	Jane Daloia
Phone:	(585) 647-2530
Project Name:	RIVERVIEW
Project Number:	RIVERVIEW
Report Date:	03/30/20

The original project report/data package is held by Alpha Analytical. This report/data package is paginated and should be reproduced only in its entirety. Alpha Analytical holds no responsibility for results and/or data that are not consistent with the original.

Certifications & Approvals: MA (M-MA086), NH NELAP (2064), CT (PH-0574), IL (200077), ME (MA00086), MD (348), NJ (MA935), NY (11148), NC (25700/666), PA (68-03671), RI (LAO00065), TX (T104704476), VT (VT-0935), VA (460195), USDA (Permit #P330-17-00196).

Eight Walkup Drive, Westborough, MA 01581-1019 508-898-9220 (Fax) 508-898-9193 800-624-9220 - www.alphalab.com



Serial_No:03302017:02

Lab Number: Report Date:

L2013258 03/30/20

Project Number:	Project Name:
RIVERVIEW	RIVERVIEW

Alpha Sample ID

L2013258-03 L2013258-04 L2013258-02

L2013258-01

03/25/20	03/24/20 10:00	Not Specified	WATER	SWLOA01 - 03242020
03/25/20	03/24/20 10:00	Not Specified	WATER	SWWAL02 - 03242020
03/25/20	03/24/20 10:00	Not Specified	WATER	SWWAL01 - 03242020
03/25/20	03/24/20 10:00	Not Specified	WATER	SWLOA - 03242020
Receive Date	Collection Date/Time	Sample Location	Matrix	Client ID

ALPHA

Project Name: RIVERVIEW
Project Number: RIVERVIEW

 Lab Number:
 L2013258

 Report Date:
 03/30/20

Case Narrative

The samples were received in accordance with the Chain of Custody and no significant deviations were encountered during the preparation or analysis unless otherwise noted. Sample Receipt, Container Information, and the Chain of Custody are located at the back of the report.

Results contained within this report relate only to the samples submitted under this Alpha Lab Number and meet NELAP requirements for all NELAP accredited parameters unless otherwise noted in the following narrative. The data presented in this report is organized by parameter (i.e. VOC, SVOC, etc.). Sample specific Quality Control data (i.e. Surrogate Spike Recovery) is reported at the end of the target analyte list for each individual sample, followed by the Laboratory Batch Quality Control at the end of each parameter. Tentatively Identified Compounds (TICs), if requested, are reported for compounds identified to be present and are not part of the method/program Target Compound List, even if only a subset of the TCL are being reported. If a sample was re-analyzed or re-extracted due to a required quality control corrective action and if both sets of data are reported, the Laboratory ID of the re-analysis or re-extraction is designated with an "R" or "RE", respectively.

When multiple Batch Quality Control elements are reported (e.g. more than one LCS), the associated samples for each element are noted in the grey shaded header line of each data table. Any Laboratory Batch, Sample Specific % recovery or RPD value that is outside the listed Acceptance Criteria is bolded in the report. In reference to questions H (CAM) or 4 (RCP) when "NO" is checked, the performance criteria for CAM and RCP methods allow for some quality control failures to occur and still be within method compliance. In these instances, the specific failure is not narrated but noted in the associated QC Outlier Summary Report, located directly after the Case Narrative. QC information is also incorporated in the Data Usability Assessment table (Format 11) of our Data Merger tool, where it can be reviewed in conjunction with the sample result, associated regulatory criteria and any associated data usability implications.

Soil/sediments, solids and tissues are reported on a dry weight basis unless otherwise noted. Definitions of all data qualifiers and acronyms used in this report are provided in the Glossary located at the back of the report.

HOLD POLICY - For samples submitted on hold, Alpha's policy is to hold samples (with the exception of Air canisters) free of charge for 21 calendar days from the date the project is completed. After 21 calendar days, we will dispose of all samples submitted including those put on hold unless you have contacted your Alpha Project Manager and made arrangements for Alpha to continue to hold the samples. Air canisters will be disposed after 3 business days from the date the project is completed.

Please contact Project Management at 800-624-9220 with any questions.



Project Name:RIVERVIEWProject Number:RIVERVIEW

 Lab Number:
 L2013258

 Report Date:
 03/30/20

Case Narrative (continued)

Report Submission

All non-detect (ND) or estimated concentrations (J-qualified) have been quantitated to the limit noted in the MDL column.

I, the undersigned, attest under the pains and penalties of perjury that, to the best of my knowledge and belief and based upon my personal inquiry of those responsible for providing the information contained in this analytical report, such information is accurate and complete. This certificate of analysis is not complete unless this page accompanies any and all pages of this report.

Authorized Signature:

Cattlin Wallen Caitlin Walukevich

Title: Technical Director/Representative

Date: 03/30/20



ORGANICS



PESTICIDES



			Serial_No	0:03302017:02			
Project Name:	RIVERVIEW		Lab Number:	L2013258			
Project Number:	RIVERVIEW		Report Date:	03/30/20			
		SAMPLE RESULTS					
Lab ID:	L2013258-01		Date Collected:	03/24/20 10:00			
Client ID:	SWLOA - 03242020		Date Received:	03/25/20			
Sample Location:	Not Specified		Field Prep:	Not Specified			
Sample Depth:							
Matrix:	Water		Extraction Method	d: EPA 8151A			
Analytical Method:	1,8151A		Extraction Date:	03/28/20 00:00			
Analytical Date:	03/29/20 17:18						
Analyst:	JMC						
TCLP/SPLP Ext. Date: 03/26/20 12:16							
Methylation Date:	03/28/20 15:32						
methyladon Dato.							

Parameter	Result	Qualifier	Units	RL	MDL	Dilution Factor	Column
TCLP Herbicides by EPA 1311	- Westborough Lab						
2,4-D	ND		mg/l	0.025	0.001	1	А
2,4,5-TP (Silvex)	ND		mg/l	0.005	0.001	1	А
Surrogate			% Recovery	Qualifier		ptance iteria Col	umn
DCAA			102		3	80-150	A

92

A
ANALYTICAL

в

30-150

DCAA

			Serial_No	0:03302017:02
Project Name:	RIVERVIEW		Lab Number:	L2013258
Project Number:	RIVERVIEW		Report Date:	03/30/20
		SAMPLE RESULTS		
Lab ID:	L2013258-02		Date Collected:	03/24/20 10:00
Client ID:	SWWAL01 - 03242020		Date Received:	03/25/20
Sample Location:	Not Specified		Field Prep:	Not Specified
Sample Depth: Matrix: Analytical Method: Analytical Date: Analyst: TCLP/SPLP Ext. Date: Methylation Date:			Extraction Methor Extraction Date:	d: EPA 8151A 03/28/20 00:00
Methylation Date:	03/28/20 15:32			

Parameter	Result	Qualifier	Units	RL	MDL	Dilution Factor	Column
TCLP Herbicides by EPA 1311	I - Westborough Lab						
2,4-D	ND		mg/l	0.025	0.001	1	A
2,4,5-TP (Silvex)	ND		mg/l	0.005	0.001	1	А
Surrogate			% Recovery	Qualifier		eptance iteria Co	lumn
DCAA			87		3	30-150	A

79

DCAA



30-150

В

			Serial_No	0:03302017:02
Project Name:	RIVERVIEW		Lab Number:	L2013258
Project Number:	RIVERVIEW		Report Date:	03/30/20
		SAMPLE RESULTS		
Lab ID:	L2013258-03		Date Collected:	03/24/20 10:00
Client ID:	SWWAL02 - 03242020		Date Received:	03/25/20
Sample Location:	Not Specified		Field Prep:	Not Specified
Sample Depth:				
Matrix:	Water		Extraction Method	l: EPA 8151A
Analytical Method:	1,8151A		Extraction Date:	03/28/20 00:00
Analytical Date:	03/29/20 17:55			
Analyst:	JMC			
TCLP/SPLP Ext. Da				
Methylation Date:	03/28/20 15:32			

Parameter	Result	Qualifier	Units	RL	MDL	Dilution Factor	Column
TCLP Herbicides by EPA 1311 -	· Westborough Lab						
2,4-D	ND		mg/l	0.025	0.001	1	A
2,4,5-TP (Silvex)	ND		mg/l	0.005	0.001	1	А
Surrogate			% Recovery	Qualifier		ptance teria Col	umn

Surrogate	% Recovery	Qualifier	Criteria	Column	
DCAA	97		30-150	А	
DCAA	88		30-150	В	



			Serial_No	0:03302017:02
Project Name:	RIVERVIEW		Lab Number:	L2013258
Project Number:	RIVERVIEW		Report Date:	03/30/20
		SAMPLE RESULTS		
Lab ID:	L2013258-04		Date Collected:	03/24/20 10:00
Client ID:	SWLOA01 - 03242020		Date Received:	03/25/20
Sample Location:	Not Specified		Field Prep:	Not Specified
Sample Depth:			Future officers Month on	
Matrix:	Water		Extraction Method	
Analytical Method:	1,8151A		Extraction Date:	03/28/20 00:00
Analytical Date:	03/29/20 18:13			
Analyst:	JMC			
TCLP/SPLP Ext. D	ate: 03/26/20 12:16			
Methylation Date:	03/28/20 15:32			

Parameter	Result	Qualifier	Units	RL	MDL	Dilution Factor	Column
TCLP Herbicides by EPA 1317	I - Westborough Lab						
2,4-D	ND		mg/l	0.025	0.001	1	А
2,4,5-TP (Silvex)	ND		mg/l	0.005	0.001	1	А
Surrogate			% Recovery	Qualifier		eptance riteria Co	umn
DCAA			138		3	30-150	A

129

DCAA



30-150

В

 Lab Number:
 L2013258

 Report Date:
 03/30/20

Project Name: RIVERVIEW Project Number: RIVERVIEW

> Method Blank Analysis Batch Quality Control

Analytical Method:1,8151AAnalytical Date:03/29/20 16:05Analyst:JMCTCLP/SPLP Extraction Date:03/26/20 12:16Methylation Date:03/28/20 15:32

Extraction Method:EPA 8151AExtraction Date:03/28/20 00:00

Parameter	Result	Qualifier	Units	R	L	MDL	Column
TCLP Herbicides by EPA 1311	I - Westborough	Lab for san	nple(s):	01-04	Batch:	WG1356028	8-1
2,4-D	ND		mg/l	0.0	25	0.001	А
2,4,5-TP (Silvex)	ND		mg/l	0.0	05	0.001	А

cceptance	е
Criteria	Column
30-150	А
30-150	В
;	Criteria 30-150



Lab Control Sample Analysis Batch Quality Control

03/30/20	Report Date:	RIVERVIEW	Project Number:
L2013258	Lab Number:	RIVERVIEW	Project Name:

	LCS		LCSD		%Recovery			RPD	
Parameter	%Recovery Qual	Qual	%Recovery	Qual	Limits	RPD	Qual	Limits	Limits Column
TCLP Herbicides by EPA 1311 - Westborough Lab Associated sample(s): 01-04 Batch: WG1356028-2	h Lab Associate	d sample(s):	01-04 Batch:	WG1356028	-2 WG1356028-3				
2,4-D	116		127		30-150	9		25	A
2,4,5-TP (Silvex)	81		92		30-150	13		25	A

LCS LCSD %Recovery Qual %Recovery 91 101 94 109	DCAA DCAA	Surrogate
	91 94	LCS %Recovery
	101 109	LCSD Qual %Recovery Qua
	BÞ	Column



INORGANICS & MISCELLANEOUS



Project Name:RIVERVIEWProject Number:RIVERVIEW

Lab ID: Client ID: Sample Location:	L2013258-0 SWLOA - 03 Not Specifie	3242020						Received:	03/24/20 10:00 03/25/20 Not Specified	0
Sample Depth: Matrix:	Water									
Parameter	Result	Qualifier	Units	RL	MDL	Dilution Factor	Date Prepared	Date Analyzed	Analytical Method	Analyst
General Chemistry - Wes	stborough Lat)								
Cyanide, Reactive	ND		mg/l	1.0	1.0	1	03/27/20 01:11	03/27/20 02:3	0 125,7.3	KF
Sulfide, Reactive	ND		mg/l	1.0	1.0	1	03/27/20 01:11	03/27/20 02:2	5 125,7.3	KF



Serial No:03302017:02

Project Name:RIVERVIEWProject Number:RIVERVIEW

Lab ID: Client ID: Sample Location:	L2013258-0 SWWAL01 · Not Specifie	0324202	20					Received:	03/24/20 10:00 03/25/20 Not Specified)
Sample Depth: Matrix: Parameter	Water	Qualifier	Units	RL	MDL	Dilution Factor	Date Prepared	Date Analyzed	Analytical Method	Analyst
General Chemistry - Wes	stborough Lat	0								
Cyanide, Reactive	ND		mg/l	1.0	1.0	1	03/27/20 01:11	03/27/20 02:30	0 125,7.3	KF
Sulfide, Reactive	ND		mg/l	1.0	1.0	1	03/27/20 01:11	03/27/20 02:25	5 125,7.3	KF



Serial No:03302017:02

Project Name:RIVERVIEWProject Number:RIVERVIEW

Lab ID: Client ID: Sample Location:	L2013258-0 SWWAL02 - Not Specifie	- 0324202	20					eceived: (03/24/20 10:00 03/25/20 Not Specified)
Sample Depth: Matrix:	Water			-	MDI	Dilution Factor	Date Prepared	Date Analyzed	Analytical Method	
Parameter	Result	Qualifier	Units	RL	MDL	T deter	Trepareu	Analyzeu	Methoa	Analyst
General Chemistry - We	stborough Lat	C								
Cyanide, Reactive	ND		mg/l	1.0	1.0	1	03/27/20 01:11	03/27/20 02:30) 125,7.3	KF
Sulfide, Reactive	ND		mg/l	1.0	1.0	1	03/27/20 01:11	03/27/20 02:25	5 125,7.3	KF



Project Name:RIVERVIEWProject Number:RIVERVIEW

Lab ID: Client ID: Sample Location:	L2013258-0 SWLOA01 - Not Specifie	0324202	0					Received:	03/24/20 10:00 03/25/20 Not Specified	0
Sample Depth: Matrix:	Water									
Parameter	Result	Qualifier	Units	RL	MDL	Dilution Factor	Date Prepared	Date Analyzed	Analytical Method	Analyst
General Chemistry - Wes	stborough Lat	2								
Cyanide, Reactive	ND		mg/l	1.0	1.0	1	03/27/20 01:11	03/27/20 02:3	125,7.3	KF
Sulfide, Reactive	ND		mg/l	1.0	1.0	1	03/27/20 01:11	03/27/20 02:2	125,7.3	KF



Project Name:RIVERVIEWProject Number:RIVERVIEW

 Lab Number:
 L2013258

 Report Date:
 03/30/20

Method Blank Analysis Batch Quality Control

Parameter	Result Qualifi	er Units	RL	MDL	Dilution Factor	Date Prepared	Date Analyzed	Analytical Method	Analyst
General Chemistry - W	estborough Lab for s	sample(s): 01	-04 Ba	tch: WC	G1355664-´	1			
Sulfide, Reactive	ND	mg/l	1.0	1.0	1	03/27/20 01:11	03/27/20 02:24	125,7.3	KF
General Chemistry - W	estborough Lab for	sample(s): 01	-04 Ba	tch: WC	G1355665-´	1			
Cyanide, Reactive	ND	mg/l	1.0	1.0	1	03/27/20 01:11	03/27/20 02:30	125,7.3	KF



Lab Control Sample Analysis Batch Quality Control

Project Name:	RIVERVIEW					5	Lab N	Lab Number:	L2013258	
Project Number:	RIVERVIEW						Repor	Report Date:	03/30/20	
Parameter		LCS %Recovery	Qual	LCSD %Recovery	Qual	%Recovery Limits	RPD	Qual	Qual RPD Limits	
General Chemistry -	General Chemistry - Westborough Lab Associated sample(s): 01-04 Batch: WG1355664-2	ciated sample(s):	01-04	Batch: WG13556	64-2					
Sulfide, Reactive		115				60-125			25	
General Chemistry -	General Chemistry - Westborough Lab Associated sample(s): 01-04 Batch: WG1355665-2	ciated sample(s):	01-04	Batch: WG13556	65-2					

Cyanide, Reactive

80

ï

30-125

ï

25



	Lab Duplicate Analysis Batch Quality Control
Report Date:	Lab Number:
03/30/20	L2013258

Project Name:RIVERVIEWProject Number:RIVERVIEW

Parameter Nati	Native Sample	le Duplicate Sample	• Units	RPD	Qual RPD Limits
General Chemistry - Westborough Lab Associated sample(s): 01-04 QC Batch ID: WG1355664	01-04	QC Batch ID: WG1355664-3	QC Sample:	L2013435-01	4-3 QC Sample: L2013435-01 Client ID: DUP Sample
Sulfide, Reactive	ND	ND	mg/l	NC	25
General Chemistry - Westborough Lab Associated sample(s): 01-04 QC Batch ID: WG1355665-	01-04	QC Batch ID: WG1355665-3	QC Sample:	L2013435-01	-3 QC Sample: L2013435-01 Client ID: DUP Sample
Cyanide, Reactive	ND	ND	mg/l	NC	25

ALPHA



Serial_No:03302017:02 Lab Number: L2013258 Report Date: 03/30/20

Sample Receipt and Container Information

YES

Were project specific reporting limits specified?

		Absent	\prec	3.5		NA	A	Tumble Vessel	L2013258-04X9
HERB-TCLP*(14)		Absent	×	3.5		NA	A	Amber 1000ml unpreserved Extracts	L2013258-04X
REACTS(7),REACTCN(7)		Absent	×	3.5	7	7	A	Amber 1000ml unpreserved	L2013258-04A
		Absent	×	3.5		NA	A	Tumble Vessel	L2013258-03X9
HERB-TCLP*(14)		Absent	×	3.5		NA	A	Amber 1000ml unpreserved Extracts	L2013258-03X
REACTS(7),REACTCN(7)		Absent	×	3.5	7	7	A	Amber 1000ml unpreserved	L2013258-03A
		Absent	×	3.5		NA	A	Tumble Vessel	L2013258-02X9
HERB-TCLP*(14)		Absent	×	3.5		NA	A	Amber 1000ml unpreserved Extracts	L2013258-02X
REACTS(7),REACTCN(7)		Absent	×	3.5	7	7	A	Amber 1000ml unpreserved	L2013258-02A
		Absent	×	3.5		NA	A	Tumble Vessel	L2013258-01X9
HERB-TCLP*(14)		Absent	×	3.5		NA	A	Amber 1000ml unpreserved Extracts	L2013258-01X
REACTS(7),REACTCN(7)		Absent	×	3.5	7	7	A	Amber 1000ml unpreserved	L2013258-01A
Analysis(*)	Frozen Date/Time	Pres Seal	Pres	Temp deg C	Final pH	Initial pH	Cooler	ormation Container Type	Container Information Container ID Contai
								Absent	A
								Custody Seal	Cooler
								ation	Cooler Information



Project Name: RIVERVIEW

Project Number: RIVERVIEW

Lab Number: L2013258

Report Date: 03/30/20

GLOSSARY

Acronyms

Acionyms	
DL	- Detection Limit: This value represents the level to which target analyte concentrations are reported as estimated values, when those target analyte concentrations are quantified below the limit of quantitation (LOQ). The DL includes any adjustments from dilutions, concentrations or moisture content, where applicable. (DoD report formats only.)
EDL	- Estimated Detection Limit: This value represents the level to which target analyte concentrations are reported as estimated values, when those target analyte concentrations are quantified below the reporting limit (RL). The EDL includes any adjustments from dilutions, concentrations or moisture content, where applicable. The use of EDLs is specific to the analysis of PAHs using Solid-Phase Microextraction (SPME).
EMPC	- Estimated Maximum Possible Concentration: The concentration that results from the signal present at the retention time of an analyte when the ions meet all of the identification criteria except the ion abundance ratio criteria. An EMPC is a worst-case estimate of the concentration.
EPA	- Environmental Protection Agency.
LCS	- Laboratory Control Sample: A sample matrix, free from the analytes of interest, spiked with verified known amounts of analytes or a material containing known and verified amounts of analytes.
LCSD	- Laboratory Control Sample Duplicate: Refer to LCS.
LFB	- Laboratory Fortified Blank: A sample matrix, free from the analytes of interest, spiked with verified known amounts of analytes or a material containing known and verified amounts of analytes.
LOD	- Limit of Detection: This value represents the level to which a target analyte can reliably be detected for a specific analyte in a specific matrix by a specific method. The LOD includes any adjustments from dilutions, concentrations or moisture content, where applicable. (DoD report formats only.)
LOQ	- Limit of Quantitation: The value at which an instrument can accurately measure an analyte at a specific concentration. The LOQ includes any adjustments from dilutions, concentrations or moisture content, where applicable. (DoD report formats only.)
	Limit of Quantitation: The value at which an instrument can accurately measure an analyte at a specific concentration. The LOQ includes any adjustments from dilutions, concentrations or moisture content, where applicable. (DoD report formats only.)
MDL	- Method Detection Limit: This value represents the level to which target analyte concentrations are reported as estimated values, when those target analyte concentrations are quantified below the reporting limit (RL). The MDL includes any adjustments from dilutions, concentrations or moisture content, where applicable.
MS	- Matrix Spike Sample: A sample prepared by adding a known mass of target analyte to a specified amount of matrix sample for which an independent estimate of target analyte concentration is available. For Method 332.0, the spike recovery is calculated using the native concentration, including estimated values.
MSD	- Matrix Spike Sample Duplicate: Refer to MS.
NA	- Not Applicable.
	 Not Calculated: Term is utilized when one or more of the results utilized in the calculation are non-detect at the parameter's reporting unit. N-Nitrosodiphenylamine/Diphenylamine.
NDFA/DFA NI	
NP	- Not Ignitable.
	- Non-Plastic: Term is utilized for the analysis of Atterberg Limits in soil.
RL	- Reporting Limit: The value at which an instrument can accurately measure an analyte at a specific concentration. The RL includes any adjustments from dilutions, concentrations or moisture content, where applicable.
RPD	- Relative Percent Difference: The results from matrix and/or matrix spike duplicates are primarily designed to assess the precision of analytical results in a given matrix and are expressed as relative percent difference (RPD). Values which are less than five times the reporting limit for any individual parameter are evaluated by utilizing the absolute difference between the values; although the RPD value will be provided in the report.
SRM	- Standard Reference Material: A reference sample of a known or certified value that is of the same or similar matrix as the associated field samples.
STLP	- Semi-dynamic Tank Leaching Procedure per EPA Method 1315.
TEF	- Toxic Equivalency Factors: The values assigned to each dioxin and furan to evaluate their toxicity relative to 2,3,7,8-TCDD.
TEQ	- Toxic Equivalent: The measure of a sample's toxicity derived by multiplying each dioxin and furan by its corresponding TEF and then summing the resulting values.
TIC	- Tentatively Identified Compound: A compound that has been identified to be present and is not part of the target compound list (TCL) for the method and/or program. All TICs are qualitatively identified and reported as estimated concentrations.
Footnotes	

Footnotes

Report Format: DU Report with 'J' Qualifiers



Project Name: RIVERVIEW

Project Number: RIVERVIEW

Lab Number: L2013258 Report Date: 03/30/20

1

- The reference for this analyte should be considered modified since this analyte is absent from the target analyte list of the original method.

Terms

Analytical Method: Both the document from which the method originates and the analytical reference method. (Example: EPA 8260B is shown as 1,8260B.) The codes for the reference method documents are provided in the References section of the Addendum. Difference: With respect to Total Oxidizable Precursor (TOP) Assay analysis, the difference is defined as the Post-Treatment value minus the Pre-Treatment value.

Final pH: As it pertains to Sample Receipt & Container Information section of the report, Final pH reflects pH of container determined after adjustment at the laboratory, if applicable. If no adjustment required, value reflects Initial pH.

Frozen Date/Time: With respect to Volatile Organics in soil, Frozen Date/Time reflects the date/time at which associated Reagent Waterpreserved vials were initially frozen. Note: If frozen date/time is beyond 48 hours from sample collection, value will be reflected in 'bold'. Initial pH: As it pertains to Sample Receipt & Container Information section of the report, Initial pH reflects pH of container determined upon receipt, if applicable.

PAH Total: With respect to Alkylated PAH analyses, the 'PAHs, Total' result is defined as the summation of results for all or a subset of the following compounds: Naphthalene, C1-C4 Naphthalenes, 2-Methylnaphthalene, 1-Methylnaphthalene, Biphenyl, Acenaphthylene, Acenaphthene, Fluorene, C1-C3 Fluorenes, Phenanthrene, C1-C4 Phenanthrenes/Anthracenes, Anthracene, Fluoranthene, Pyrene, C1-C4 Fluoranthenes/Pyrenes, Benz(a)anthracene, Chrysene, C1-C4 Chrysenes, Benzo(b)fluoranthene, Benzo(j)+(k)fluoranthene, Benzo(e)pyrene, Benzo(a)pyrene, Perylene, Indeno(1,2,3-cd)pyrene, Dibenz(ah)+(ac)anthracene, Benzo(g,h,i)perylene. If a 'Total' result is requested, the results of its individual components will also be reported.

PFAS Total: With respect to PFAS analyses, the 'PFAS, Total (5)' result is defined as the summation of results for: PFHpA, PFHxS, PFOA, PFNA and PFOS. If a 'Total' result is requested, the results of its individual components will also be reported.

The target compound Chlordane (CAS No. 57-74-9) is reported for GC ECD analyses. Per EPA,this compound "refers to a mixture of chlordane isomers, other chlorinated hydrocarbons and numerous other components." (Reference: USEPA Toxicological Review of Chlordane, In Support of Summary Information on the Integrated Risk Information System (IRIS), December 1997.)

Total: With respect to Organic analyses, a 'Total' result is defined as the summation of results for individual isomers or Aroclors. If a 'Total' result is requested, the results of its individual components will also be reported. This is applicable to 'Total' results for methods 8260, 8081 and 8082.

Data Qualifiers

- A Spectra identified as "Aldol Condensates" are byproducts of the extraction/concentration procedures when acetone is introduced in the process.
- B The analyte was detected above the reporting limit in the associated method blank. Flag only applies to associated field samples that have detectable concentrations of the analyte at less than ten times (10x) the concentration found in the blank. For MCP-related projects, flag only applies to associated field samples that have detectable concentrations of the analyte at less than ten times (10x) the concentrations of the analyte at less than ten times (10x) the concentrations of the analyte at less than ten times (10x) the concentration found in the blank. For DOD-related projects, flag only applies to associated field samples that have detectable concentrations of the analyte at less than ten times (10x) the concentration found in the blank. For DOD-related projects, flag only applies to associated field samples that have detectable concentrations of the analyte at less than ten times (10x) the concentration found in the blank. For NJ-related projects, flag only applies to associated field samples that have detectable concentrations of the analyte applies to associated field samples that have detectable concentrations of the analyte applies to associated field samples that have detectable concentrations of the analyte above the reporting limit. For NJ-related projects (excluding Air), flag only applies to associated field samples that have detectable concentrations of the analyte, which was detected above the reporting limit in the associated method blank or above five times the reporting limit for common lab contaminants (Phthalates, Acetone, Methylene Chloride, 2-Butanone).
- C Co-elution: The target analyte co-elutes with a known lab standard (i.e. surrogate, internal standards, etc.) for co-extracted analyses.
- **D** Concentration of analyte was quantified from diluted analysis. Flag only applies to field samples that have detectable concentrations of the analyte.
- E Concentration of analyte exceeds the range of the calibration curve and/or linear range of the instrument.
- G The concentration may be biased high due to matrix interferences (i.e, co-elution) with non-target compound(s). The result should be considered estimated.
- H The analysis of pH was performed beyond the regulatory-required holding time of 15 minutes from the time of sample collection.
- I The lower value for the two columns has been reported due to obvious interference.
- J Estimated value. The Target analyte concentration is below the quantitation limit (RL), but above the Method Detection Limit (MDL) or Estimated Detection Limit (EDL) for SPME-related analyses. This represents an estimated concentration for Tentatively Identified Compounds (TICs).
- M Reporting Limit (RL) exceeds the MCP CAM Reporting Limit for this analyte.
- ND Not detected at the method detection limit (MDL) for the sample, or estimated detection limit (EDL) for SPME-related analyses.
- NJ Presumptive evidence of compound. This represents an estimated concentration for Tentatively Identified Compounds (TICs), where the identification is based on a mass spectral library search.
- **P** The RPD between the results for the two columns exceeds the method-specified criteria.
- Q The quality control sample exceeds the associated acceptance criteria. For DOD-related projects, LCS and/or Continuing Calibration

Report Format: DU Report with 'J' Qualifiers



Serial_No:03302017:02

Project Name:RIVERVIEWLab Number:L2013258Project Number:RIVERVIEWReport Date:03/30/20

Data Qualifiers

Standard exceedences are also qualified on all associated sample results. Note: This flag is not applicable for matrix spike recoveries when the sample concentration is greater than 4x the spike added or for batch duplicate RPD when the sample concentrations are less than 5x the RL. (Metals only.)

- **R** Analytical results are from sample re-analysis.
- **RE** Analytical results are from sample re-extraction.
- **S** Analytical results are from modified screening analysis.

Report Format: DU Report with 'J' Qualifiers



Project Name: RIVERVIEW
Project Number: RIVERVIEW

 Lab Number:
 L2013258

 Report Date:
 03/30/20

REFERENCES

- 1 Test Methods for Evaluating Solid Waste: Physical/Chemical Methods. EPA SW-846. Third Edition. Updates I - IV, 2007.
- 125 Test Methods for Evaluating Solid Waste: Physical/Chemical Methods. EPA SW-846. Third Edition. Updates IIIA, April 1998.

LIMITATION OF LIABILITIES

Alpha Analytical performs services with reasonable care and diligence normal to the analytical testing laboratory industry. In the event of an error, the sole and exclusive responsibility of Alpha Analytical shall be to re-perform the work at it's own expense. In no event shall Alpha Analytical be held liable for any incidental, consequential or special damages, including but not limited to, damages in any way connected with the use of, interpretation of, information or analysis provided by Alpha Analytical.

We strongly urge our clients to comply with EPA protocol regarding sample volume, preservation, cooling, containers, sampling procedures, holding time and splitting of samples in the field.



Certification Information

The following analytes are not included in our Primary NELAP Scope of Accreditation:

Westborough Facility

EPA 624/624.1: m/p-xylene, o-xylene
EPA 8260C: NPW: 1,2,4,5-Tetramethylbenzene; 4-Ethyltoluene, Azobenzene; SCM: Iodomethane (methyl iodide), 1,2,4,5-Tetramethylbenzene; 4-Ethyltoluene.
EPA 8270D: NPW: Dimethylnaphthalene,1,4-Diphenylhydrazine; SCM: Dimethylnaphthalene,1,4-Diphenylhydrazine.
SM4500: NPW: Amenable Cyanide; SCM: Total Phosphorus, TKN, NO2, NO3.
Mansfield Facility
SM 2540D: TSS
EPA 8082A: NPW: PCB: 1, 5, 31, 87,101, 110, 141, 151, 153, 180, 183, 187.
EPA TO-15: Halothane, 2,4,4-Trimethyl-2-pentene, 2,4,4-Trimethyl-1-pentene, Thiophene, 2-Methylthiophene, 3-Methylthiophene, 1,2,3-Trimethylbenzene, Indan, Indene, 1,2,4,5-Tetramethylbenzene, Benzothiophene, 1-Methylnaphthalene.
EPA 3C Fixed gases

Biological Tissue Matrix: EPA 3050B

The following analytes are included in our Massachusetts DEP Scope of Accreditation

Westborough Facility:

Drinking Water

EPA 300.0: Chloride, Nitrate-N, Fluoride, Sulfate; EPA 353.2: Nitrate-N, Nitrite-N; SM4500NO3-F: Nitrate-N, Nitrite-N; SM4500F-C, SM4500CN-CE, EPA 180.1, SM2130B, SM4500CI-D, SM2320B, SM2540C, SM4500H-B, SM4500NO2-B EPA 332: Perchlorate; EPA 524.2: THMs and VOCs; EPA 504.1: EDB, DBCP. Microbiology: SM9215B; SM9223-P/A, SM9223B-Colilert-QT,SM9222D.

Non-Potable Water

SM4500H,B, EPA 120.1, SM2510B, SM2540C, SM2320B, SM4500CL-E, SM4500F-BC, SM4500NH3-BH: Ammonia-N and Kjeldahl-N, EPA 350.1: Ammonia-N, LACHAT 10-107-06-1-B: Ammonia-N, EPA 351.1, SM4500NO3-F, EPA 353.2: Nitrate-N, SM4500P-E, SM4500P-B, E, SM4500SO4-E, SM5220D, EPA 410.4, SM5210B, SM5310C, SM4500CL-D, EPA 1664, EPA 420.1, SM4500-CN-CE, SM2540D, EPA 300: Chloride, Sulfate, Nitrate. EPA 624.1: Volatile Halocarbons & Aromatics,

EPA 608.3: Chlordane, Toxaphene, Aldrin, alpha-BHC, beta-BHC, gamma-BHC, delta-BHC, Dieldrin, DDD, DDE, DDT, Endosulfan I, Endosulfan II, Endosulfan sulfate, Endrin, Endrin Aldehyde, Heptachlor, Heptachlor Epoxide, PCBs **EPA 625.1**: SVOC (Acid/Base/Neutral Extractables), **EPA 600/4-81-045**: PCB-Oil.

Microbiology: SM9223B-Colilert-QT; Enterolert-QT, SM9221E, EPA 1600, EPA 1603.

Mansfield Facility:

Drinking Water

EPA 200.7: Al, Ba, Cd, Cr, Cu, Fe, Mn, Ni, Na, Ag, Ca, Zn. EPA 200.8: Al, Sb, As, Ba, Be, Cd, Cr, Cu, Pb, Mn, Ni, Se, Ag, TL, Zn. EPA 245.1 Hg. EPA 522.


Non-Potable Water

EPA 200.7: Al, Sb, As, Be, Cd, Ca, Cr, Co, Cu, Fe, Pb, Mg, Mn, Mo, Ni, K, Se, Ag, Na, Sr, TL, Ti, V, Zn. **EPA 200.8:** Al, Sb, As, Be, Cd, Cr, Cu, Fe, Pb, Mn, Ni, K, Se, Ag, Na, TL, Zn. **EPA 245.1** Hg. **SM2340B**

For a complete listing of analytes and methods, please contact your Alpha Project Manager.

Serial_	
_No:033020	
17:02	

Standard 5 day X None Required	Turnaround Time Report S			3/24/20 tete X	3/24/20 te:se X	3/24/20 10.00, X	3/24/20 10:00 X	DATE COLLECTED COLLECTED S A R G		Riverview Matrix Codes: AQ - Aqui NQ - Non-	PROJECT REFERENCE	PHONE	1.000	ADDRESS:		PARADIGM	
None Required	Report Supplements			SWLOA01 - 03242020	SWWAL02 - 03242020	SWWAL01 - 03242020	SWLOA - 03242020	SAMPLE IDENTIFIER		Aqueous Liquid	reporting@paradigmenv.com	585-647-2530	Rochester STATE: NY ZIP	179 Lake Avenue	Paradigm Environmental	REPORT TO:	2
Sampled By				AQ 1 XX	AQ 1 X X	AQ 1 X X		× - ガ + > z		WA - Water DW - WG - Groundwater WW -	ATTN:	PHONE	14608 CITY:	ADDRESS:	CLIENT:	BURN AND SAL THE STORE	CHAIN OF CUSTODY
Date/Time									REQUESTED ANALYSIS	DW - Drinking Water SO - Soil WW - Wastewater SL - Sludge	accpay@paradigmenv.com		STATE: ZIP:		Same	INVOICE TO:	ODY
112 mars								REMARKS		SD - Solid WP - Wipe PT - Paint CK - Caulk		Email:	Results by 3 PM		LAB PROJECT ID		I
								PARADIGM LAB SAMPLE NUMBER		OL - Oli AR - Air						VII-SEE	1



Page 27 of 27

Other

Other

Rush 1 day Rush 2 day Rush 3 day 10 day

Batch QC

Category A Category B



Client:	<u>Inventum Engineering, P.(</u>	۲ <u>الل</u>		
Project Reference:	Riverview			
Sample Identifier:	SS.WAL.01.03242020			
Lab Sample ID:	201336-01		Date Sampled:	3/24/2020
Matrix:	Sludge		Date Received:	3/26/2020
<u>Flash Point</u>				
<u>Analyte</u>	<u>Result</u>	<u>Units</u>	Qualifier	Date Analyzed

Analyte	<u>Mesuit</u>	<u>omts</u>	<u>Quaimer</u>	<u>Date Analyzeu</u>
Flash Point, Celsius	>70.0	С		3/28/2020

Method Reference(s): EPA 1010A



Client:	Inventum I	Engineering	<u>, P.C.</u>				
Project Reference:	Riverview						
Sample Identifier:	SS.WAL.01	.03242020					
Lab Sample ID:	201336-01	1		Dat	e Sampled:	3/24/2020	
Matrix:	Sludge			Dat	e Received:	3/26/2020	
<u>PCBs</u>							
Analyte		<u>Result</u>	<u>Units</u>		Qualifier	Date Analy	yzed
PCB-1016		< 0.0357	mg/Kg			3/28/2020	10:26
PCB-1221		< 0.0357	mg/Kg			3/28/2020	10:26
PCB-1232		< 0.0357	mg/Kg			3/28/2020	10:26
PCB-1242		< 0.0357	mg/Kg			3/28/2020	10:26
PCB-1248		< 0.0357	mg/Kg			3/28/2020	10:26
PCB-1254		< 0.0357	mg/Kg			3/28/2020	10:26
PCB-1260		< 0.0357	mg/Kg			3/28/2020	10:26
PCB-1262		< 0.0357	mg/Kg			3/28/2020	10:26
PCB-1268		< 0.0357	mg/Kg			3/28/2020	10:26
Surrogate		Perc	ent Recovery	<u>Limits</u>	<u>Outliers</u>	Date Analy	zed
Tetrachloro-m-xylene	1		10.2	18.2 - 85.6	*	3/28/2020	10:26
Method Referen	nce(s): EPA	8082A 3546					
Preparation Da		/2020					



Client:	<u>Inventum Engineering, P.C.</u>		
Project Reference:	Riverview		
Sample Identifier:	SS.WAL.01.03242020		
Lab Sample ID:	201336-01	Date Sampled:	3/24/2020
Matrix:	Sludge	Date Received:	3/26/2020

Semi-Volatile Organics (Acid/Base Neutrals)

Analyte	<u>Result</u>	<u>Units</u>	Qualifier	Date Analyzed
1,1-Biphenyl	< 3840	ug/Kg		3/30/2020 15:52
1,2,4,5-Tetrachlorobenzene	< 3840	ug/Kg		3/30/2020 15:52
1,2,4-Trichlorobenzene	< 3840	ug/Kg		3/30/2020 15:52
1,2-Dichlorobenzene	< 3840	ug/Kg		3/30/2020 15:52
1,3-Dichlorobenzene	< 3840	ug/Kg		3/30/2020 15:52
1,4-Dichlorobenzene	< 3840	ug/Kg		3/30/2020 15:52
2,2-Oxybis (1-chloropropane)	< 3840	ug/Kg		3/30/2020 15:52
2,3,4,6-Tetrachlorophenol	< 3840	ug/Kg		3/30/2020 15:52
2,4,5-Trichlorophenol	< 3840	ug/Kg		3/30/2020 15:52
2,4,6-Trichlorophenol	< 3840	ug/Kg		3/30/2020 15:52
2,4-Dichlorophenol	< 3840	ug/Kg		3/30/2020 15:52
2,4-Dimethylphenol	< 3840	ug/Kg		3/30/2020 15:52
2,4-Dinitrophenol	< 15400	ug/Kg		3/30/2020 15:52
2,4-Dinitrotoluene	< 3840	ug/Kg		3/30/2020 15:52
2,6-Dinitrotoluene	< 3840	ug/Kg		3/30/2020 15:52
2-Chloronaphthalene	< 3840	ug/Kg		3/30/2020 15:52
2-Chlorophenol	< 3840	ug/Kg		3/30/2020 15:52
2-Methylnapthalene	< 3840	ug/Kg		3/30/2020 15:52
2-Methylphenol	< 3840	ug/Kg		3/30/2020 15:52
2-Nitroaniline	< 3840	ug/Kg		3/30/2020 15:52
2-Nitrophenol	< 3840	ug/Kg		3/30/2020 15:52
3&4-Methylphenol	< 3840	ug/Kg		3/30/2020 15:52
3,3'-Dichlorobenzidine	< 3840	ug/Kg		3/30/2020 15:52



Client:	<u>Inventum En</u>	<u>gineering, P</u>	<u>C.</u>			
Project Reference:	Riverview					
Sample Identifier: Lab Sample ID: Matrix:	SS.WAL.01.0 201336-01 Sludge	3242020		Date Sampled: Date Received:	3/24/2020 3/26/2020	
3-Nitroaniline		< 3840	ug/Kg		3/30/2020	15:52
4,6-Dinitro-2-methylp	ohenol	< 7680	ug/Kg		3/30/2020	15:52
4-Bromophenyl pheny	yl ether	< 3840	ug/Kg		3/30/2020	15:52
4-Chloro-3-methylph	enol	< 3840	ug/Kg		3/30/2020	15:52
4-Chloroaniline		< 3840	ug/Kg		3/30/2020	15:52
4-Chlorophenyl pheny	yl ether	< 3840	ug/Kg		3/30/2020	15:52
4-Nitroaniline		< 3840	ug/Kg		3/30/2020	15:52
4-Nitrophenol		< 3840	ug/Kg		3/30/2020	15:52
Acenaphthene		< 3840	ug/Kg		3/30/2020	15:52
Acenaphthylene		13300	ug/Kg		3/30/2020	15:52
Acetophenone		< 3840	ug/Kg		3/30/2020	15:52
Anthracene		6000	ug/Kg		3/30/2020	15:52
Atrazine		< 3840	ug/Kg		3/30/2020	15:52
Benzaldehyde		< 3840	ug/Kg		3/30/2020	15:52
Benzo (a) anthracene		23200	ug/Kg		3/30/2020	15:52
Benzo (a) pyrene		38700	ug/Kg		3/30/2020	15:52
Benzo (b) fluoranther	ne	54900	ug/Kg		3/30/2020	15:52
Benzo (g,h,i) perylene	,	33600	ug/Kg		3/30/2020	15:52
Benzo (k) fluoranther	ie	25900	ug/Kg		3/30/2020	15:52
Bis (2-chloroethoxy)	methane	< 3840	ug/Kg		3/30/2020	15:52
Bis (2-chloroethyl) et	her	< 3840	ug/Kg		3/30/2020	15:52
Bis (2-ethylhexyl) pht	halate	< 3840	ug/Kg		3/30/2020	15:52
Butylbenzylphthalate		< 3840	ug/Kg		3/30/2020	15:52
Caprolactam		< 3840	ug/Kg		3/30/2020	15:52
Carbazole		5340	ug/Kg		3/30/2020	15:52



Client:	<u>Inventum En</u>	gineering, F	<u>P.C.</u>			
Project Reference:	Riverview					
Sample Identifier: Lab Sample ID:	SS.WAL.01.0 201336-01	3242020		Date Sampled:	3/24/2020	
Matrix:	Sludge			Date Received:	3/26/2020	
Chrysene		30800	ug/Kg		3/30/2020	15:52
Dibenz (a,h) anthracer	ıe	8920	ug/Kg		3/30/2020	15:52
Dibenzofuran		< 3840	ug/Kg		3/30/2020	15:52
Diethyl phthalate		< 3840	ug/Kg		3/30/2020	15:52
Dimethyl phthalate		< 3840	ug/Kg		3/30/2020	15:52
Di-n-butyl phthalate		< 3840	ug/Kg		3/30/2020	15:52
Di-n-octylphthalate		< 3840	ug/Kg		3/30/2020	15:52
Fluoranthene		36600	ug/Kg		3/30/2020	15:52
Fluorene		2820	ug/Kg	J	3/30/2020	15:52
Hexachlorobenzene		< 3840	ug/Kg		3/30/2020	15:52
Hexachlorobutadiene		< 3840	ug/Kg		3/30/2020	15:52
Hexachlorocyclopenta	diene	< 15400	ug/Kg		3/30/2020	15:52
Hexachloroethane		< 3840	ug/Kg		3/30/2020	15:52
Indeno (1,2,3-cd) pyre	ene	34600	ug/Kg		3/30/2020	15:52
Isophorone		< 3840	ug/Kg		3/30/2020	15:52
Naphthalene		14100	ug/Kg		3/30/2020	15:52
Nitrobenzene		< 3840	ug/Kg		3/30/2020	15:52
N-Nitroso-di-n-propyl	amine	< 3840	ug/Kg		3/30/2020	15:52
N-Nitrosodiphenylami	ne	< 3840	ug/Kg		3/30/2020	15:52
Pentachlorophenol		< 7680	ug/Kg		3/30/2020	15:52
Phenanthrene		14000	ug/Kg		3/30/2020	15:52
Phenol		< 3840	ug/Kg		3/30/2020	15:52
Pyrene		34500	ug/Kg		3/30/2020	15:52



Client:	Invent	um Engine	<u>ering, P.C.</u>				
Project Reference:	Rivervi	iew					
Sample Identifier:	SS.WA	AL.01.03242	020				
Lab Sample ID: 201336-01				Dat	e Sampled:	3/24/2020	
Matrix:	Sludg	e		Dat	e Received:	3/26/2020	
<u>Surrogate</u>			Percent Recovery	<u>Limits</u>	<u>Outliers</u>	Date Analy	yzed
2,4,6-Tribromophenol			NC	39 - 88.1		3/30/2020	15:52
2-Fluorobiphenyl			NC	42.5 - 81.1		3/30/2020	15:52
2-Fluorophenol			NC	39.8 - 77.3		3/30/2020	15:52
Nitrobenzene-d5			NC	40.1 - 77.1		3/30/2020	15:52
Phenol-d5			NC	41.7 - 76.6		3/30/2020	15:52
Terphenyl-d14			NC	41.6 - 96.8		3/30/2020	15:52
Method Referen Preparation Dat Data File:		EPA 8270D EPA 3546 3/28/2020 B45437.D					



Client:	Inventum En	<mark>gineering, F</mark>	<u>P.C.</u>			
Project Reference:	Riverview					
Sample Identifier: Lab Sample ID: Matrix:	SS.WAL.01.0 201336-01 Sludge	3242020		Date Sampled: Date Received:	3/24/2020 3/26/2020	
Volatile Organics						
<u>Analyte</u>		<u>Result</u>	<u>Units</u>	Qualifier	Date Analy	vzed
1,1,1-Trichloroethane		< 960	ug/Kg		4/3/2020	20:58
1,1,2,2-Tetrachloroeth	ane	< 960	ug/Kg		4/3/2020	20:58
1,1,2-Trichloroethane		< 960	ug/Kg		4/3/2020	20:58
1,1-Dichloroethane		< 960	ug/Kg		4/3/2020	20:58
1,1-Dichloroethene		< 960	ug/Kg		4/3/2020	20:58
1,2,3-Trichlorobenzene	<u>5</u>	< 2400	ug/Kg		4/3/2020	20:58
1,2,4-Trichlorobenzene	<u>5</u>	< 2400	ug/Kg		4/3/2020	20:58
1,2-Dibromo-3-Chlorop	propane	< 4800	ug/Kg		4/3/2020	20:58
1,2-Dibromoethane		< 960	ug/Kg		4/3/2020	20:58
1,2-Dichlorobenzene		< 960	ug/Kg		4/3/2020	20:58
1,2-Dichloroethane		< 960	ug/Kg		4/3/2020	20:58
1,2-Dichloropropane		< 960	ug/Kg		4/3/2020	20:58
1,3-Dichlorobenzene		< 960	ug/Kg		4/3/2020	20:58
1,4-Dichlorobenzene		< 960	ug/Kg		4/3/2020	20:58
1,4-Dioxane		< 9600	ug/Kg		4/3/2020	20:58
2-Butanone		< 4800	ug/Kg		4/3/2020	20:58
2-Hexanone		< 2400	ug/Kg		4/3/2020	20:58
4-Methyl-2-pentanone		< 2400	ug/Kg		4/3/2020	20:58
Acetone		< 4800	ug/Kg		4/3/2020	20:58
Benzene		2110	ug/Kg		4/3/2020	20:58
Bromochloromethane		< 2400	ug/Kg		4/3/2020	20:58
Bromodichloromethan	e	< 960	ug/Kg		4/3/2020	20:58
Bromoform		< 2400	ug/Kg		4/3/2020	20:58



Client:	<u>Inventum En</u>	<u>gineering, P.</u>	<u>C.</u>			
Project Reference:	Riverview					
Sample Identifier:	SS.WAL.01.0	3242020				
Lab Sample ID:	201336-01			Date Sampled:	3/24/2020	
Matrix:	Sludge			Date Received:	3/26/2020	
Bromomethane		< 960	ug/Kg		4/3/2020	20:58
Carbon disulfide		< 960	ug/Kg		4/3/2020	20:58
Carbon Tetrachloride		< 960	ug/Kg		4/3/2020	20:58
Chlorobenzene		< 960	ug/Kg		4/3/2020	20:58
Chloroethane		< 960	ug/Kg		4/3/2020	20:58
Chloroform		< 960	ug/Kg		4/3/2020	20:58
Chloromethane		< 960	ug/Kg		4/3/2020	20:58
cis-1,2-Dichloroethene	ġ	< 960	ug/Kg		4/3/2020	20:58
cis-1,3-Dichloroprope	ne	< 960	ug/Kg		4/3/2020	20:58
Cyclohexane		< 4800	ug/Kg		4/3/2020	20:58
Dibromochlorometha	пе	< 960	ug/Kg		4/3/2020	20:58
Dichlorodifluorometh	ane	< 960	ug/Kg		4/3/2020	20:58
Ethylbenzene		2820	ug/Kg		4/3/2020	20:58
Freon 113		< 960	ug/Kg		4/3/2020	20:58
Isopropylbenzene		< 960	ug/Kg		4/3/2020	20:58
m,p-Xylene		7630	ug/Kg		4/3/2020	20:58
Methyl acetate		< 960	ug/Kg		4/3/2020	20:58
Methyl tert-butyl Ethe	r	< 960	ug/Kg		4/3/2020	20:58
Methylcyclohexane		< 960	ug/Kg		4/3/2020	20:58
Methylene chloride		< 2400	ug/Kg		4/3/2020	20:58
o-Xylene		2650	ug/Kg		4/3/2020	20:58
Styrene		< 2400	ug/Kg		4/3/2020	20:58
Tetrachloroethene		< 960	ug/Kg		4/3/2020	20:58
Toluene		1520	ug/Kg		4/3/2020	20:58
trans-1,2-Dichloroeth	ene	< 960	ug/Kg		4/3/2020	20:58



Client:	<u>Inventum Engineering, P.C.</u>						
Project Reference:	Riverview						
Sample Identifier:	SS.WAL.01	.0324202	0				
Lab Sample ID:	201336-01			Dat	e Sampled:	3/24/2020	
Matrix:	Sludge			Dat	e Received:	3/26/2020	
trans-1,3-Dichloropro	opene	< 960	ug/Kg			4/3/2020	20:58
Trichloroethene		< 960	ug/Kg			4/3/2020	20:58
Trichlorofluorometha	ane	< 960	ug/Kg			4/3/2020	20:58
Vinyl chloride		< 960	ug/Kg			4/3/2020	20:58
<u>Surrogate</u>		Pe	ercent Recovery	<u>Limits</u>	<u>Outliers</u>	Date Analy	zed
1,2-Dichloroethane-d	4		108	80.8 - 134		4/3/2020	20:58
4-Bromofluorobenze	ne		97.8	54.9 - 132		4/3/2020	20:58
Pentafluorobenzene			104	85.8 - 114		4/3/2020	20:58
Toluene-D8			100	81 - 117		4/3/2020	20:58
Method Refere		035A H					

Data File:

x69431.D

This sample was not collected following SW846 5035A specifications. Accordingly, any Volatiles soil results that are less than 200 ug/Kg, including Non Detects, may be biased low, per ELAP method 5035 guidance document from 11/15/2012.



Client:	Inventum Eng	gineering, F	<u>P.C.</u>		
Project Reference:	Riverview				
Sample Identifier:	SS.WAL.01.03	3242020			
Lab Sample ID:	201336-01			Date Sampled:	3/24/2020
Matrix:	Sludge			Date Received:	3/26/2020
Paint Filter Test					
<u>Analyte</u>		<u>Result</u>	<u>Units</u>	Qualifier	Date Analyzed
Paint Filter Test		Pass	N/A		3/28/2020

Method Reference(s): EPA 9095B



Client:	<u>Inventum Engineering, P.(</u>			
Project Reference:	Riverview			
Sample Identifier:	SS.WAL.01.03242020			
Lab Sample ID:	201336-01		Date Sampled:	3/24/2020
Matrix:	Sludge		Date Received:	3/26/2020
рH				
<u>Analyte</u>	<u>Result</u>	<u>Units</u>	Qualifier	Date Analyzed
рН	8.01 @ 23.3 C	S.U.		3/30/2020 09:25

Method Reference(s): EPA 9045D



Client:	<u>Inventum Engineering, P.C.</u>		
Project Reference:	Riverview		
Sample Identifier:	SS.WAL.01.03242020		
Lab Sample ID:	201336-01A	Date Sampled:	3/24/2020
Matrix:	TCLP Extract	Date Received:	3/26/2020

TCLP Semi-Volatile Organics

<u>Analyte</u>	Result	<u>Units</u>	Regulatory Limit	<u>Qualifier</u>	Date Anal	yzed
1,4-Dichlorobenzene	< 40.0	ug/L	7500		3/29/2020	15:33
2,4,5-Trichlorophenol	< 40.0	ug/L	400000		3/29/2020	15:33
2,4,6-Trichlorophenol	< 40.0	ug/L	2000		3/29/2020	15:33
2,4-Dinitrotoluene	< 40.0	ug/L	130		3/29/2020	15:33
Cresols (as m,p,o-Cresol)	< 80.0	ug/L	200000		3/29/2020	15:33
Hexachlorobenzene	< 40.0	ug/L	130		3/29/2020	15:33
Hexachlorobutadiene	< 40.0	ug/L	500		3/29/2020	15:33
Hexachloroethane	< 40.0	ug/L	3000		3/29/2020	15:33
Nitrobenzene	< 40.0	ug/L	2000		3/29/2020	15:33
Pentachlorophenol	< 80.0	ug/L	100000		3/29/2020	15:33
Pyridine	< 40.0	ug/L	5000		3/29/2020	15:33
<u>Surrogate</u>	Perce	ent Recovery	Limits	<u>Outliers</u>	Date Analy	zed
2,4,6-Tribromophenol		87.6	61.4 - 115		3/29/2020	15:33
2-Fluorobiphenyl		80.6	38.4 - 101		3/29/2020	15:33
2-Fluorophenol		71.8	12.7 - 105		3/29/2020	15:33
Nitrobenzene-d5		105	57.3 - 100	*	3/29/2020	15:33
Phenol-d5		68.3	10 - 107		3/29/2020	15:33
Terphenyl-d14		89.3	58.1 - 117		3/29/2020	15:33
Method Reference(s):	EPA 8270D EPA 1311 / 3510C					
Preparation Date: Data File:	3/28/2020 B45420.D					



Client:	<u>Inventum Eng</u>	<u>ineering,</u>	<u>P.C.</u>		
Project Reference:	Riverview				
Sample Identifier:	SS.WAL.01.03	242020			
Lab Sample ID:	201336-01A			Date Sampled:	3/24/2020
Matrix:	TCLP Extract			Date Received:	3/26/2020
TCLP Mercury					
<u>Analyte</u>		<u>Result</u>	<u>Units</u>	Regulatory Limit Qualifier	Date Analyzed
Mercury		< 0.00200	mg/L	0.2	4/1/2020 09:48

Method Reference(s):	EPA 7470A
	EPA 1311
Preparation Date:	3/31/2020
Data File:	Hg200401A



Client:	Inventum Engine	ering, F	<u>P.C.</u>				
Project Reference:	Riverview						
Sample Identifier:	SS.WAL.01.03242	2020					
Lab Sample ID:	201336-01A			Date S	Sampled:	3/24/2020	
Matrix:	TCLP Extract			Date l	Received:	3/26/2020	
TCLP Pesticides							
<u>Analyte</u>	R	<u>esult</u>	<u>Units</u>	Regulatory Limit	Qualifier	Date Analy	yzed
Chlordane	< 2.	00	ug/L	30		3/30/2020	12:37
Endrin	< 1.	00	ug/L	20		3/30/2020	12:37
gamma-BHC (Lindane) < 1.	00	ug/L	400		3/30/2020	12:37
Heptachlor	< 1.	00	ug/L	8		3/30/2020	12:37
Heptachlor Epoxide	< 2.	00	ug/L	8		3/30/2020	12:37
Methoxychlor	< 1.	00	ug/L	10000		3/30/2020	12:37
Toxaphene	< 20).0	ug/L	500		3/30/2020	12:37
<u>Surrogate</u>		<u>Percen</u>	<u>t Recovery</u>	<u>Limits</u>	<u>Outliers</u>	Date Analy	zed
Decachlorobiphenyl (2	1)	•	73.6	14.8 - 154		3/30/2020	12:37
Tetrachloro-m-xylene	(1)	1	84.8	32.7 - 101		3/30/2020	12:37
Method Referen	ce(s): EPA 8081B						

Preparation Date:

EPA 1311 / 3510C 3/28/2020



Client:	<u>Inventum Engineering, P.C.</u>		
Project Reference:	Riverview		
Sample Identifier:	SS.WAL.01.03242020		
Lab Sample ID:	201336-01A	Date Sampled:	3/24/2020
Matrix:	TCLP Extract	Date Received:	3/26/2020

TCLP RCRA Metals (ICP)

Preparation Date:

Data File:

3/30/2020

200330B

<u>Analyte</u>	Result	<u>Units</u>	Regulatory Limit Qualifier	Date Analyzed
Arsenic	< 0.500	mg/L	5	3/30/2020 18:26
Barium	0.681	mg/L	100	3/30/2020 18:26
Cadmium	< 0.0250	mg/L	1	3/30/2020 18:26
Chromium	< 0.500	mg/L	5	3/30/2020 18:26
Lead	< 0.500	mg/L	5	3/30/2020 18:26
Selenium	< 0.200	mg/L	1	3/30/2020 18:26
Silver	< 0.500	mg/L	5	3/30/2020 18:26
Method Reference(s):	EPA 6010C EPA 1311 / 3005A			



Client:	Inventum Engineering, P.C.						
Project Reference:	Riverview						
Sample Identifier:	SS.WAL.01.03	242020					
Lab Sample ID:	201336-01A			Date	Sampled:	3/24/2020	
Matrix:	TCLP Extract			Date	Received:	3/26/2020	
TCLP Volatile Org	<u>unics</u>						
<u>Analyte</u>		<u>Result</u>	<u>Units</u>	Regulatory Limit	<u>Qualifier</u>	Date Anal	yzed
1,1-Dichloroethene		< 20.0	ug/L	700		4/3/2020	17:59
1,2-Dichloroethane		< 20.0	ug/L	500		4/3/2020	17:59
2-Butanone		< 100	ug/L	200000		4/3/2020	17:59
Benzene		< 20.0	ug/L	500		4/3/2020	17:59
Carbon Tetrachloride		< 20.0	ug/L	500		4/3/2020	17:59
Chlorobenzene		< 20.0	ug/L	100000		4/3/2020	17:59
Chloroform		< 20.0	ug/L	6000		4/3/2020	17:59
Tetrachloroethene		< 20.0	ug/L	700		4/3/2020	17:59
Trichloroethene		< 20.0	ug/L	500		4/3/2020	17:59
Vinyl chloride		< 20.0	ug/L	200		4/3/2020	17:59
<u>Surrogate</u>		Per	rcent Recovery	<u>Limits</u>	<u>Outliers</u>	Date Analy	zed
1,2-Dichloroethane-d4			110	80.8 - 132		4/3/2020	17:59
4-Bromofluorobenzene	2		104	56.6 - 130		4/3/2020	17:59
Pentafluorobenzene			102	87.4 - 113		4/3/2020	17:59
Toluene-D8			98.3	82.2 - 115		4/3/2020	17:59
Method Reference							
Data File:	EPA 1311 x69423.D						



Client:	<u>Inventum Engineering, P.C.</u>		
Project Reference:	Riverview		
Sample Identifier:	SS.LOA.01.03242020		
Lab Sample ID:	201336-02	Date Sampled:	3/24/2020
Matrix:	Sludge	Date Received:	3/26/2020
<u>Flash Point</u>			
Analyte	Result Un	its Oualifier	Date Analyzed

Analyte	<u>Result</u>	Units	Quaimer	<u>Date Analyzed</u>
Flash Point, Celsius	>70.0	С		3/28/2020

Method Reference(s): EPA 1010A



Client:	Inventum Eng	gineering	<u>, P.C.</u>				
Project Reference:	Riverview						
Sample Identifier:	SS.LOA.01.03	242020					
Lab Sample ID:	201336-02			Date	e Sampled:	3/24/2020	
Matrix:	Sludge			Date	e Received:	3/26/2020	
<u>PCBs</u>							
<u>Analyte</u>		<u>Result</u>	<u>Units</u>		Qualifier	Date Analy	yzed
PCB-1016		< 0.0927	mg/Kg			3/28/2020	10:50
PCB-1221		< 0.0927	mg/Kg			3/28/2020	10:50
PCB-1232		< 0.0927	mg/Kg			3/28/2020	10:50
PCB-1242		< 0.0927	mg/Kg			3/28/2020	10:50
PCB-1248		< 0.0927	mg/Kg			3/28/2020	10:50
PCB-1254		< 0.0927	mg/Kg			3/28/2020	10:50
PCB-1260		< 0.0927	mg/Kg			3/28/2020	10:50
PCB-1262		< 0.0927	mg/Kg			3/28/2020	10:50
PCB-1268		< 0.0927	mg/Kg			3/28/2020	10:50
<u>Surrogate</u>		Perc	cent Recovery	Limits	<u>Outliers</u>	Date Analy	zed
Tetrachloro-m-xylene			53.6	18.2 - 85.6		3/28/2020	10:50
Method Reference							
Preparation Date	EPA 3546 e: 3/27/202						



				Lab Project ID:	201550
Client:	Inventum E	ngineering, I	<u>P.C.</u>		
Project Reference:	Riverview				
Sample Identifier:	SS.LOA.01.0)3242020			
Lab Sample ID:	201336-02			Date Sampled:	3/24/2020
Matrix:	Sludge			Date Received:	3/26/2020
<u>Semi-Volatile Or</u>	ganics (Acid/B	ase Neutrals)		
<u>Analyte</u>		<u>Result</u>	<u>Units</u>	Qualifier	Date Analyzed
1,1-Biphenyl		< 48400	ug/Kg		3/30/2020 16:20
1,2,4,5-Tetrachlorob	enzene	< 48400	ug/Kg		3/30/2020 16:20
1,2,4-Trichlorobenze	ne	< 48400	ug/Kg		3/30/2020 16:20
1,2-Dichlorobenzene		< 48400	ug/Kg		3/30/2020 16:20
1,3-Dichlorobenzene		< 48400	ug/Kg		3/30/2020 16:20
1,4-Dichlorobenzene		< 48400	ug/Kg		3/30/2020 16:20
2,2-Oxybis (1-chloro	propane)	< 48400	ug/Kg		3/30/2020 16:20
2,3,4,6-Tetrachlorop	henol	< 48400	ug/Kg		3/30/2020 16:20
2,4,5-Trichlorophenc	ol	< 48400	ug/Kg		3/30/2020 16:20
2,4,6-Trichlorophenc	ol	< 48400	ug/Kg		3/30/2020 16:20
2,4-Dichlorophenol		< 48400	ug/Kg		3/30/2020 16:20
2,4-Dimethylphenol		< 48400	ug/Kg		3/30/2020 16:20
2,4-Dinitrophenol		< 194000	ug/Kg		3/30/2020 16:20
2,4-Dinitrotoluene		< 48400	ug/Kg		3/30/2020 16:20
2,6-Dinitrotoluene		< 48400	ug/Kg		3/30/2020 16:20
2-Chloronaphthalene	2	< 48400	ug/Kg		3/30/2020 16:20
2-Chlorophenol		< 48400	ug/Kg		3/30/2020 16:20
2-Methylnapthalene		79600	ug/Kg		3/30/2020 16:20
2-Methylphenol		< 48400	ug/Kg		3/30/2020 16:20
2-Nitroaniline		< 48400	ug/Kg		3/30/2020 16:20
2-Nitrophenol		< 48400	ug/Kg		3/30/2020 16:20

 3&4-Methylphenol
 < 48400</td>
 ug/Kg
 3/30/2020
 16:20

 3,3'-Dichlorobenzidine
 < 48400</td>
 ug/Kg
 3/30/2020
 16:20



Client:	<u>Inventum Er</u>	ngineering,	<u>P.C.</u>			
Project Reference:	Riverview					
Sample Identifier:	SS.LOA.01.0	3242020				
Lab Sample ID:	201336-02			Date Sampled:	3/24/2020	
Matrix:	Sludge			Date Received:	3/26/2020	
3-Nitroaniline		< 48400	ug/Kg		3/30/2020	16:20
4,6-Dinitro-2-methylj	phenol	< 96800	ug/Kg		3/30/2020	16:20
4-Bromophenyl phen	yl ether	< 48400	ug/Kg		3/30/2020	16:20
4-Chloro-3-methylph	enol	< 48400	ug/Kg		3/30/2020	16:20
4-Chloroaniline		< 48400	ug/Kg		3/30/2020	16:20
4-Chlorophenyl phen	yl ether	< 48400	ug/Kg		3/30/2020	16:20
4-Nitroaniline		< 48400	ug/Kg		3/30/2020	16:20
4-Nitrophenol		< 48400	ug/Kg		3/30/2020	16:20
Acenaphthene		39700	ug/Kg	J	3/30/2020	16:20
Acenaphthylene		59600	ug/Kg		3/30/2020	16:20
Acetophenone		< 48400	ug/Kg		3/30/2020	16:20
Anthracene		56300	ug/Kg		3/30/2020	16:20
Atrazine		< 48400	ug/Kg		3/30/2020	16:20
Benzaldehyde		< 48400	ug/Kg		3/30/2020	16:20
Benzo (a) anthracene	!	93300	ug/Kg		3/30/2020	16:20
Benzo (a) pyrene		42400	ug/Kg	J	3/30/2020	16:20
Benzo (b) fluoranther	ne	90000	ug/Kg		3/30/2020	16:20
Benzo (g,h,i) perylene	2	32800	ug/Kg	J	3/30/2020	16:20
Benzo (k) fluoranther	ne	64500	ug/Kg		3/30/2020	16:20
Bis (2-chloroethoxy)	methane	< 48400	ug/Kg		3/30/2020	16:20
Bis (2-chloroethyl) et	her	< 48400	ug/Kg		3/30/2020	16:20
Bis (2-ethylhexyl) ph	thalate	< 48400	ug/Kg		3/30/2020	16:20
Butylbenzylphthalate	2	< 48400	ug/Kg		3/30/2020	16:20
Caprolactam		< 48400	ug/Kg		3/30/2020	16:20
Carbazole		< 48400	ug/Kg		3/30/2020	16:20



Client:	<u>Inventum En</u>	gineering, P	<u>P.C.</u>			
Project Reference:	Riverview					
Sample Identifier: Lab Sample ID: Matrix:	SS.LOA.01.03 201336-02 Sludge	3242020		Date Sampled: Date Received:	3/24/2020 3/26/2020	
Chrysene		136000	ug/Kg		3/30/2020	16:20
Dibenz (a,h) anthracer	ie	< 48400	ug/Kg		3/30/2020	16:20
Dibenzofuran		51000	ug/Kg		3/30/2020	16:20
Diethyl phthalate		< 48400	ug/Kg		3/30/2020	16:20
Dimethyl phthalate		< 48400	ug/Kg		3/30/2020	16:20
Di-n-butyl phthalate		< 48400	ug/Kg		3/30/2020	16:20
Di-n-octylphthalate		< 48400	ug/Kg		3/30/2020	16:20
Fluoranthene		233000	ug/Kg		3/30/2020	16:20
Fluorene		90600	ug/Kg		3/30/2020	16:20
Hexachlorobenzene		< 48400	ug/Kg		3/30/2020	16:20
Hexachlorobutadiene		< 48400	ug/Kg		3/30/2020	16:20
Hexachlorocyclopenta	diene	< 194000	ug/Kg		3/30/2020	16:20
Hexachloroethane		< 48400	ug/Kg		3/30/2020	16:20
Indeno (1,2,3-cd) pyre	ne	< 48400	ug/Kg		3/30/2020	16:20
Isophorone		< 48400	ug/Kg		3/30/2020	16:20
Naphthalene		631000	ug/Kg		3/30/2020	16:20
Nitrobenzene		< 48400	ug/Kg		3/30/2020	16:20
N-Nitroso-di-n-propyl	amine	< 48400	ug/Kg		3/30/2020	16:20
N-Nitrosodiphenylami	ne	< 48400	ug/Kg		3/30/2020	16:20
Pentachlorophenol		< 96800	ug/Kg		3/30/2020	16:20
Phenanthrene		225000	ug/Kg		3/30/2020	16:20
Phenol		< 48400	ug/Kg		3/30/2020	16:20
Pyrene		177000	ug/Kg		3/30/2020	16:20



		<u>g, P.C.</u>				
Riverview						
SS.LOA.01	1.03242020					
201336-0	2		Date	e Sampled:	3/24/2020	
Sludge			Date	e Received:	3/26/2020	
	Per	cent Recovery	<u>Limits</u>	<u>Outliers</u>	Date Analy	zed
		NC	39 - 88.1		3/30/2020	16:20
		NC	42.5 - 81.1		3/30/2020	16:20
		NC	39.8 - 77.3		3/30/2020	16:20
		NC	40.1 - 77.1		3/30/2020	16:20
		NC	41.7 - 76.6		3/30/2020	16:20
		NC	41.6 - 96.8		3/30/2020	16:20
EPA : 3/2	3546 8/2020					
	SS.LOA.01 201336-0 Sludge E(s): EPA EPA : 3/2	SS.LOA.01.03242020 201336-02 Sludge Per e(s): EPA 8270D EPA 3546	SS.LOA.01.03242020 201336-02 Sludge Percent Recovery NC NC NC NC NC NC Sludge Percent Recovery NC NC NC NC NC NC NC NC NC NC	SS.LOA.01.03242020 Date 201336-02 Date Sludge Date Percent Recovery Limits NC 39 - 88.1 NC 42.5 - 81.1 NC 39.8 - 77.3 NC 40.1 - 77.1 NC 41.7 - 76.6 NC 41.6 - 96.8 e(s): EPA 8270D EPA 3546 3/28/2020	SS.LOA.01.03242020 201336-02 Sludge Date Sampled: Date Received: Date Received: NC 39 - 88.1 NC 42.5 - 81.1 NC 39.8 - 77.3 NC 40.1 - 77.1 NC 41.7 - 76.6 NC 41.6 - 96.8 EPA 8270D EPA 3546 3/28/2020	SS.LOA.01.03242020 201336-02 Date Sampled: 3/24/2020 Sludge Date Received: 3/26/2020 NC 39 - 88.1 3/30/2020 NC 39.8 - 77.3 3/30/2020 NC 39.8 - 77.3 3/30/2020 NC 40.1 - 77.1 3/30/2020 NC 41.7 - 76.6 3/30/2020 NC 41.6 - 96.8 3/30/2020 State State 3/30/2020 NC 41.6 - 96.8 3/30/2020



Client:	Inventum En	gineering, F	<u>P.C.</u>		
Project Reference:	Riverview				
Sample Identifier: Lab Sample ID: Matrix:	SS.LOA.01.03 201336-02 Sludge	242020		Date Sampled: Date Received:	3/24/2020 3/26/2020
Volatile Organics					
<u>Analyte</u>		<u>Result</u>	<u>Units</u>	Qualifier	Date Analyzed
1,1,1-Trichloroethane		< 6570	ug/Kg		4/3/2020 20:36
1,1,2,2-Tetrachloroeth	ane	< 6570	ug/Kg		4/3/2020 20:36
1,1,2-Trichloroethane		< 6570	ug/Kg		4/3/2020 20:36
1,1-Dichloroethane		< 6570	ug/Kg		4/3/2020 20:36
1,1-Dichloroethene		< 6570	ug/Kg		4/3/2020 20:36
1,2,3-Trichlorobenzene	<u>5</u>	< 16400	ug/Kg		4/3/2020 20:36
1,2,4-Trichlorobenzene	9	< 16400	ug/Kg		4/3/2020 20:36
1,2-Dibromo-3-Chloroj	propane	< 32900	ug/Kg		4/3/2020 20:36
1,2-Dibromoethane		< 6570	ug/Kg		4/3/2020 20:36
1,2-Dichlorobenzene		< 6570	ug/Kg		4/3/2020 20:36
1,2-Dichloroethane		< 6570	ug/Kg		4/3/2020 20:36
1,2-Dichloropropane		< 6570	ug/Kg		4/3/2020 20:36
1,3-Dichlorobenzene		< 6570	ug/Kg		4/3/2020 20:36
1,4-Dichlorobenzene		< 6570	ug/Kg		4/3/2020 20:36
1,4-Dioxane		< 65700	ug/Kg		4/3/2020 20:36
2-Butanone		< 32900	ug/Kg		4/3/2020 20:36
2-Hexanone		< 16400	ug/Kg		4/3/2020 20:36
4-Methyl-2-pentanone		< 16400	ug/Kg		4/3/2020 20:36
Acetone		< 32900	ug/Kg		4/3/2020 20:36
Benzene		146000	ug/Kg		4/3/2020 20:36
Bromochloromethane		< 16400	ug/Kg		4/3/2020 20:36
Bromodichloromethan	e	< 6570	ug/Kg		4/3/2020 20:36
Bromoform		< 16400	ug/Kg		4/3/2020 20:36



Client:	<u>Inventum En</u>	gineering, l	<u>P.C.</u>			
Project Reference:	Riverview					
Sample Identifier:	SS.LOA.01.03	3242020				
Lab Sample ID:	201336-02			Date Sampled:	3/24/2020	
Matrix:	Sludge			Date Received:	3/26/2020	
Bromomethane		< 6570	ug/Kg		4/3/2020	20:36
Carbon disulfide		< 6570	ug/Kg		4/3/2020	20:36
Carbon Tetrachloride		< 6570	ug/Kg		4/3/2020	20:36
Chlorobenzene		< 6570	ug/Kg		4/3/2020	20:36
Chloroethane		< 6570	ug/Kg		4/3/2020	20:36
Chloroform		< 6570	ug/Kg		4/3/2020	20:36
Chloromethane		< 6570	ug/Kg		4/3/2020	20:36
cis-1,2-Dichloroethen	e	< 6570	ug/Kg		4/3/2020	20:36
cis-1,3-Dichloroprope	ene	< 6570	ug/Kg		4/3/2020	20:36
Cyclohexane		< 32900	ug/Kg		4/3/2020	20:36
Dibromochlorometha	ne	< 6570	ug/Kg		4/3/2020	20:36
Dichlorodifluorometh	ane	< 6570	ug/Kg		4/3/2020	20:36
Ethylbenzene		82900	ug/Kg		4/3/2020	20:36
Freon 113		< 6570	ug/Kg		4/3/2020	20:36
Isopropylbenzene		< 6570	ug/Kg		4/3/2020	20:36
m,p-Xylene		69600	ug/Kg		4/3/2020	20:36
Methyl acetate		< 6570	ug/Kg		4/3/2020	20:36
Methyl tert-butyl Ethe	er	< 6570	ug/Kg		4/3/2020	20:36
Methylcyclohexane		< 6570	ug/Kg		4/3/2020	20:36
Methylene chloride		< 16400	ug/Kg		4/3/2020	20:36
o-Xylene		18800	ug/Kg		4/3/2020	20:36
Styrene		< 16400	ug/Kg		4/3/2020	20:36
Tetrachloroethene		< 6570	ug/Kg		4/3/2020	20:36
Toluene		75200	ug/Kg		4/3/2020	20:36
trans-1,2-Dichloroeth	ene	< 6570	ug/Kg		4/3/2020	20:36



Client:	<u>Inventur</u>	n Engineering	<u>g. P.C.</u>				
Project Reference:	Riverview	v					
Sample Identifier:	SS.LOA.	01.03242020					
Lab Sample ID:	201336	-02		Dat	e Sampled:	3/24/2020	
Matrix:	Sludge			Dat	e Received:	3/26/2020	
trans-1,3-Dichloropro	pene	< 6570	ug/Kg			4/3/2020	20:36
Trichloroethene		< 6570	ug/Kg			4/3/2020	20:36
Trichlorofluorometha	ne	< 6570	ug/Kg			4/3/2020	20:36
Vinyl chloride		< 6570	ug/Kg			4/3/2020	20:36
<u>Surrogate</u>		<u>Per</u>	cent Recovery	<u>Limits</u>	<u>Outliers</u>	Date Analy	zed
1,2-Dichloroethane-d	4		113	80.8 - 134		4/3/2020	20:36
4-Bromofluorobenzer	ne		98.4	54.9 - 132		4/3/2020	20:36
Pentafluorobenzene			100	85.8 - 114		4/3/2020	20:36
Toluene-D8			96.6	81 - 117		4/3/2020	20:36
Method Referen		PA 8260C PA 5035A H					
Data File:		69430.D					

This sample was not collected following SW846 5035A specifications. Accordingly, any Volatiles soil results that are less than 200 ug/Kg, including Non Detects, may be biased low, per ELAP method 5035 guidance document from 11/15/2012.



Client:	<u>Inventum En</u>	<mark>gineering, F</mark>	<u>P.C.</u>		
Project Reference:	Riverview				
Sample Identifier:	SS.LOA.01.03	242020			
Lab Sample ID:	201336-02			Date Sampled:	3/24/2020
Matrix:	Sludge			Date Received:	3/26/2020
Paint Filter Test					
<u>Analyte</u>		<u>Result</u>	<u>Units</u>	Qualifier	Date Analyzed
Paint Filter Test		Fail	N/A		3/30/2020

Method Reference(s): EPA 9095B



Client:	<u>Inventum Engineering, P.C</u>	<u>u</u>		
Project Reference:	Riverview			
Sample Identifier:	SS.LOA.01.03242020			
Lab Sample ID:	201336-02	Dat	te Sampled:	3/24/2020
Matrix:	Sludge	Dat	te Received:	3/26/2020
рH				
<u>Analyte</u>	<u>Result</u>	<u>Units</u>	Qualifier	Date Analyzed
pH	7.15 @ 23.1 C	S.U.		3/30/2020 09:26

Method Reference(s): EPA 9045D



Client:	<u>Inventum Engineering, P.C.</u>		
Project Reference:	Riverview		
Sample Identifier:	SS.LOA.01.03242020		
Lab Sample ID:	201336-02A	Date Sampled:	3/24/2020
Matrix:	TCLP Extract	Date Received:	3/26/2020

TCLP Semi-Volatile Organics

<u>Analyte</u>	Result	<u>Units</u>	Regulatory Limit	Qualifier	Date Analy	vzed
1,4-Dichlorobenzene	< 40.0	ug/L	7500		3/29/2020	16:02
2,4,5-Trichlorophenol	< 40.0	ug/L	400000		3/29/2020	16:02
2,4,6-Trichlorophenol	< 40.0	ug/L	2000		3/29/2020	16:02
2,4-Dinitrotoluene	< 40.0	ug/L	130		3/29/2020	16:02
Cresols (as m,p,o-Cresol)	< 80.0	ug/L	200000		3/29/2020	16:02
Hexachlorobenzene	< 40.0	ug/L	130		3/29/2020	16:02
Hexachlorobutadiene	< 40.0	ug/L	500		3/29/2020	16:02
Hexachloroethane	< 40.0	ug/L	3000		3/29/2020	16:02
Nitrobenzene	< 40.0	ug/L	2000		3/29/2020	16:02
Pentachlorophenol	< 80.0	ug/L	100000		3/29/2020	16:02
Pyridine	< 40.0	ug/L	5000		3/29/2020	16:02
<u>Surrogate</u>	Perce	ent Recovery	Limits	<u>Outliers</u>	Date Analy	zed
2,4,6-Tribromophenol		91.1	61.4 - 115		3/29/2020	16:02
2-Fluorobiphenyl		95.3	38.4 - 101		3/29/2020	16:02
2-Fluorophenol		73.0	12.7 - 105		3/29/2020	16:02
Nitrobenzene-d5		85.0	57.3 - 100		3/29/2020	16:02
Phenol-d5		67.3	10 - 107		3/29/2020	16:02
Terphenyl-d14		87.7	58.1 - 117		3/29/2020	16:02
Method Reference(s):	EPA 8270D EPA 1311 / 3510C					
Preparation Date: Data File:	3/28/2020 B45421.D					



Client:	<u>Inventum Eng</u>	gineering,	<u>P.C.</u>		
Project Reference:	Riverview				
Sample Identifier:	SS.LOA.01.03	242020			
Lab Sample ID:	201336-02A			Date Sampled:	3/24/2020
Matrix:	TCLP Extract			Date Received:	3/26/2020
TCLP Mercury					
<u>Analyte</u>		<u>Result</u>	<u>Units</u>	Regulatory Limit Qualifier	Date Analyzed
Mercury		< 0.00200	mg/L	0.2	4/1/2020 09:50

Method Reference(s):	EPA 7470A
	EPA 1311
Preparation Date:	3/31/2020
Data File:	Hg200401A



Client:	Inventum Engine	<u>eering,</u>	<u>P.C.</u>				
Project Reference:	Riverview						
Sample Identifier:	SS.LOA.01.03242	2020					
Lab Sample ID:	201336-02A			Date S	Sampled:	3/24/2020	
Matrix:	TCLP Extract			Date l	Received:	3/26/2020	
TCLP Pesticides							
<u>Analyte</u>	I	Result	<u>Units</u>	Regulatory Limit	Qualifier	Date Analy	yzed
Chlordane	< 2	.00	ug/L	30		3/30/2020	12:56
Endrin	< 1	.00	ug/L	20		3/30/2020	12:56
gamma-BHC (Lindane) <1	.00	ug/L	400		3/30/2020	12:56
Heptachlor	< 1	.00	ug/L	8		3/30/2020	12:56
Heptachlor Epoxide	< 2	.00	ug/L	8		3/30/2020	12:56
Methoxychlor	< 1	.00	ug/L	10000		3/30/2020	12:56
Toxaphene	< 2	0.0	ug/L	500		3/30/2020	12:56
<u>Surrogate</u>		<u>Perce</u>	nt Recovery	<u>Limits</u>	<u>Outliers</u>	Date Analy	zed
Decachlorobiphenyl (1	1)		134	14.8 - 154		3/30/2020	12:56
Tetrachloro-m-xylene	(1)		77.0	32.7 - 101		3/30/2020	12:56
Method Referen	ce(s): EPA 8081B						

Preparation Date:

EPA 1311 / 3510C 3/28/2020



Client:	<u>Inventum Engineering, P.</u>	<u>C.</u>		
Project Reference:	Riverview			
Sample Identifier:	SS.LOA.01.03242020			
Lab Sample ID:	201336-02A		Date Sampled:	3/24/2020
Matrix:	TCLP Extract		Date Received:	3/26/2020
TCLP RCRA Metal	l <u>s (ICP)</u>			
<u>Analyte</u>	<u>Result</u>	<u>Units</u>	Regulatory Limit Qualifier	Date Analyzed

Analyte	<u>Result</u>	<u>Units</u>	Regulatory Limit Qualifier	Date Analyzed
Arsenic	< 0.500	mg/L	5	3/30/2020 18:30
Barium	0.456	mg/L	100 J	3/30/2020 18:30
Cadmium	< 0.0250	mg/L	1	3/30/2020 18:30
Chromium	< 0.500	mg/L	5	3/30/2020 18:30
Lead	< 0.500	mg/L	5	3/30/2020 18:30
Selenium	< 0.200	mg/L	1	3/30/2020 18:30
Silver	< 0.500	mg/L	5	3/30/2020 18:30
Method Reference(s):	EPA 6010C			

Method Reference(s):	EPA 6010C
	EPA 1311 / 3005A
Preparation Date:	3/30/2020
Data File:	200330B



Client:	<u>Inventum Eng</u>	gineerii	<u>ng, P.C.</u>				
Project Reference:	Riverview						
Sample Identifier:	SS.LOA.01.03	242020					
Lab Sample ID:	201336-02A			Date S	Sampled:	3/24/2020	
Matrix:	TCLP Extract			Date	Received:	3/26/2020	
TCLP Volatile Org	anics						
<u>Analyte</u>		<u>Resul</u>	t <u>Units</u>	Regulatory Limit	<u>Qualifier</u>	Date Anal	<u>yzed</u>
1,1-Dichloroethene		< 20.0	ug/L	700		4/3/2020	18:21
1,2-Dichloroethane		< 20.0	ug/L	500		4/3/2020	18:21
2-Butanone		< 100	ug/L	200000		4/3/2020	18:21
Benzene		380	ug/L	500		4/3/2020	18:21
Carbon Tetrachloride		< 20.0	ug/L	500		4/3/2020	18:21
Chlorobenzene		< 20.0	ug/L	100000		4/3/2020	18:21
Chloroform		< 20.0	ug/L	6000		4/3/2020	18:21
Tetrachloroethene		< 20.0	ug/L	700		4/3/2020	18:21
Trichloroethene		< 20.0	ug/L	500		4/3/2020	18:21
Vinyl chloride		< 20.0	ug/L	200		4/3/2020	18:21
<u>Surrogate</u>		Pe	ercent Recovery	<u>Limits</u>	<u>Outliers</u>	Date Analy	<u>zed</u>
1,2-Dichloroethane-d4			107	80.8 - 132		4/3/2020	18:21
4-Bromofluorobenzene	9		99.7	56.6 - 130		4/3/2020	18:21
Pentafluorobenzene			103	87.4 - 113		4/3/2020	18:21
Toluene-D8			99.3	82.2 - 115		4/3/2020	18:21
Method Reference	• •						
Data File:	EPA 1313 x69424.D	1 / 5030C)					



Analytical Report Appendix

The reported results relate only to the samples as they have been received by the laboratory.

Each page of this document is part of a multipage report. This document may not be reproduced except in its entirety, without the prior consent of Paradigm Environmental Services, Inc.

All soil/sludge samples have been reported on a dry weight basis, unless qualified "reported as received". Other solids are reported as received.

Low level Volatiles blank reports for soil/solid matrix are based on a nominal 5 gram weight. Sample results and reporting limits are based on actual weight, which may be more or less than 5 grams.

The Chain of Custody provides additional information, including compliance with sample condition requirements upon receipt. Sample condition requirements are defined under the 2003 NELAC Standard, sections 5.5.8.3.1 and 5.5.8.3.2.

NYSDOH ELAP does not certify for all parameters. Paradigm Environmental Services or the indicated subcontracted laboratory does hold certification for all analytes where certification is offered by ELAP unless otherwise specified. Aliquots separated for certain tests, such as TCLP, are indicated on the Chain of Custody and final reports with an "A" suffix.

Data qualifiers are used, when necessary, to provide additional information about the data. This information may be communicated as a flag or as text at the bottom of the report. Please refer to the following list of analyte-specific, frequently used data flags and their meaning:

"<" = Analyzed for but not detected at or above the quantitation limit.

"E" = Result has been estimated, calibration limit exceeded.

"Z" = See case narrative.

"D" = Sample, Laboratory Control Sample, or Matrix Spike Duplicate results above Relative Percent Difference limit.

"M" = Matrix spike recoveries outside QC limits. Matrix bias indicated.

"B" = Method blank contained trace levels of analyte. Refer to included method blank report.

"J" = Result estimated between the quantitation limit and half the quantitation limit.

"L" = Laboratory Control Sample recovery outside accepted QC limits.

"P" = Concentration differs by more than 40% between the primary and secondary analytical columns. "NC" = Not calculable. Applicable to RPD if sample or duplicate result is non-detect or estimated (see primary report for data flags). Applicable to MS if sample is greater or equal to ten times the spike added. Applicable to sample surrogates or MS if sample dilution is 10x or higher.

"*" = Indicates any recoveries outside associated acceptance windows. Surrogate outliers in samples are presumed matrix effects. LCS demonstrates method compliance unless otherwise noted. "(1)" = Indicates data from primary column used for QC calculation.

"A" = denotes a parameter for which ELAP does not offer approval as part of their laboratory certification program.

"F" = denotes a parameter for which Paradigm does not carry certification, the results for which should therefore only be used where ELAP certification is not required, such as personal exposure assessment.

GENERAL TERMS AND CONDITIONS LABORATORY SERVICES

These Terms and Conditions embody the whole agreement of the parties in the absence of a signed and executed contract between the Laboratory (LAB) and Client. They shall supersede all previous communications, representations, or agreements, either verbal or written, between the parties. The LAB specifically rejects all additional, inconsistent, or conflicting terms, whether printed or otherwise set forth in any purchase order or other communication from the Client to the LAB. The invalidity or unenforceability in whole or in part of any provision, term or condition hereof shall not affect in any way the validity or enforceability of the remainder of the Terms and Conditions. No waiver by LAB of any provision, term, or condition hereof or of any breach by or obligation of the Client hereunder shall constitute a waiver of such provision, term, or condition on any other occasion or a waiver of any other breach by or obligation of the Client. This agreement shall be administered and interpreted under the laws of the state which services are procured.

Warranty.	Recognizing that the nature of many samples is unknown and that some may contain potentially hazardous components, LAB warrants only that it will perform testing services, obtain findings, and prepare reports in accordance with generally accepted analytical laboratory principles and practices at the time of performance of services. LAB makes no other warranty, express or implied.
Scope and	LAB agrees to perform the services described in the chain of custody to which these terms and conditions are attached. Unless the
Compensation.	parties agree in writing to the contrary, the duties of LAB shall not be construed to exceed the services specifically described. LAB wi use LAB default method for all tests unless specified otherwise on the Work Order.
	Payment terms are net 30 days from the date of invoice. All overdue payments are subject to an interest charge of one and one-half percent (1-1/2%) per month or a portion thereof. Client shall also be responsible for costs of collection, including payment of reasonable attorney fees if such expense is incurred. The prices, unless stated, do not include any sale, use or other taxes. Such taxes will be added to invoice prices when required.
Prices.	Compensation for services performed will be based on the current Lab Analytical Fee Schedule or on quotations agreed to in writing by the parties. Turnaround time based charges are determined from the time of resolution of all work order questions. Testimony, court appearances or data compilation for legal action will be charged separately. Evaluation and reporting of initial screening runs
Limitations of	may incur additional fees. In the event of any error, omission, or other professional negligence, the sole and exclusive responsibility of LAB shall be to re-
Liability.	perform the deficient work at its own expense and LAB shall have no other liability whatsoever. All claims shall be deemed waived unless made in writing and received by LAB within ninety (90) days following completion of services. LAB shall have no liability, obligation, or responsibility of any kind for losses, costs, expenses, or other damages (including but not limited to any special, direct, incidental or consequential damages) with respect to LAB's services or results. All results provided by LAB are strictly for the use of its clients and LAB is in no way responsible for the use of such results by clients
	or third parties. All reports should be considered in their entirety, and LAB is not responsible for the separation, detachment, or other use of any portion of these reports. Client may not assign the lab report without the written consent of the LAB. Client covenants and agrees, at its/his/her sole expense, to indemnify, protect, defend, and save harmless the LAB from and against any and all damages, losses, liabilities, obligations, penalties, claims, litigation, demands, defenses, judgments, suits, actions, proceedings, costs, disbursements and/or expenses (including, without limitation attorneys' and experts' fees and disbursements) of any kind whatsoever which may at any time be imposed upon, incurred by or asserted or awarded against client relating to, resulting from or arising out of (a) the breach of this agreement by this client, (b) the negligence of the client in handling, delivering or disclosing any hazardous substance, (c) the violation of the Client of any applicable law, (d) non-compliance by the Client with any environmental permit or (e) a material misrepresentation in disclosing the materials to be tested.
Hazard Disclosure.	Client represents and warrants that any sample delivered to LAB will be preceded or accompanied by complete written disclosure of the presence of any hazardous substances known or suspected by Client. Client further warrants that any sample containing any hazardous substance that is to be delivered to LAB will be packaged, labeled, transported, and delivered properly and in accordance with applicable laws.
Sample Handling.	Prior to LAB's acceptance of any sample (or after any revocation of acceptance), the entire risk of loss or of damage to such sample remains with Client. Samples are accepted when receipt is acknowledged on chain of custody documentation. In no event will LAB have any responsibility for the action or inaction of any carrier shipping or delivering any sample to or from LAB premises. Client authorizes LAB to proceed with the analysis of samples as received by the laboratory, recognizing that any samples not in compliance with all current DOH-ELAP-NELAP requirements for containers, preservation or holding time will be noted as such on the final report. Disposal of hazardous waste samples is the responsibility of the Client. If the Client does not wish such samples returned, LAB may add storage and disposal fees to the final invoice. Maximum storage time for samples is 30 days after completion of analysis unless modified by applicable state or federal laws. Client will be required to give the LAB written instructions concerning disposal of these samples.
	LAB reserves the absolute right, exercisable at any time, to refuse to receive delivery of, refuse to accept, or revoke acceptance of any sample, which, in the sole judgment of LAB (a) is of unsuitable volume, (b) may be or become unsuitable for or may pose a risk in handling, transport, or processing for any health, safety, environmental or other reason whether or not due to the presence in the sample of any hazardous substance, and whether or not such presence has been disclosed to LAB by Client or (c) if the condition or sample date make the sample unsuitable for analysis.
Legal Responsibility.	LAB is solely responsible for performance of this contract, and no affiliated company, director, officer, employee, or agent shall have any legal responsibility hereunder, whether in contract or tort including negligence.
Assignment.	LAB may assign its performance obligations under this contract to other parties, as it deems necessary. LAB shall disclose to Client any assignee (subcontractor) by ELAP ID # on the submitted final report.
Force Majeure.	LAB shall have no responsibility or liability to the Client for any failure or delay in performance by LAB, which results in whole or in part from any cause or circumstance beyond the reasonable control of LAB. Such causes and circumstances shall include, but not limited to, acts of God, acts or orders of any government authority, strikes or other labor disputes, natural disasters, accidents, wars, civil disturbances, difficulties or delays in transportation, mail or delivery services, inability to obtain sufficient services or supplies from LAB's usual suppliers, or any other cause beyond LAB's reasonable control.
Law.	This contract shall be continued under the laws of the State of New York without regard to its conflicts of laws provision.

This report is part of a multipage document and should only be evaluated in its entirety. The Chain of Custody provides additional sample information, including compliance with the sample condition requirements upon receipt.

Rush 1 day Rush 2 day Rush 3 day 10 day Standard 5 day Date Needed 0324 2020 0324288 3,24200 0202122020 DATE COLLECTED needed: KIVERVIERO **Turnaround Time** PROJECT REFERENCE Availability contingent upon lab approval; additional fees may apply. PARADIGM TIME VPC, V 8 g None Required 364 6020 Other Category B Category A Batch QC lease indicate package needed 001200 ພັກມີບ **Report Supplements** ATTN: 55 LAA 01 Matrix Codes: Aq - Aqueous Liquid Ng - Non-Aqueous Liquid 02024220 . 20 JAC 22 55.444.01. SLAA 02 terroson 481 CARLISLE DU#202 St R LAVENTON None Required NYSDEC EDD Basic EDD Other EDD ちち ase indicate EDD needed SAMPLE IDENTIFIER to cace STATEY L' OTACHARIEAN 0224 2020 179 Lake Avenue, Rochester, NY 14608 Office (585) 647-2530 Fax (585) 647-3311 perjar 540 02242020 070 ZP125 Received @ Lab By 2029 20 CHAIN OF CUSTODY By signing this form, client agrees to Paradigm Terms and Conditions (reverse). ŝ per vistua WA - Water WG - Groundwater Reli d to the from inpled B SU R - 70 - 10 2 Hed B 5 muon CITY: ATTN: PHONE: ADDRESS: CLIENT: ù Vail п О Ŕ SCZ 3/25/2020 ICI **DW** - Drinking Water **WW** - Wastewater 7 Stree STATE: 9 Date/Time 0000 Date/Time Date/Time 25 UNI Contraction of the second seco 16:01 3/24 TVE 0 QN ZIP 12 Flach PCB 2 ph Fall TCL PFPertHart perenu Samples aw eactive 2010 Jada Sample 030 SUDAJUDA T. INVENTURENA, CON 20 SD - Solid PT - Paint Email: john, blacke Quotation # mm3/26/2020 ES. run both REMARKS - Hotal Cost: 1236 LAB PROJECT ID WP - Wipe CK - Caulk t-forth extr ¥ OL - Oil AR - Air 400 PARADIGM LAB SAMPLE NUMBER 014 ec m'sizelavizo VNV-34-6 6020

See additional page for sample conditions.



Chain of Custody Supplement

20/2

Client:	Inventum	Completed by:	molerail
Lab Project ID:	201336	Date:	3/26/2020
	Sample Conditio Per NELAC/ELAP 210	n Requirements)/241/242/243/244	
Condition	VELAC compliance with the sample c Yes	ondition requirements upor No	n receipt N/A
Container Type Comments	×		
Transferred to method- compliant container			
Headspace (<1 mL) Comments		Terra	
Preservation Comments			X
Chlorine Absent (<0.10 ppm per test strip) Comments			
Holding Time Comments	-¥-		
Temperature Comments	7 scial		quet
۔ Compliant Sample Quantity/Ty Comments -	лре		
-			



ANALYTICAL REPORT

Lab Number:	L2013557
Client:	Paradigm Environmental Services 179 Lake Avenue Rochester, NY 14608
ATTN: Phone:	Jane Daloia
	(585) 647-2530
Project Name:	201336
Project Number:	201336
Report Date:	04/02/20

The original project report/data package is held by Alpha Analytical. This report/data package is paginated and should be reproduced only in its entirety. Alpha Analytical holds no responsibility for results and/or data that are not consistent with the original.

Certifications & Approvals: MA (M-MA086), NH NELAP (2064), CT (PH-0574), IL (200077), ME (MA00086), MD (348), NJ (MA935), NY (11148), NC (25700/666), PA (68-03671), RI (LAO00065), TX (T104704476), VT (VT-0935), VA (460195), USDA (Permit #P330-17-00196).

Eight Walkup Drive, Westborough, MA 01581-1019 508-898-9220 (Fax) 508-898-9193 800-624-9220 - www.alphalab.com



Project Number:	Project Name:
201336	201336

Serial_No:04022010:48

Report Date:	Lab Number:	
04/02/20	L2013557	

L2013557-02	L2013557-01	Alpha Sample ID
SSLOA.01 03242020 201336- SLUDGE 02	SSWAL.01 03242020 201336- SLUDGE 01	Client ID
SLUDGE	SLUDGE	Matrix
Not Specified	Not Specified	Sample Location
03/24/20 14:00	03/24/20 14:30	Collection Date/Time
03/26/20	03/26/20	Receive Date



 Project Name:
 201336

 Project Number:
 201336

 Lab Number:
 L2013557

 Report Date:
 04/02/20

Case Narrative

The samples were received in accordance with the Chain of Custody and no significant deviations were encountered during the preparation or analysis unless otherwise noted. Sample Receipt, Container Information, and the Chain of Custody are located at the back of the report.

Results contained within this report relate only to the samples submitted under this Alpha Lab Number and meet NELAP requirements for all NELAP accredited parameters unless otherwise noted in the following narrative. The data presented in this report is organized by parameter (i.e. VOC, SVOC, etc.). Sample specific Quality Control data (i.e. Surrogate Spike Recovery) is reported at the end of the target analyte list for each individual sample, followed by the Laboratory Batch Quality Control at the end of each parameter. Tentatively Identified Compounds (TICs), if requested, are reported for compounds identified to be present and are not part of the method/program Target Compound List, even if only a subset of the TCL are being reported. If a sample was re-analyzed or re-extracted due to a required quality control corrective action and if both sets of data are reported, the Laboratory ID of the re-analysis or re-extraction is designated with an "R" or "RE", respectively.

When multiple Batch Quality Control elements are reported (e.g. more than one LCS), the associated samples for each element are noted in the grey shaded header line of each data table. Any Laboratory Batch, Sample Specific % recovery or RPD value that is outside the listed Acceptance Criteria is bolded in the report. In reference to questions H (CAM) or 4 (RCP) when "NO" is checked, the performance criteria for CAM and RCP methods allow for some quality control failures to occur and still be within method compliance. In these instances, the specific failure is not narrated but noted in the associated QC Outlier Summary Report, located directly after the Case Narrative. QC information is also incorporated in the Data Usability Assessment table (Format 11) of our Data Merger tool, where it can be reviewed in conjunction with the sample result, associated regulatory criteria and any associated data usability implications.

Soil/sediments, solids and tissues are reported on a dry weight basis unless otherwise noted. Definitions of all data qualifiers and acronyms used in this report are provided in the Glossary located at the back of the report.

HOLD POLICY - For samples submitted on hold, Alpha's policy is to hold samples (with the exception of Air canisters) free of charge for 21 calendar days from the date the project is completed. After 21 calendar days, we will dispose of all samples submitted including those put on hold unless you have contacted your Alpha Project Manager and made arrangements for Alpha to continue to hold the samples. Air canisters will be disposed after 3 business days from the date the project is completed.

Please contact Project Management at 800-624-9220 with any questions.



 Project Name:
 201336

 Project Number:
 201336

 Lab Number:
 L2013557

 Report Date:
 04/02/20

Case Narrative (continued)

Report Submission

All non-detect (ND) or estimated concentrations (J-qualified) have been quantitated to the limit noted in the MDL column.

I, the undersigned, attest under the pains and penalties of perjury that, to the best of my knowledge and belief and based upon my personal inquiry of those responsible for providing the information contained in this analytical report, such information is accurate and complete. This certificate of analysis is not complete unless this page accompanies any and all pages of this report.

Authorized Signature:

Cattlin Wallen Caitlin Walukevich

Title: Technical Director/Representative

Date: 04/02/20



ORGANICS



PESTICIDES



		Serial_No	0:04022010:48
Project Name:	201336	Lab Number:	L2013557
Project Number:	201336	Report Date:	04/02/20
	SAMPLE RESULTS		
Lab ID:	L2013557-01	Date Collected:	03/24/20 14:30
Client ID:	SSWAL.01 03242020 201336-01	Date Received:	03/26/20
Sample Location:	Not Specified	Field Prep:	Not Specified
Sample Depth:			
Matrix:	Sludge	Extraction Method	l: EPA 8151A
Analytical Method:	1,8151A	Extraction Date:	03/29/20 00:19
Analytical Date:	04/01/20 23:33		
Analyst:	JMC		
TCLP/SPLP Ext. Da	ate: 03/27/20 21:58		
Methylation Date:	03/31/20 20:52		

Parameter	Result	Qualifier	Units	RL	MDL	Dilution Factor	Column
TCLP Herbicides by EPA 1311	I - Westborough Lab						
2,4-D	ND		mg/l	0.025	0.001	1	А
2,4,5-TP (Silvex)	ND		mg/l	0.005	0.001	1	А
Surrogate			% Recovery	Qualifier		eptance riteria Col	umn
DCAA			69		3	30-150	A

63



в

30-150

		Serial_No	:04022010:48
Project Name:	201336	Lab Number:	L2013557
Project Number:	201336	Report Date:	04/02/20
	SAMPLE RESULTS		
Lab ID:	L2013557-02	Date Collected:	03/24/20 14:00
Client ID:	SSLOA.01 03242020 201336-02	Date Received:	03/26/20
Sample Location:	Not Specified	Field Prep:	Not Specified
Sample Depth:			
Matrix:	Sludge	Extraction Method	: EPA 8151A
Analytical Method:	1,8151A	Extraction Date:	03/29/20 00:19
Analytical Date:	04/01/20 23:51		
Analyst:	JMC		
TCLP/SPLP Ext. Da			
Methylation Date:	03/31/20 20:52		

Parameter	Result	Qualifier	Units	RL	MDL	Dilution Factor	Column
TCLP Herbicides by EPA 1311 - V	Vestborough Lab						
2,4-D	ND		mg/l	0.025	0.001	1	A
2,4,5-TP (Silvex)	ND		mg/l	0.005	0.001	1	А
Surrogate			% Recovery	Qualifier		ptance iteria Co	lumn
DCAA			47		3	0-150	A

40

DCAA



30-150

В

 Lab Number:
 L2013557

 Report Date:
 04/02/20

 Project Name:
 201336

 Project Number:
 201336

Method Blank Analysis Batch Quality Control

Analytical Method:	1,8151A	Extra
Analytical Date:	04/01/20 22:19	Extra
Analyst:	JMC	
TCLP/SPLP Extraction Date:	03/27/20 21:58	
Methylation Date:	03/31/20 20:52	

Extraction Method:EPA 8151AExtraction Date:03/29/20 00:19

Parameter	Result	Qualifier	Units	R	L	MDL	Column
TCLP Herbicides by EPA 1311	- Westborough	Lab for san	nple(s):	01-02	Batch:	WG13561	62-1
2,4-D	ND		mg/l	0.0	25	0.001	А
2,4,5-TP (Silvex)	ND		mg/l	0.0	05	0.001	А

			Acceptanc	e
Surrogate	%Recovery	Qualifier	Criteria	Column
	61		20.450	٨
DCAA	61		30-150	A
DCAA	57		30-150	В



Lab Control Sample Analysis Batch Quality Control

Project Number: 201336 Report Date: 04/02/20

	LCS		LCSD		%Recovery			RPD	
Parameter	%Recovery Qual	Qual	%Recovery	Qual	Limits	RPD	Qual	Limits	Limits Column
TCLP Herbicides by EPA 1311 - Westborough Lab Associated sample(s): 01-02 Batch: WG1356162-2	h Lab Associate	d sample(s):	01-02 Batch	: WG1356162	-2 WG1356162-3				
2,4-D	95		79		30-150	18		25	A
2,4,5-TP (Silvex)	61		55		30-150	10		25	A

LCS LCSD %Recovery Qual %Recovery 80 59 68 68 68	/ Qual %Re	DCAA DCAA	Surrogate
LCSD Qual %Recovery 59 68		68 80	LCS %Recovery
		6 8	LCSD Qual %Recovery



INORGANICS & MISCELLANEOUS



Lab Number: L2013557 Report Date: 04/02/20

Project Name:	201336
Project Number:	201336

SAMPLE RESULTS

Lab ID:	L2013557-0	1					Date C	ollected:	03/24/20 14:30	0
Client ID:	SSWAL.01	03242020	201336	-01			Date R	eceived:	03/26/20	
Sample Location:	Not Specifie	d					Field P	rep:	Not Specified	
Sample Depth:										
Matrix:	Sludge									
Parameter	Result	Qualifier	Units	RL	MDL	Dilution Factor	Date Prepared	Date Analyzed	Analytical Method	Analyst
General Chemistry - We	stborough Lat)								
Cyanide, Reactive	ND		mg/kg	10	10.	1	03/31/20 02:48	03/31/20 03:5	7 125,7.3	KF
Sulfide, Reactive	ND		mg/kg	10	10.	1	03/31/20 02:48	03/31/20 03:5	0 125,7.3	KF



Lab Number: L2013557 Report Date: 04/02/20

Project Name:	201336
Project Number:	201336

SAMPLE RESULTS

Lab ID: Client ID: Sample Location:	L2013557-0 SSLOA.01 0 Not Specifie)3242020	201336	6-02				eceived: (03/24/20 14:00 03/26/20 Not Specified	
Sample Depth: Matrix:	Sludge									
Parameter	Result	Qualifier	Units	RL	MDL	Dilution Factor	Date Prepared	Date Analyzed	Analytical Method	Analyst
General Chemistry - We	stborough Lat)								
Cyanide, Reactive	ND		mg/kg	10	10.	1	03/31/20 02:48	03/31/20 03:58	3 125,7.3	KF
Sulfide, Reactive	880		mg/kg	90	90.	9	03/31/20 02:48	03/31/20 03:50) 125,7.3	KF



 Project Name:
 201336

 Project Number:
 201336

Lab Number: L2013557

Report Date: 04/02/20

Method Blank Analysis Batch Quality Control

Parameter	Result Qualifier	Units	RL	MDL	Dilution Factor	Date Prepared	Date Analyzed	Analytical Method	Analyst
General Chemistry - W	estborough Lab for sar	mple(s): 01·	-02 Ba	tch: W	G1356622-	1			
Sulfide, Reactive	ND	mg/kg	10	10.	1	03/31/20 02:48	03/31/20 03:49	125,7.3	KF
General Chemistry - W	/estborough Lab for sar	mple(s): 01·	-02 Ba	tch: W	G1356624- ⁻	1			
Cyanide, Reactive	ND	mg/kg	10	10.	1	03/31/20 02:48	03/31/20 03:57	125,7.3	KF



Lab Control Sample Analysis Batch Quality Control

Project Name: 201336 Project Number: 201336	201336 201336						Lab N Repor	Lab Number: Report Date:	L2013557 04/02/20
Parameter		LCS %Recovery Qual	Qual	LCSD %Recovery	Qual	%Recovery Limits	RPD	Qual	RPD Qual RPD Limits
General Chemistry - V	General Chemistry - Westborough Lab Associated sample(s): 01-02 Batch: WG1356622-2	ciated sample(s)): 01-02	Batch: WG13566	622-2				
Sulfide, Reactive		113				60-125			40

General Chemistry	
- Westborough Lab	
General Chemistry - Westborough Lab Associated sample(s): 01-02 Batch: WG1356624-2	
Batch: WG1356624-2	

Cyanide, Reactive

69

,

30-125

,

40

	Project Number: 001336	Project Name:	
	365100	201336	
		Batch Quality Control	Lab Duplicate Analysis
Report Date:	Report Date:	Lab Number:	
	04/02/20	L2013557	

Parameter Native	Native Sample	Duplicate Sample	e Units	RPD	RPD Qual RPD Limits
General Chemistry - Westborough Lab Associated sample(s): 01-02 QC Batch ID: WG1356622	-02 QC Batc	h ID: WG1356622-3	QC Sample:	L2013856-01	-3 QC Sample: L2013856-01 Client ID: DUP Sample
Sulfide, Reactive	ND	ND	mg/kg	NC	40
General Chemistry - Westborough Lab Associated sample(s): 01-02 QC Batch ID: WG1356624.	-02 QC Batc	h ID: WG1356624-3	QC Sample:	L2013856-01	-3 QC Sample: L2013856-01 Client ID: DUP Sample
Cyanide, Reactive	ND	ND	mg/kg	NC	40

ALPHA



Page 17 of 23

Were project specific reporting limits specified?		Project Number: 201336	Project Name: 201336	
YES	Sample Receipt and Container Information	נל		S
		Report Date: 04/02/20	Lab Number: L2013557	Serial_No:04022010:48

⊳

Cooler

Custody Seal

Absent

Cooler Information

Container ID

Container Type

Initial Cooler pH

Final pH

Temp deg C Pres Seal

Frozen Date/Time

Analysis(*)

Container Information

L2013557-02X9 L2013557-02X L2013557-02A L2013557-01X9 L2013557-01X L2013557-01A

Glass 250ml/8oz unpreserved Amber 1000ml unpreserved Extracts Glass 250ml/8oz unpreserved

> ⊳ ⊳ ⊳ ⊳ ⊳

AN AN NA NA NA

2.6 2.6 2.6 2.6 2.6

~ ~ ~ ~ ~

Absent Absent Absent Absent Absent

HERB-TCLP*(14)

REACTS(14), REACTCN(14)

HERB-TCLP*(14)

REACTS(14), REACTCN(14)

⊳

Å

2.6

~

Absent

Tumble Vessel

Amber 1000ml unpreserved Extracts Glass 250ml/8oz unpreserved

Serial_No:04022010:48

Project Name: 201336

Project Number: 201336

Lab Number: L2013557

Report Date: 04/02/20

GLOSSARY

Acronyms

Acronyms	
DL	- Detection Limit: This value represents the level to which target analyte concentrations are reported as estimated values, when those target analyte concentrations are quantified below the limit of quantitation (LOQ). The DL includes any adjustments from dilutions, concentrations or moisture content, where applicable. (DoD report formats only.)
EDL	- Estimated Detection Limit: This value represents the level to which target analyte concentrations are reported as estimated values, when those target analyte concentrations are quantified below the reporting limit (RL). The EDL includes any adjustments from dilutions, concentrations or moisture content, where applicable. The use of EDLs is specific to the analysis of PAHs using Solid-Phase Microextraction (SPME).
EMPC	- Estimated Maximum Possible Concentration: The concentration that results from the signal present at the retention time of an analyte when the ions meet all of the identification criteria except the ion abundance ratio criteria. An EMPC is a worst-case estimate of the concentration.
EPA	- Environmental Protection Agency.
LCS	- Laboratory Control Sample: A sample matrix, free from the analytes of interest, spiked with verified known amounts of analytes or a material containing known and verified amounts of analytes.
LCSD	- Laboratory Control Sample Duplicate: Refer to LCS.
LFB	- Laboratory Fortified Blank: A sample matrix, free from the analytes of interest, spiked with verified known amounts of analytes or a material containing known and verified amounts of analytes.
LOD	- Limit of Detection: This value represents the level to which a target analyte can reliably be detected for a specific analyte in a specific matrix by a specific method. The LOD includes any adjustments from dilutions, concentrations or moisture content, where applicable. (DoD report formats only.)
LOQ	- Limit of Quantitation: The value at which an instrument can accurately measure an analyte at a specific concentration. The LOQ includes any adjustments from dilutions, concentrations or moisture content, where applicable. (DoD report formats only.)
	Limit of Quantitation: The value at which an instrument can accurately measure an analyte at a specific concentration. The LOQ includes any adjustments from dilutions, concentrations or moisture content, where applicable. (DoD report formats only.)
MDL	- Method Detection Limit: This value represents the level to which target analyte concentrations are reported as estimated values, when those target analyte concentrations are quantified below the reporting limit (RL). The MDL includes any adjustments from dilutions, concentrations or moisture content, where applicable.
MS	- Matrix Spike Sample: A sample prepared by adding a known mass of target analyte to a specified amount of matrix sample for which an independent estimate of target analyte concentration is available. For Method 332.0, the spike recovery is calculated using the native concentration, including estimated values.
MSD	- Matrix Spike Sample Duplicate: Refer to MS.
NA	- Not Applicable.
NC	- Not Calculated: Term is utilized when one or more of the results utilized in the calculation are non-detect at the parameter's reporting unit.
	- N-Nitrosodiphenylamine/Diphenylamine.
NI	- Not Ignitable.
NP	- Non-Plastic: Term is utilized for the analysis of Atterberg Limits in soil.
RL	- Reporting Limit: The value at which an instrument can accurately measure an analyte at a specific concentration. The RL includes any adjustments from dilutions, concentrations or moisture content, where applicable.
RPD	- Relative Percent Difference: The results from matrix and/or matrix spike duplicates are primarily designed to assess the precision of analytical results in a given matrix and are expressed as relative percent difference (RPD). Values which are less than five times the reporting limit for any individual parameter are evaluated by utilizing the absolute difference between the values; although the RPD value will be provided in the report.
SRM	- Standard Reference Material: A reference sample of a known or certified value that is of the same or similar matrix as the associated field samples.
STLP	- Semi-dynamic Tank Leaching Procedure per EPA Method 1315.
TEF	- Toxic Equivalency Factors: The values assigned to each dioxin and furan to evaluate their toxicity relative to 2,3,7,8-TCDD.
TEQ	- Toxic Equivalent: The measure of a sample's toxicity derived by multiplying each dioxin and furan by its corresponding TEF and then summing the resulting values.
TIC	- Tentatively Identified Compound: A compound that has been identified to be present and is not part of the target compound list (TCL) for the method and/or program. All TICs are qualitatively identified and reported as estimated concentrations.
Footnotes	

Footnotes

Report Format: DU Report with 'J' Qualifiers



Project Name:	201336	Lab Number:	L2013557
Project Number:	201336	Report Date:	04/02/20

1

- The reference for this analyte should be considered modified since this analyte is absent from the target analyte list of the original method.

Terms

Analytical Method: Both the document from which the method originates and the analytical reference method. (Example: EPA 8260B is shown as 1,8260B.) The codes for the reference method documents are provided in the References section of the Addendum. Difference: With respect to Total Oxidizable Precursor (TOP) Assay analysis, the difference is defined as the Post-Treatment value minus the Pre-Treatment value.

Final pH: As it pertains to Sample Receipt & Container Information section of the report, Final pH reflects pH of container determined after adjustment at the laboratory, if applicable. If no adjustment required, value reflects Initial pH.

Frozen Date/Time: With respect to Volatile Organics in soil, Frozen Date/Time reflects the date/time at which associated Reagent Waterpreserved vials were initially frozen. Note: If frozen date/time is beyond 48 hours from sample collection, value will be reflected in 'bold'. Initial pH: As it pertains to Sample Receipt & Container Information section of the report, Initial pH reflects pH of container determined upon receipt, if applicable.

PAH Total: With respect to Alkylated PAH analyses, the 'PAHs, Total' result is defined as the summation of results for all or a subset of the following compounds: Naphthalene, C1-C4 Naphthalenes, 2-Methylnaphthalene, 1-Methylnaphthalene, Biphenyl, Acenaphthylene, Acenaphthene, Fluorene, C1-C3 Fluorenes, Phenanthrene, C1-C4 Phenanthrenes/Anthracenes, Anthracene, Fluoranthene, Pyrene, C1-C4 Fluoranthenes/Pyrenes, Benz(a)anthracene, Chrysene, C1-C4 Chrysenes, Benzo(b)fluoranthene, Benzo(j)+(k)fluoranthene, Benzo(e)pyrene, Benzo(a)pyrene, Perylene, Indeno(1,2,3-cd)pyrene, Dibenz(a)+(ac)anthracene, Benzo(g,h,i)perylene. If a 'Total' result is requested, the results of its individual components will also be reported.

PFAS Total: With respect to PFAS analyses, the 'PFAS, Total (5)' result is defined as the summation of results for: PFHpA, PFHxS, PFOA, PFNA and PFOS. If a 'Total' result is requested, the results of its individual components will also be reported.

The target compound Chlordane (CAS No. 57-74-9) is reported for GC ECD analyses. Per EPA,this compound "refers to a mixture of chlordane isomers, other chlorinated hydrocarbons and numerous other components." (Reference: USEPA Toxicological Review of Chlordane, In Support of Summary Information on the Integrated Risk Information System (IRIS), December 1997.)

Total: With respect to Organic analyses, a 'Total' result is defined as the summation of results for individual isomers or Aroclors. If a 'Total' result is requested, the results of its individual components will also be reported. This is applicable to 'Total' results for methods 8260, 8081 and 8082.

Data Qualifiers

- A Spectra identified as "Aldol Condensates" are byproducts of the extraction/concentration procedures when acetone is introduced in the process.
- B The analyte was detected above the reporting limit in the associated method blank. Flag only applies to associated field samples that have detectable concentrations of the analyte at less than ten times (10x) the concentration found in the blank. For MCP-related projects, flag only applies to associated field samples that have detectable concentrations of the analyte at less than ten times (10x) the concentrations of the analyte at less than ten times (10x) the concentrations of the analyte at less than ten times (10x) the concentration found in the blank. For DOD-related projects, flag only applies to associated field samples that have detectable concentrations of the analyte at less than ten times (10x) the concentration found in the blank. For DOD-related projects, flag only applies to associated field samples that have detectable concentrations of the analyte at less than ten times (10x) the concentration found in the blank. For NJ-related projects, flag only applies to associated field samples that have detectable concentrations of the analyte applies to associated field samples that have detectable concentrations of the analyte applies to associated field samples that have detectable concentrations of the analyte above the reporting limit. For NJ-related projects (excluding Air), flag only applies to associated field samples that have detectable concentrations of the analyte, which was detected above the reporting limit in the associated method blank or above five times the reporting limit for common lab contaminants (Phthalates, Acetone, Methylene Chloride, 2-Butanone).
- C Co-elution: The target analyte co-elutes with a known lab standard (i.e. surrogate, internal standards, etc.) for co-extracted analyses.
- **D** Concentration of analyte was quantified from diluted analysis. Flag only applies to field samples that have detectable concentrations of the analyte.
- E Concentration of analyte exceeds the range of the calibration curve and/or linear range of the instrument.
- G The concentration may be biased high due to matrix interferences (i.e, co-elution) with non-target compound(s). The result should be considered estimated.
- H The analysis of pH was performed beyond the regulatory-required holding time of 15 minutes from the time of sample collection.
- I The lower value for the two columns has been reported due to obvious interference.
- J Estimated value. The Target analyte concentration is below the quantitation limit (RL), but above the Method Detection Limit (MDL) or Estimated Detection Limit (EDL) for SPME-related analyses. This represents an estimated concentration for Tentatively Identified Compounds (TICs).
- M Reporting Limit (RL) exceeds the MCP CAM Reporting Limit for this analyte.
- ND Not detected at the method detection limit (MDL) for the sample, or estimated detection limit (EDL) for SPME-related analyses.
- NJ Presumptive evidence of compound. This represents an estimated concentration for Tentatively Identified Compounds (TICs), where the identification is based on a mass spectral library search.
- ${f P}$ The RPD between the results for the two columns exceeds the method-specified criteria.
- Q The quality control sample exceeds the associated acceptance criteria. For DOD-related projects, LCS and/or Continuing Calibration

Report Format: DU Report with 'J' Qualifiers



Serial_No:04022010:48

Project Name:	201336	Lab Number:	L2013557
Project Number:	201336	Report Date:	04/02/20

Data Qualifiers

Standard exceedences are also qualified on all associated sample results. Note: This flag is not applicable for matrix spike recoveries when the sample concentration is greater than 4x the spike added or for batch duplicate RPD when the sample concentrations are less than 5x the RL. (Metals only.)

- **R** Analytical results are from sample re-analysis.
- **RE** Analytical results are from sample re-extraction.
- **S** Analytical results are from modified screening analysis.

Report Format: DU Report with 'J' Qualifiers



 Project Name:
 201336

 Project Number:
 201336

 Lab Number:
 L2013557

 Report Date:
 04/02/20

REFERENCES

- 1 Test Methods for Evaluating Solid Waste: Physical/Chemical Methods. EPA SW-846. Third Edition. Updates I - IV, 2007.
- 125 Test Methods for Evaluating Solid Waste: Physical/Chemical Methods. EPA SW-846. Third Edition. Updates IIIA, April 1998.

LIMITATION OF LIABILITIES

Alpha Analytical performs services with reasonable care and diligence normal to the analytical testing laboratory industry. In the event of an error, the sole and exclusive responsibility of Alpha Analytical shall be to re-perform the work at it's own expense. In no event shall Alpha Analytical be held liable for any incidental, consequential or special damages, including but not limited to, damages in any way connected with the use of, interpretation of, information or analysis provided by Alpha Analytical.

We strongly urge our clients to comply with EPA protocol regarding sample volume, preservation, cooling, containers, sampling procedures, holding time and splitting of samples in the field.



Certification Information

The following analytes are not included in our Primary NELAP Scope of Accreditation:

Westborough Facility

EPA 624/624.1: m/p-xylene, o-xylene
EPA 8260C: NPW: 1,2,4,5-Tetramethylbenzene; 4-Ethyltoluene, Azobenzene; SCM: Iodomethane (methyl iodide), 1,2,4,5-Tetramethylbenzene; 4-Ethyltoluene.
EPA 8270D: NPW: Dimethylnaphthalene,1,4-Diphenylhydrazine; SCM: Dimethylnaphthalene,1,4-Diphenylhydrazine.
SM4500: NPW: Amenable Cyanide; SCM: Total Phosphorus, TKN, NO2, NO3.
Mansfield Facility
SM 2540D: TSS
EPA 8082A: NPW: PCB: 1, 5, 31, 87,101, 110, 141, 151, 153, 180, 183, 187.
EPA TO-15: Halothane, 2,4,4-Trimethyl-2-pentene, 2,4,4-Trimethyl-1-pentene, Thiophene, 2-Methylthiophene, 3-Methylthiophene, 1,2,3-Trimethylbenzene, Indan, Indene, 1,2,4,5-Tetramethylbenzene, Benzothiophene, 1-Methylnaphthalene.
EPA 3C Fixed gases

Biological Tissue Matrix: EPA 3050B

The following analytes are included in our Massachusetts DEP Scope of Accreditation

Westborough Facility:

Drinking Water

EPA 300.0: Chloride, Nitrate-N, Fluoride, Sulfate; EPA 353.2: Nitrate-N, Nitrite-N; SM4500NO3-F: Nitrate-N, Nitrite-N; SM4500F-C, SM4500CN-CE, EPA 180.1, SM2130B, SM4500CI-D, SM2320B, SM2540C, SM4500H-B, SM4500NO2-B EPA 332: Perchlorate; EPA 524.2: THMs and VOCs; EPA 504.1: EDB, DBCP. Microbiology: SM9215B; SM9223-P/A, SM9223B-Colilert-QT,SM9222D.

Non-Potable Water

SM4500H,B, EPA 120.1, SM2510B, SM2540C, SM2320B, SM4500CL-E, SM4500F-BC, SM4500NH3-BH: Ammonia-N and Kjeldahl-N, EPA 350.1: Ammonia-N, LACHAT 10-107-06-1-B: Ammonia-N, EPA 351.1, SM4500NO3-F, EPA 353.2: Nitrate-N, SM4500P-E, SM4500P-B, E, SM4500SO4-E, SM5220D, EPA 410.4, SM5210B, SM5310C, SM4500CL-D, EPA 1664, EPA 420.1, SM4500-CN-CE, SM2540D, EPA 300: Chloride, Sulfate, Nitrate. EPA 624.1: Volatile Halocarbons & Aromatics,

EPA 608.3: Chlordane, Toxaphene, Aldrin, alpha-BHC, beta-BHC, gamma-BHC, delta-BHC, Dieldrin, DDD, DDE, DDT, Endosulfan I, Endosulfan II, Endosulfan sulfate, Endrin, Endrin Aldehyde, Heptachlor, Heptachlor Epoxide, PCBs **EPA 625.1**: SVOC (Acid/Base/Neutral Extractables), **EPA 600/4-81-045**: PCB-Oil.

Microbiology: SM9223B-Colilert-QT; Enterolert-QT, SM9221E, EPA 1600, EPA 1603.

Mansfield Facility:

Drinking Water

EPA 200.7: Al, Ba, Cd, Cr, Cu, Fe, Mn, Ni, Na, Ag, Ca, Zn. EPA 200.8: Al, Sb, As, Ba, Be, Cd, Cr, Cu, Pb, Mn, Ni, Se, Ag, TL, Zn. EPA 245.1 Hg. EPA 522.

Non-Potable Water

EPA 200.7: Al, Sb, As, Be, Cd, Ca, Cr, Co, Cu, Fe, Pb, Mg, Mn, Mo, Ni, K, Se, Ag, Na, Sr, TL, Ti, V, Zn. **EPA 200.8:** Al, Sb, As, Be, Cd, Cr, Cu, Fe, Pb, Mn, Ni, K, Se, Ag, Na, TL, Zn. **EPA 245.1** Hg. **SM2340B**

For a complete listing of analytes and methods, please contact your Alpha Project Manager.

-1	
00	
-	
10	
- <u>क</u>	
-m	
-	
100	
15	
Щ.	
2	
5	
(TD	
-	
고	
0	
0	
- 35	
10	
65	
5	
- EP	
-	
7	
-	
~	
1	
100	
- 22	
8	
8	
-	
-	
0	
112	
5	
26	
G	
8	
ő	
01	
-	
ូព្ន	
24	
1	
24	
52	
23	
~~~	
-	
- 11	
0.5	
$\times$	
-	
CD .	
00	
CD1	
-	
(TP)	
100	
- 23	
1.4	
643	
143	
-	
-	

Serial_No:04022010:48 X

	Comments:	Comments:	Comments:	Comments	]	**LAB USE ONLY BELOW THIS LINE** Sample Condition: Per NELAC/ELAP 210/241/242/243/244	10	0 00	7	6	Ch .	Δ (3)	2 5	13/24/2020	DATE			PROJECT NAME/SITE NAME		/		TA		1	
	Temperature:	Holding Time:	Preservation:	Container Type	Receipt Parameter	IN: Per NELAC							1400	1430	TIME	A THE ST		TE NAME:		A DESCRIPTION OF A DESC	and the second	ARADIOM			))
	R	R	ň	pe:	meter	W THIS LIN									m⊣-∞0∞zc00	and the second				1	1 20	INT.			
						IE**							50	S	a > x o	No.	COMMENTS:	ATTN:	PHONE:	CITY: F	ADDRESS:	COMPANY:			
	Ì	Ť	Ì	Ţ	NELAC Compliance	244							55 L 0A.	SS. WAL.	SAMP	TOWN IN		Reporting		Rochester	179 La	Parad	and the second		
					npliance	BELIEVE .							01 03,0	01 0324	SAMPLE LOCATION/FIELD ID	11.15 MG	Please email results to reporting@paradigmenv.com	bing	FAX:	STATE	179 Lake Avenue	Paradigm Environmental	REPORT TO:	0	ing can
L	Rece	Recei	Relin	Samp	Ц	and the set							1242020	ORDEAS	60 10	11-20-11	ults to repo			YN	e	onmental	Ģ	CHAIN OF CUSTODY	rs cane rigeride, Nooriesier, NY 14000 Office (200) 647-2030 Fax (200) 647-3311
	Received By	Received By	Relinquished By	Client Sampled By		201 2010							Suly-	sludia	X - 2 - > 5		orting@pai			ZIP: 14608			No. 4 No.	IOF	ACHESICI, NT
	alle OM.	M	Lail	-		- North	_	-					1 NK	I XX	Rep Hech	RE	radigmenv.	ATTN: A	PHONE:	CITY:	ADDRESS:	COMPANY:		CUSTO	INDUO OTIC
1	L'	2	3/2			allow a state									reactivity	QUESTE	com	Accounts P				Same	Z	Yac	~ (coc) a
	JQ7/Je Date/Time	Date/Time	6 Ja-020 Date/Time	Date/Time		a state		-								REQUESTED ANALYSIS		ayable	FAX:	STATE:		- CICL 10.	INVOICE TO-		CON Lay loc
	1/20 00175		L	me		の世の道								0.		Sils				219:		ALCO ALCO ALCO ALCO ALCO ALCO ALCO ALCO	And the second		1 ee-teo loo
	Æ	1620	600			があり出								201336-0	ASS Sw	and the									
						Strate Barrier							-02	6-01	15000	Depurt J Fley				TURNAROUND TIME: (WORKING DAYS)		LAB PROJECT #:			
		P.LF.	_	Total Cost		A RODE									Beleys Brileys	TPIQUA	-	2 3		IME: (WORKING					1 cc/1 nd-
						and the set									LIOSED & Die HIGISOSO HB Packeys Die HIGISOSO B HB B HB B HB B PARADION LAB SAMPLE NUM asdrywT	1-300		3	STD .	DAYS		CLIENT PROJECT #:	ALL AND		1001
								T							PARADICIN LAB SAMPLE NUMBER	Jala	F		2				NAME OF	11148	14
															BER				OTHER					48	-

Page 23 of 23

Received @ Lab By

Date/Time