DEPARTMENT OF THE AIR FORCE



AIR FORCE CIVIL ENGINEER CENTER

March 23, 2016

MEMORANDUM FOR: U.S. Environmental Protection Agency – Region 2

Attn: Robert Morse Federal Facilities Section 290 Broadway, 18 Floor New York, NY 10007-1866

New York State Department of Environmental Conservation

Attn: Ms. Heather Bishop

Division of Environmental Remediation

625 Broadway 11th Floor Albany, NY 12233-7015

Ms. Kristin Kulow

New York State Department of Health

Bureau of Environmental Exposure Investigation

28 Hill Street, Suite 201 Oneonta, NY 13820

FROM: AFCEC/CIBE – Plattsburgh

8 Colorado Street, Suite 121 Plattsburgh NY, 12903

SUBJECT: Revised Draft Final Proposed Plan

Soil Vapor Intrusion at SD052-02 Building 775 Site (Buildings 774 and 776) and

SD052-01 Apron 2 Chlorinated Plume Site (Buildings 785 and 786)

Former Griffiss Air Force Base (AFB) Rome, New York

Accompanying this letter please find the "Draft Final Proposed Plan for Soil Vapor Intrusion at SD052-02 Building 775 Site (Buildings 774 and 776) and SD052-01 Apron 2 Chlorinated Plume Site (Buildings 785 and 786)" and responses to USEPA and NYSDEC comments on the draft final document.

Request your comments, or concurrence, as soon as possible but not later than April 22, 2016.

Should you have any questions or concerns please contact me at 518-563-2871 or david.farnsworth@us.af.mil.

David S. Farnsworth

Program Manager/BRAC Environment Coordinator

BRAC Program Execution Branch

Attachments:

- 1. Revised Draft Final Proposed Plan
- 2. Responses to NYSDEC and USEPA Comments

REVISED DRAFT FINAL PROPOSED PLAN

SOIL VAPOR INTRUSION AT SD-052-02 BUILDING 775 SITE (BUILDINGS 774 AND 776) AND SD-052-01 APRON 2 CHLORINATED PLUME SITE (BUILDINGS 785 AND 786) FORMER GRIFFISS AIR FORCE BASE SITE ROME, NEW YORK



Air Force Civil Engineer Center Building 171 2261 Hughes Avenue, Suite 155, Joint Base San Antonio Lackland, TX




TABLE OF CONTENTS

SEC	TION	PAGE
1	INTRODUCTION	1
2	SITE BACKGROUND	
2.1	Site Description	
	2.1.1 Regional	
	2.1.2 Griffiss AFB Operational History	
	2.1.3 Environmental Background	
	Site Description and History	
	2.2.1 Buildings 774 and 776	
	2.2.2 Buildings 785 and 786	
	2.2.3 Geology and Hydrogeology	
3	SUMMARY OF SITE ACTIVITIES	
	Groundwater Investigation/Remedy	
-	3.1.1 SD-052-02 Building 775 Site (Buildings 774 and 776)	
	3.1.2 SD-052-01 Apron 2 Chlorinated Plume Site (Buildings 785 and 786)	
	SVI Investigation	
	3.2.1 SD-052-02 Building 775 Site (Buildings 774 and 776)	
	3.2.2 SD-052-01 Apron 2 Chlorinated Plume Site (Buildings 785 and 786)	
	Feasibility Study	
	Risk Assessment	
	Interim Remedial Action	
3	3.5.1 SD-052-02 Building 775 Site (Buildings 774 and 776)	
	3.5.1.1 SSVM System Components	
	3.5.1.2 Vapor Monitoring Points	
	3.5.1.3 Baseline and Start-up Vapor Monitoring Point Sub-Slab Sampling	
	3.5.1.4 Ongoing Operations and Maintenance - Building 774 and 776	
3	3.5.2 SD-052-01 Apron 2 Chlorinated Plume Site (Buildings 785 and 786)	
	3.5.2.1 SSVM System Components	20
	3.5.2.2 Vapor Monitoring Points	20
	3.5.2.3 Baseline and Start-up Vapor Monitoring Point Sub-Slab Sampling	20
	3.5.2.4 Ongoing Operations and Maintenance - Building 785 and 786	34
3.6	Protectiveness of Interim Remedial Action	34
4	SCOPE AND ROLE OF OPERABLE UNIT	34
5	REMEDIAL ACTION OBJECTIVES	47
6	SUMMARY OF ALTERNATIVES	
7	EVALUATION OF ALTERNATIVES	
8	DESCRIPTION OF THE PREFERRED ALTERNATIVE	
9	COMMUNITY PARTICIPATION	
-		
	Public Meeting	
9.2	<u> </u>	
	Agencies	
10	REFERENCES	
11	GLOSSARY	1

LIST OF TABLES

Table 1	Building 774 Detected Indoor, Outdoor Air and Sub-slab Vapor Analytical Results (2006 and 2008)
Table 2	Building 776 Detected Indoor, Outdoor Air and Sub-slab Vapor Analytical Results (2006 and 2008)
Table 3	Building 785 Detected Indoor, Outdoor Air and Sub-slab Vapor Analytical Results (2006 and 2008)
Table 4	Building 786 Detected Indoor, Outdoor Air and Sub-slab Vapor Analytical Results (2006 and 2008)
Table 5	Building 774 and 776 SSVM Performance Monitoring Sub-slab Vapor, Indoor Air and Outdoor Air Results
Table 6	Building 774 and 776 SSVM Performance Monitoring Influent Air Results 30
Table 7	Building 785 and 786 SSVM Performance Monitoring Sub-slab Vapor, Indoor Air and Outdoor Air Results
Table 8	Building 785 and 786 SSVM Performance Monitoring Influent Air Results 44
	LIST OF FIGURES
Figure 1	Buildings 774, 776, 785, and 786 Site Locations
Figure 2	Building 774 and 776 – 2006 and 2008 SVI Sample Locations
Figure 3	Building 785 and 786 – 2006 and 2008 SVI Sample Locations
Figure 4	Building 774 and 776 SSVM System Layout
Figure 5	Sub-slab TCE Trend Chart for Building 774 (May 2011 through September 2014) 31
Figure 6	Sub-slab TCE Trend Chart for Building 776 (May 2011 through September 2014) 32
Figure 7	Building 785 and 786 SSVM System Layout
Figure 8	Sub-slab TCE Trend Chart for Building 785 (January 2011 through September 2014)
Figure 9	Sub-slob TCE Trand Chart for Building 786 (January 2011 through September 2014)
rigule 9	Sub-slab TCE Trend Chart for Building 786 (January 2011 through September 2014)
Figure 10	Land use Controls/ Institutional Controls - SD-052-01 Apron 2 Chlorinated Plume Site (Buildings 785 and 786)
Figure 11	Land use Controls/ Institutional Controls - SD-052-02 Building 775 Site (Buildings
1.50.011	774 and 776)

iv

LIST OF ACRONYMS

AFB Air Force Base

AFRPA Air Force Real Property Agency

AOC Area of Concern

ARARs Applicable or Relevant and Appropriate Requirements
ATSDR Agency for Toxic Substances and Disease Registry

bgs below ground surface

BRAC Base Realignment and Closure Act

CERCLA Comprehensive Environmental Response, Compensation, and Liability Act

COC Contaminant of Concern

DAF dilution attenuation factor

E&E Ecology and Environment, Inc.

EPA United States Environmental Protection Agency

FFA Federal Facilities Agreement

FPM FPM Remediations, Inc./FPM Group, Ltd.

FS Feasibility Study

ft feet

GAC granulated activated carbon

gpm gallons per minute

HQ Hazard Quotient

in w.g. inches of water gauge IRA Interim Remedial Action

LTM Long Term Monitoring

LUC/IC Land Use Control/Institutional Control

μg/m³ microgram per cubic meter

μg/L microgram per Liter

NCP National Contingency Plan NPL National Priorities List

NYSDEC New York State Department of Environmental Conservation

NYSDOH New York State Department of Health

LIST OF ACRONYMS (continued)

O&M operations and maintenance

ppb parts per billion

RAB Restoration Advisory Board
RAO Remedial Action Objective
RI Remedial Investigation
ROD Record of Decision
ROI Radius of Influence
RSLs Region Screening Levels

SAC Strategic Air Command

scfm standard cubic feet per minute

sq ft square feet

SSVM sub-slab vapor mitigation SVI Soil Vapor Intrusion

TCE trichloroethylene

VC vinyl chloride

VMP vapor monitoring point VOC Volatile Organic Compound

1 INTRODUCTION

This Proposed Plan is issued by the United States Air Force (Air Force) following consultation with the United States Environmental Protection Agency (EPA), the New York State Department of Environmental Conservation (NYSDEC), and the New York State Department of Health (NYSDOH). The Air Force recommends soil vapor intrusion (SVI) mitigation by horizontal subslab depressurization at SD-052-02 Building 775 Site (Buildings 774 and 776) and SD-052-01 Apron 2 Chlorinated Plume Site (Buildings 785 and 786) at the former Griffiss Air Force Base (AFB). The recommended action addresses the vapor intrusion potential associated with the contaminated groundwater at SD-052-02 Building 775 and SD-052-01 Apron 2 Chlorinated Plume Sites as recommended by the Record of Decision for the On-Base Groundwater Area of Concern (AOC) (Air Force Real Property Agency [AFRPA], December 2008).

This document has been prepared in accordance with public participation requirements of the Comprehensive Environmental Response, Compensation, and Liability Act (CERCLA) of 1980, as amended, the National Contingency Plan (NCP), and the former Griffiss AFB Federal Facility Agreement (FFA). In this document, the Air Force, EPA, NYSDEC, and NYSDOH will be referred to as "the agencies." This proposed plan summarizes the previous investigations conducted at the sites and SVI mitigation alternatives presented in the Feasibility Study (FS). As a result of the ongoing Interim Remedial Action (IRA), only three alternatives from the FS are evaluated in this Proposed Plan. The IRA for SVI mitigation using horizontal sub-slab depressurization is discussed further in Section 3 (Summary of Site Activities).

This plan is intended to elicit public comments on the proposal for SVI mitigation by continuing operations of the horizontal sub-slab depressurization at the sites. The final decision or Record of Decision (ROD) will be made only after the public comment period has ended and responses and information submitted during this time period have been reviewed and considered. Please refer to the Community Participation section at the end of this document for information on submitting public comments.

Components for this document include a Remedial Investigation (RI) Report and FS for groundwater and SVI. The Air Force delivered the draft-final RI report covering 31 AOCs to the EPA and NYSDEC on December 20, 1996. Additional site-specific reports for these sites included: the final RI for Nosedocks/Apron 2 (FPM Group, Ltd., April 2004), the final FS for Building 775 (Ecology and Environment, Inc. [E&E], April 2005), and the FS for Nosedocks/Apron 2 (FPM Group, Ltd., May 2005). These documents cover the groundwater contamination at SD-052-02 Building 775 and SD-052-01 Apron 2 Chlorinated Plume Sites. A ROD for the On-Base Groundwater AOC was signed by the EPA in March 2009 and recommended that the SVI potential would be addressed separately. Documents that address the SVI potential include Assumptions and Screening Levels for SVI Evaluation (Air Force, October 2007), a SVI Evaluation at Buildings 774, 776, 785, 786, and 817 (FPM Remediations, Inc. (FPM), July 2008), a FS conducted in 2008 (FPM, February 2010), the Work Plan for Sub-Slab Vapor Mitigation Design (FPM, February 2011), Completion Report Sub-Slab Vapor Mitigation Systems, Buildings 774, 776, 785 and 786 (FPM, February 2013), and the Quarterly Operations and Maintenance Report for SD-052-02 Building 775 Site (Buildings 774 and 776) and SD-052-01 Apron 2

1

Chlorinated Plume Site (Buildings 785 and 786) Sub-slab Vapor Mitigation Systems (3rd Quarter/2014) (FPM, February 2015).

2 SITE BACKGROUND

2.1 **Site Description**

2.1.1 **Regional**

The former Griffiss AFB covered approximately 3,552 contiguous acres in the lowlands of the Mohawk River Valley in Rome, Oneida County, New York. Topography within the valley is relatively flat, with elevations on the former Griffiss AFB ranging from 435 to 595 feet (ft) above mean sea level. Three Mile Creek, Six Mile Creek (both of which drain into the New York State Barge Canal, located to the south of the base), and several state-designated wetlands are located on the former Griffiss AFB, which is bordered by the Mohawk River on the west. Due to its high average precipitation and predominantly silty sands, the former Griffiss AFB is considered a groundwater recharge zone.

2.1.2 Griffiss AFB Operational History

The mission of the former Griffiss AFB varied over the years. The base was activated on February 1, 1942, as Rome Air Depot, with the mission of storage, maintenance, and shipment of material for the U.S. Army Air Corps. Upon creation of the U.S. Air Force in 1947, the depot was renamed Griffiss AFB. The base became an electronics center in 1950, with the transfer of Watson Laboratory Complex (later Rome Air Development Center [1951], Rome Laboratory, and then the Information Directorate at Rome Research Site, established with the mission of accomplishing applied research, development, and testing of electronic air-ground systems). The 49th Fighter Interceptor Squadron was also added. The Headquarters of the Grounds Electronics Engineering Installations Agency was established in June 1958 to engineer and install ground communications equipment throughout the world.

On July 1, 1970, the 416th Bombardment Wing of the Strategic Air Command (SAC) was activated with the mission of maintenance and implementation of both effective air refueling operations and long-range bombardment capability.

Griffiss AFB was designated for realignment under the Base Realignment and Closure Act (BRAC) in 1993 and 1995, resulting in deactivation of the 416th Bombardment Wing in September 1995. The Information Directorate at Rome Research Site and the Northeast Air Defense Sector will continue to operate at their current locations; the New York Air National Guard operated the runway for the 10th Mountain Division deployments until October 1998, when they were relocated to Fort Drum. The Defense Finance and Accounting Services has established an operating location at the former Griffiss AFB.

2.1.3 Environmental Background

As a result of the various national defense missions carried out at the former Griffiss AFB since 1942, hazardous and toxic substances were used and hazardous wastes were generated, stored, or disposed at various sites on the installation. The defense missions involved, among others, procurement, storage, maintenance, and shipping of war material; research and development; and aircraft operations and maintenance.

Numerous studies and investigations under the United States Department of Defense Installation Restoration Program have been carried out to locate, assess, and quantify the past toxic and hazardous waste storage, disposal, and spill sites.

These investigations included a records search in 1981, interviews with base personnel, a field inspection, compilation of an inventory of wastes, evaluation of disposal practices, and an assessment to determine the nature and extent of site contamination; Problem Confirmation and Quantification studies (similar to what is now designated a Site Investigation) in 1982 and 1985; soil and groundwater analyses in 1986; a base-wide health assessment in 1988 by the U.S. Public Health Service, Agency for Toxic Substances and Disease Registry (ATSDR); base-specific hydrology investigations in 1989 and 1990; a groundwater investigation in 1991; and site-specific studies and investigations between 1989 and 1995. The ATSDR issued a Public Health Assessment for Griffiss AFB, dated October 23, 1995, and an addendum, dated September 9, 1996.

Pursuant to Section 105 of CERCLA, Griffiss AFB was included on the National Priorities List (NPL) on July 15, 1987. On August 21, 1990, the agencies entered into an FFA under Section 120 of CERCLA. On March 20, 2009, 2,897.2 acres were deleted from the NPL. These sites are within the 655 acres remaining on the NPL. Under the terms of the FFA, the Air Force was required to prepare and submit numerous reports to the EPA and NYSDEC for review and comment. These reports address remedial activities that the Air Force is required to undertake under CERCLA and include identification of AOCs on base. A scope of work for a RI, a work plan for the RI, including a sampling and analysis plan and a quality assurance project plan, a baseline risk assessment, a community relations plan and an RI report were developed. Sitespecific reports produced by the Air Force are listed in Section 1 (Introduction).

This proposed plan for SVI mitigation is based on the results from the FS conducted in 2008 for SVI at Buildings 774, 776, 785, and 786 and evaluation of the ongoing IRA. The FS evaluated all available alternatives based on:

- Evaluation of potential threats to human health and the environment,
- Prevention of Volatile Organic Compounds (VOCs) from entering the interior of buildings, and
- Technical and cost effectiveness.

For the FS, soil vapor analytical results were compared to the Air Force Industrial/Commercial SVI Screening Levels. The SVI risk-based screening values were calculated using conservative exposure assumptions for human health to indoor air and soil vapor under an industrial/commercial scenario.

The IRA, horizontal sub-slab depressurization, was implemented by the Air Force following the FS. The purpose of the IRA was to evaluate the effectiveness of horizontal sub-slab depressurization. Under the IRA and future remedial actions, protectiveness of the remedy will be evaluated using applicable NYSDOH criteria, applicable EPA Regional Screening Levels (RSLs), or a site-specific human health risk assessment prepared in accordance with EPA guidelines.

2.2 Site Description and History

2.2.1 Buildings 774 and 776

These two buildings are located between Phoenix Drive and Patrol Road at the former Griffiss AFB in Rome, New York (Figure 1). The SVI potential at these buildings is a result of contaminated groundwater associated with the SD-52-02 Building 775 Site.

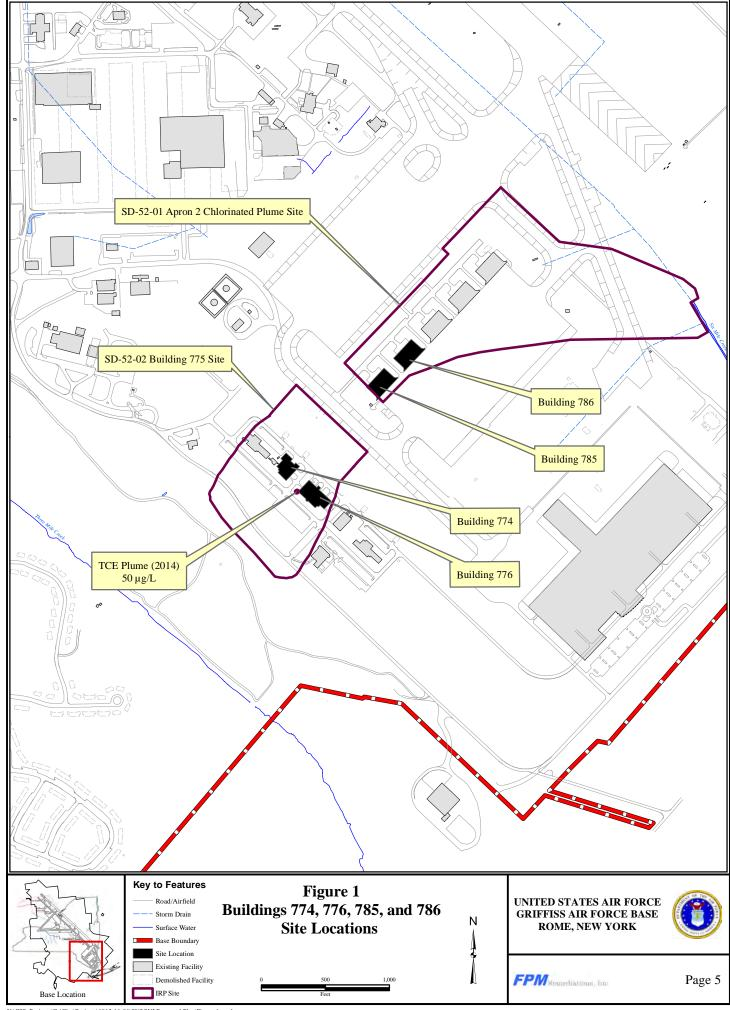
Building 774 is a one-story office building, approximately 18,990-square feet (sq ft) in size, is currently occupied by a computer/security firm. The building is occupied on work days from 8 AM to 5 PM by approximately 45 people. Building 774 was built in 1959, but underwent major renovations in 2000. New windows and doors were installed along with 36 new air handlers including new air ducts in ceilings and new cooling towers. The building's foundation is an 8-inch thick concrete slab with no basement. The floors are mostly carpeted except for the bathrooms, janitor's closet and boiler room where floor drains exist.

Building 776 is a one-story office building and is approximately 27,410-sq ft. The building is currently occupied by a software development firm. The building is occupied on work days from 7 AM to 6 PM by approximately 80 people. Building 776 was built in 1959, but underwent major renovations in 2002. New windows, which do not open, and doors were installed, the interior was refinished and most floors were covered with new carpeting. Heat and outdoor air are provided through 43 heat pumps. The building is built on a 3.5 to 6-inch thick concrete slab, with no basement. Several floor drains exist in bathrooms and one crack was observed in the concrete floor near the southeastern entrance door.

2.2.2 **Buildings 785 and 786**

Buildings 785 and 786 are located on the southwestern corner of Apron 2 between Aprons 1 and 2 (Figure 1). The SVI potential at these buildings is a result of contaminated groundwater associated with the Apron 2 Chlorinated Plume Site (SD-52-01).

Each building is 28,251-sq ft and is currently an unoccupied airplane hanger. The buildings are largely open with several first and second floor offices on the buildings' interior perimeters. Buildings 785 and 786 were built in 1959 on a 13.5 to 14-inch thick, unsealed concrete slab. These buildings served as aircraft maintenance facilities (nose docks) and were taken out of service in 1995 after the Griffiss AFB was realigned. Building 786 was occupied for a few years



by a pallet refurbishing company until 2002. From 2002 to 2013, the buildings were used for equipment storage. During that time, all heating and air handling equipment were in a state of disrepair and assumed inoperable. In addition, the buildings were poorly sealed due to broken windows, open hangar doors, and missing exterior sheet metal. Renovations at Buildings 785 and 786 were initiated in the summer of 2013 and are currently ongoing. The renovations include repairs to the hangar doors, exterior sheet metal, and windows, repairs to electrical and heating systems, interior and exterior painting, and removal of first and second floor offices. Once the renovations are complete, both buildings will be used as aircraft hangars according to airport representatives.

2.2.3 Geology and Hydrogeology

Buildings 774 and 776 are located on SAC hill which is an elevated area in the southeast section of the former Griffiss AFB, overlooking the Aprons. The immediate area around the building is flat with little or no elevation difference. The area is covered with grass, asphalt parking lots, roads, and concrete walkways. Past investigations have indicated that the groundwater flow direction is in the south-southwesterly direction towards Landfill 6.

The aquifer is comprised of silty sands with an average thickness extending from 60 ft below ground surface (bgs) to 120 ft bgs, where shale bedrock is encountered. Due to a relatively flat gradient, average groundwater velocities at this site are slow and have been estimated at approximately 10 ft per year. Higher velocities may exist in discontinuous seams of coarse sand and gravel. Contamination is not found in the bedrock.

The immediate area surrounding Buildings 785 and 786 is relatively flat, mostly covered with reinforced concrete and has little or no elevation difference. A groundwater divide exists at Building 786, which causes low groundwater velocities in the area. Past investigations have indicated that flow direction is in the northeasterly direction towards Six Mile Creek.

3 SUMMARY OF SITE ACTIVITIES

3.1 Groundwater Investigation/Remedy

3.1.1 SD-052-02 Building 775 Site (Buildings 774 and 776)

SD-052-02 Building 775 Site (Buildings 774 and 776) is associated with a trichloroethylene (TCE) contaminated groundwater plume. The Building 775 Site plume is located downgradient and south of former maintenance facilities in Buildings 774 and 776 and former fuel pump house Building 775. Solvent use in Building 774 is thought to be a primary source of contamination. Solvent use was widespread in these facilities in the 1950s, 1960s, and early 1970s. The contaminated groundwater is assumed to be the source of the contaminated soil vapors.

Groundwater sampling in September 2004 showed that monitoring well 775VMW-5, located near the corner of Building 776, is the only well near Buildings 774 and 776 that contains significant levels of TCE (99 microgram per liter ($\mu g/L$)). Most of the Building 775 plume appears to have migrated south toward Landfill 6. In the September 2004 sampling round, the maximum TCE

concentration detected was 134 μ g/L at well 775MW-20 (located near the leading edge of the plume adjacent to Perimeter Road). TCE was detected at 132 μ g/L in well 775VMW-10, which is also located near the leading edge of the plume adjacent to Perimeter Road. The TCE exceedances at both 775MW-10 and -20 were detected in the bottom half of the sandy aquifer (screened intervals from 88 to 120 ft bgs). In November 2006, TCE exceedances were reported in eight monitoring wells 775MW-2, -5, -6, -8, -10, -20, -27, and -28, ranging from 5.76 to 82 μ g/L.

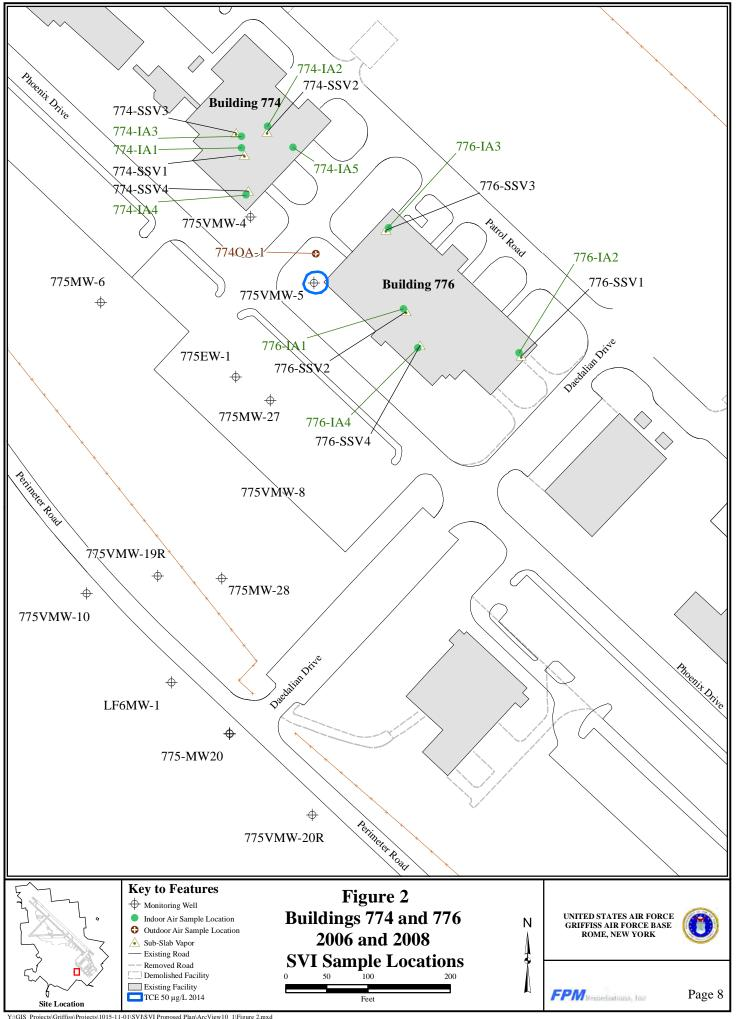
The groundwater remedy for the SD-52-02 (Building 775 Site AOC) has been implemented in accordance with the On-Base Groundwater AOC ROD which was signed by the EPA in March 2009. The selected remedy is a groundwater extraction system with discharge to an off-site treatment facility. The groundwater extraction system is designed to contain the contaminated plume (> 50 μ g/L) and extract the contaminants from the aquifer. Initially, one extraction well (775EW-1) was installed but deemed inappropriate for groundwater extraction. It was replaced by a replacement extraction well (775EW-1R) and an additional extraction well (775EW-3). 775EW-1 was converted to a monitoring well. 775EW-1R and 775EW-3 were connected with a force main and the extracted contaminated groundwater is discharged to the existing sanitary sewer system for treatment at the City of Rome Water Pollution Control Facility.

The groundwater extraction and discharge system was started up on January 5, 2009. The system was fine tuned in January-March 2009 and has continued to operate since March 2009. The initial system design extraction pump rate of 4 gallons per minute (gpm) has decreased over the first year of operation and stabilized around 3.2 gpm. The size of the 50 μ g/L TCE plume decreased significantly since 2006, and have remained stable during the 2009 through 2014 performance monitoring sampling events. Results from the most recent sampling event (2014) showed that the TCE concentration in the vicinity of the system was 55.4 J μ g/L (775VMW-5). The J data qualifier indicates that the concentration is an estimate. The 2014 TCE plume and monitoring wells in the vicinity of Buildings 774 and 776 are illustrated on Figure 2.

3.1.2 SD-052-01 Apron 2 Chlorinated Plume Site (Buildings 785 and 786)

SD-052-01 Apron 2 Chlorinated Plume Site (Buildings 785 and 786) is associated with a TCE contaminated groundwater plume. An RI was performed in 2002 and 2003 in which two chlorinated plumes (referred to as the southern and northern plumes) were delineated at Apron 2 and the surroundings areas. The three primary contaminants present in the groundwater that exceed NYSDEC Class GA Groundwater Standards are TCE and its breakdown products cis-1,2 DCE and vinyl chloride (VC). The source of the contamination is assumed to be extended use of chlorinated solvents in the nosedock facilities (Buildings 782 through 786), with potential leaks due to floor drains, sewer lines, and oil water separators.

Several petroleum contaminated plumes originating from the Apron 2 fueling system are present and commingle with the southern chlorinated groundwater plume in the area. Significant reductive dechlorination is occurring and TCE exceedances are present only at the source (near Building 785). TCE is almost completely degraded to cis-1,2 DCE and VC downgradient of the source and it appears that no significant source of TCE remains at the site. Recent sampling data



(2014) for TCE, cis-1,2 DCE, and VC showed maximum concentrations of 11.6 μ g/L, 51 μ g/L, and 35.6 μ g/L, respectively. The 2014 TCE and cis-1,2 DCE plumes in the vicinity of Buildings 785 and 786 are illustrated on Figure 3. Several long term monitoring (LTM) programs for petroleum and performance monitoring for chlorinated groundwater contamination are ongoing at Apron 2 to monitor and track contamination. The groundwater remedy for the SD-52-01 (Apron 2 Chlorinated Plume Site AOC) has been implemented in accordance with the On-Base Groundwater AOC ROD which was signed by the EPA in March 2009. The selected remedy is monitoring natural attenuation using the ongoing physical, chemical, and natural biological processes that reduce the contaminants within the aquifer. Based on previous investigations and studies, it has been determined that natural attenuation is evident at the Apron 2 Chlorinated Plume Site. Currently, thirteen monitoring wells and three surface water sampling locations are sampled. Target VOC concentrations remain stable or are decreasing at Apron 2.

3.2 SVI Investigation

3.2.1 SD-052-02 Building 775 Site (Buildings 774 and 776)

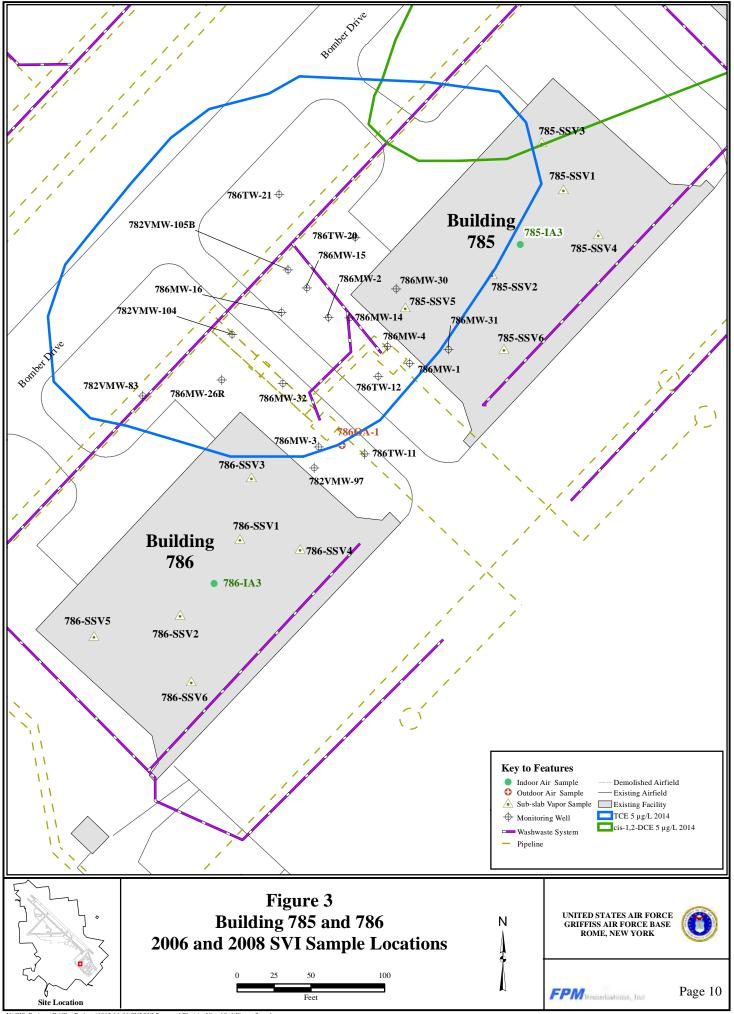
In September 2006, E&E performed an SVI evaluation consisting of sub-slab vapor samples from Buildings 774 and 776. The results indicated that chloroform and TCE were present at concentrations above their respective Air Force screening levels. The indoor air samples collected from both buildings indicated that these same contaminants were present but at levels below the screening values.

E&E performed an additional SVI survey at Buildings 774 and 776 between October 2006 and February 2007. As part of this survey:

- Four soil vapor samples were collected from open grassy areas south of the buildings towards Perimeter Road (Figure 2).
- Two sub-slab vapor samples collected in each Buildings 774 and 776.
- Two indoor air samples collected in each building, and
- One outdoor air sample collected between the two buildings.

The results indicated that the soil vapor samples showed TCE detections up to 70 microgram per cubic meter ($\mu g/m^3$) (775-SV-03), the sub-slab samples showed TCE concentrations up to 1,700 $\mu g/m^3$ at Building 774 and 3,000 $\mu g/m^3$ at Building 776. The indoor samples showed TCE concentrations up to 2.4 $\mu g/m^3$ in Building 774 and 4.4 $\mu g/m^3$ in Building 776. The AF screening levels for sub-slab vapor was 409 $\mu g/m^3$ and 41 $\mu g/m^3$ in indoor air.

After the initial SVI survey, a meeting was held between the Air Force, Air Force Institute for Operational Health, NYSDEC, NYSDOH, and the EPA on December 13, 2007 to discuss the SVI survey findings. During this meeting, an agreement was reached that these buildings required additional investigation to confirm the 2006 survey results. It should be noted that in the meeting it was decided that chloroform has been determined not to be a COC (FPM, April 2008). A subsequent SVI investigation was performed by FPM in April/May 2008. During this



survey the following samples were collected:

- Four sub-slab vapor samples from beneath Buildings 774 and 776 (each),
- Four indoor air samples from within each building, and
- One outdoor background air sample.

The indoor air TCE concentrations reported for Building 774 during the April 2008 sampling event were two orders of magnitude higher than those reported during the 2006 sampling event. Concentrations that exceeded screening criteria ranged from 236 μ g/m³ (774IA-4) to 559 μ g/m³ (774IA-2). Further investigation revealed, that prior to this sampling event, building renovations were performed which included removal of old carpet glue using solvents. Indoor air results for Building 776 were comparable to the previous results. Indoor and outdoor air samples were recollected from Building 774 in May 2008 due to the apparently skewed results. All of the May 2008 results indicated that indoor air TCE concentrations were comparable to the 2006 results. The indoor/outdoor sampling results for Building 774 and 776 are provided in Table 1 and 2, respectively.

The sub-slab TCE vapor results for Building 774 were within the same order of magnitude as those reported in 2006 with two exceedances of 490 $\mu g/m^3$ and 590 $\mu g/m^3$ at locations 774SSV-1 and 774SSV-2, respectively. The sub-slab vapor concentrations reported in Building 776 were lower than those reported in 2006 and did not exceed initial screening levels. The sub-slab vapor sampling results for Building 774 and 776 are provided in Table 1 and 2, respectively.

3.2.2 SD-052-01 Apron 2 Chlorinated Plume Site (Buildings 785 and 786)

E&E performed an initial SVI survey at Buildings 785 and 786 between October 2006 and February 2007. As part of this investigation the following samples were collected (Figure 3):

- No soil vapor samples were collected in October 2006 from around Buildings 785 and 786 because the soil was saturated from the ground surface to more than 8 ft bgs and NYSDOH guidelines suggest that no sample be collected under these conditions.
- Ten sub-slab vapor samples and one duplicate sample were collected in October 2006. Two samples from each building were collected from beneath the concrete floors of Buildings 785 and 786 (two samples were collected due to the large size of each of the buildings). The samples were centrally located within the buildings because the center of the building typically exhibits the highest levels of sub-slab vapor.
- Two indoor air samples were collected in the same locations as the sub-slab samples previously collected.
- One outdoor air sample was collected between Buildings 785 and 786.

The results indicated that the sub-slab samples showed TCE concentrations up to $11,000 \,\mu\text{g/m}^3$ at Building 785 and $81,000 \,\mu\text{g/m}^3$ at Building 786. The indoor samples showed TCE concentrations up to $2.72 \,\mu\text{g/m}^3$ in Building 785 and $0.43 \,\mu\text{g/m}^3$ in Building 786.

Several other contaminant of concerns (COCs) (e.g. benzene) were reported in the sub-slab vapor and indoor air samples, but were either detected below screening levels, detected in the

Table 1
Building 774 Detected Indoor, Outdoor Air, and Sub-slab Vapor Analytical Results (2006 and 2008)

						Dunuing /	. Detected I	nuovi, Outuv	or min, and	ous sus vup	or randing treu.	11000110 (200	70 unu 2000)							
Sample Location		774IA-1			774IA-2		774	IA-3	774	IA-4	774IA-5		774OA-1		774	SSV-1	7745	SSV-2	774SSV-3	774SSV-4
Sample ID	774-IA1	774IA1BB	774IA1CA	774-IA2	774IA2BB	774IA2CA	774IA3BB	774IA3CA	774IA4BB	774IA4CA	774IA5CA	774-OA1	774OA1BB	774OA1CA	774-SSV1	774SSV1BB	774-SSV2	774SSV2BB	774SSV3BB	774SSV4BB
Sample Type	Indoor	Indoor	Indoor	Indoor	Indoor	Indoor	Indoor	Indoor	Indoor	Indoor	Indoor	Outdoor	Outdoor	Outdoor	SSV	SSV	SSV	SSV	SSV	SSV
Sample Date	12/20/2006	4/15/2008	5/29/2008	12/20/2006	4/15/2008	5/29/2008	4/15/2008	5/29/2008	4/15/2008	5/29/2008	5/29/2008	12/20/2006	4/15/2008	5/29/2008	10/24/2006	4/15/2008	10/24/2006	4/15/2008	4/15/2008	4/15/2008
Sample Depth (ft above ground - Indoor and Outdoor and ft bgs for SSV)	5	5	5	5	5	5	5	5	5	5	5	5	5	5	1	1	1	1	1	1
Sample Collection Duration (hr)	8	12	12	8	12	12	12	12	12	12	12	8	8	8	8	12	8	12	12	12
Volatiles (TO-15) in µg/m ³																				
cis-1,2-dichloroethene	U	1.57 J	0.685	U	U	U	U	U	U	U	U	U	U	U	U	U	U	U	0.64	0.60
trichloroethylene (tce)	2.4	347*	3.99*	3.4*	559*	4.21*	389*	4.7*	236*	2.13	6.61*	U	0.492	U	1700*	490*	810*	590*	66*	69*
vinyl chloride	U	0.13 J	U	U	U	U	U	U	U	U	U	U	U	U	U	U	U	U	U	U

Notes:

μg/m³: microgram per cubic meter.

Exceedance of the Air Force Industrial/Commercial SVI Screening Level

J - The analyte was positively identified, but the quantitation is an approximation.

U - Not detected.

^{*-} TCE above EPA Industrial Regional Screening Level (3 µg/m3)

Table 2
Building 776 Detected Indoor, Outdoor Air, and Sub-slab Vapor Analytical Results (2006 and 2008)

The state of the s												
Sample Location	776	IA-1	776	IA-2	776IA-3	776IA-4	7768	SSV-1	7768	SSV-2	776SSV-3	776SSV-4
Sample ID	776-IA1	776IA1BB	776-IA2	776IA2BB	776IA3BB	776IA4BB	776-SSV1	776SSV1BB	776-SSV2	776SSV2BB	776SSV3BB	776SSV4BB
Sample Type	Indoor	Indoor	Indoor	Indoor	Indoor	Indoor	SSV	SSV	SSV	SSV	SSV	SSV
Sample Date	12/20/2006	4/15/2008	12/20/2006	4/15/2008	4/15/2008	12/20/2006	10/24/2006	4/15/2008	10/24/2006	4/15/2008	4/15/2008	4/15/2008
Sample Depth (ft above ground - Indoor and Outdoor and ft bgs for SSV)	5	5	5	5	5	5	1	1	1	1	1	1
Sample Collection Duration (hr)	8	12	8	12	12	12	8	12	8	12	12	12
Volatiles (TO-15) in µg/m ³												
cis-1,2-dichloroethene	U	U	U	U	U	U	U	U	U	U	0.64	U
trichloroethylene (tce)	4.4*	3.28 M*	2.9	2.35	2.51	2.62	3000*	6.9	700*	110*	120*	230*
vinyl chloride	U	U	U	U	U	U	U	U	U	U	U	U

Notes:

M - A matrix effect was reported in the sample.

U - Not detected.

μg/m³: microgram per cubic meter.

Exceedance of the Air Force Industrial/Commercial SVI Screening Levels

*- TCE above EPA Industrial Regional Screening Level (3 $\mu g/m3$)

outdoor air sample, or not deemed to be a COC for this site. As part of the sampling procedures, site investigations and product inventories were performed. It was noted that several pallets which held drums of motor oil, paint cans, buckets, and pails were located on the southwestern side of Building 785. In Building 786, a forklift, compressed gas and propane cylinders, a container of motor oil, and a bucket of hydraulic oil were reported. A hand-held parts per billion (ppb)-RAE meter was used to measure total VOC concentrations at these locations where readings ranged from 0 to 2,800 ppb. The highest concentration was detected in Building 785 near the pallets.

As previously discussed, FPM performed a follow-up SVI investigation at Buildings 785 and 786 in April 2008 to confirm the results of the 2006 SVI survey. During this follow-up the following samples were collected (Figure 3):

- Six sub-slab vapor samples from each buildings,
- One indoor air sample from each building, and
- One outdoor air sample from between Buildings 785 and 786.

The indoor air TCE concentrations reported for Building 785 during this sampling round were similar in magnitude as those reported in the 2006 sampling round. A low detection of TCE (0.655 $\mu g/m^3$ at 785IA-3) and several low petroleum detections were reported. Indoor air results for Building 786 were comparable to the previous results and no TCE or daughter products were detected. The indoor/outdoor sampling results for Building 785 and 786 are provided in Table 3 and 4, respectively.

Sub-slab vapor results for Building 785 were one to two orders of magnitude lower than the previous results. However, there was one exceedance that was reported for sampling location 785-SSV6 (2,200 $\mu g/m^3$). Sub-slab vapor results for Building 786 were lower but the same order of magnitude as the previous results. TCE concentrations ranged from 69 $\mu g/m^3$ at 786SSV-3 to 19,000 $\mu g/m^3$ at 786SSV-1 (previous concentration at 786SSV-1 was 81,000 $\mu g/m^3$). In total, four TCE exceedances were reported at sampling locations 786-SSV1, -SSV2, -SSV5, and -SSV6. The sub-slab vapor sampling results for Building 785 and 786 are provided in Table 3 and 4, respectively.

3.3 Feasibility Study

The purpose of the FS was to evaluate SVI mitigation alternatives for Buildings 774, 776, 785, and 786. SVI mitigation prevents the potential for soil vapor contaminants from entering the buildings and/or otherwise mitigates the vapors upon their entry for the protection of indoor occupants. SVI mitigation evaluation and implementation was performed in parallel to, but distinct from, the ongoing source remediation. All 2006 and 2008 SVI investigation and evaluation results were comprehensively reviewed and evaluated during the preparation of the 2009 FS. Based on the evaluation results of the Feasibility Study, the preferred alternative is horizontal sub-slab depressurization. The FS is located on the AFCEC administrative record website at http://afcec.publicadmin-Record.us.af.mil

Table 3
Building 785 Detected Indoor, Outdoor Air, and Sub-slab Vapor Analytical Results (2006 and 2008)

									2000 and 200				
Sample Location	785IA-1	785IA-2	785IA-3	7860	OA-1	785S	SV-1	785S	SV-2	785SSV-3	785SSV-4	785SSV-5	785SSV-6
Sample ID	785-IA1	785-IA2	785IA3BB	786-OA1	786OA1BB	B785-SSV1	785SSV1BB	B785-SSV2	785SSV2BB	785SSV3BB	785SSV4BB	785SSV5BB	785SSV6BB
Sample Type	Indoor	Indoor	Indoor	Outdoor	Outdoor	SSV	SSV	SSV	SSV	SSV	SSV	SSV	SSV
Sample Date	12/20/2006	12/20/2006	4/17/2008	12/20/2006	4/18/2008	10/24/2006	4/17/2008	10/24/2006	4/17/2008	4/17/2008	4/17/2008	4/17/2008	4/17/2008
Sample Depth (It above ground -	_	_	_	_	_	_	4						_
Indoor and Outdoor and ft bgs for	5	5	5	5	5	1	1	1	1	1	1	1	1
Sample Collection Duration (hr)	12	12	12	12	12	8	12	8	12	12	12	12	12
Volatiles (TO-15) in µg/m ³													
1,2,4-trimethylbenzene	NA	NA	1.30	U	0.949	NA	1.9 M	NA	2.3 M	2.9 M	4 M	3.4 M	9 M
1,3,5-trimethylbenzene	NA	NA	0.650 F	U	U	U	0.70 F	U	0.9 M	1.1 M	1.6 M	1.6 M	3.5 M
benzene	1.1	1.1	0.617	0.96	0.617	U	10	15	3.5 J	17	19 M	14	20
cis-1,2-dichloroethene	U	U	U	U	U	75	13	U	0.69 J	0.48 F	14 M	0.52 F	56
ethylbenzene	NA	NA	0.441 F	NA	U	U	1 M	U	1.9 M	1.8 M	2.4 M	3 M	4 M
m,p-xylene (sum of isomers)	NA	NA	1.28 F	NA	0.883 F	U	2.7 M	U	4.4 M	6.3 M	8.8 M	10 F	12 F
Naphthalene	NA	NA	1.33	NA	U	NA	1.2 M	NA	1.9 M	1.2 M	1.4 M	1.8 M	1.6 M
o-xylene	NA	NA	0.485 F	NA	0.441 F	U	1.1 M	U	1.6 M	1.9 M	2.8 M	4.9 M	3.3 M
tetrachloroethylene (pce)	U	U	U	U	U	U	U	U	U	U	U	U	U
toluene	NA	NA	2.72	NA	1.49	60	5.5 M	13	5.1 M	12 M	18 M	64	28 M
trichloroethylene (tce)	U	U	0.655	U	U	11000*	110*	2300*	430 J*	220*	11 M	180*	2200*
vinyl chloride	U	U	U	U	U	U	U	U	U	U	U	U	U

Notes:

NA- Not Available

U - Not detected.

F - The analyte was detected above the method detection limit (MDL), but below the reporting limit (RL).

J- The analyte was positvely identified, but the quantitation is an approximation.

Exceedance of the Air Force Industrial/Commercial SVI Screening Levels

^{*-} TCE above EPA Industrial Regional Screening Level (3 µg/m3)

Table 4 Building 786 Detected Indoor, Outdoor Air, and Sub-slab Vapor Analytical Results (2006 and 2008)

Sample Location	786IA-1	786IA-2	786IA-3	7860)A-1	7868	SV-1	7868	SV-2	786SSV-3	786SSV-4	786SSV-5	786SSV-6
Sample ID	786-IA1	786-IA2	786IA3BB	786-OA1	786OA1BB	B786-SSV1	786SSV1BB	B786-SSV2	786SSV2BB	786SSV3BB	786SSV4BB	786SSV5BB	786SSV6BB
Sample Type	Indoor	Indoor	Indoor	Outdoor	Outdoor	SSV	SSV	SSV	SSV	SSV	SSV	SSV	SSV
Sample Date	12/20/2006	12/20/2006	4/18/2008	12/20/2006	4/18/2008	10/24/2006	4/18/2008	10/24/2006	4/18/2008	4/18/2008	4/18/2008	4/18/2008	4/18/2008
Sample Depth (ft above ground - Indoor and Outdoor and ft bgs for	5	5	5	5	5	1	1	1	1	1	1	1	1
Sample Collection Duration (hr)	8	8	12	12	12	8	12	8	12	12	12	12	12
Volatiles (TO-15) in μg/m ³													
1,2,4-trimethylbenzene	NA	U	0.749	U	0.949	NA	3.9 M	NA	4.8 M	4.5 M	4.2 M	170	4.8 M
1,3,5-trimethylbenzene	NA	U	U	U	U	U	1.6	U	1.8 M	1.7 M	1.5 M	58	2 M
benzene	1.2	1.2	0.747	0.96	0.617	U	29	24 J	21	21	35	36 M	16
cis-1,2-dichloroethene	U	U	U	U	U	480	230	U	12	1.2 M	U	3.1 M	5.4
ethylbenzene	NA	NA	U	NA	U	U	2.3 M	U	3.1 M	2.3 M	2.9 M	29 M	2.3 M
m,p-xylene (sum of isomers)	NA	NA	0.750 F	NA	0.883 F	U	9 M	U	8.4 F	8.9 M	8.4 F	91 M	9.2 M
Naphthalene	NA	NA	1.01 J	NA	U	NA	1.3 M	NA	2.1 M	2.6 M	1.2 M	27 M	1.5 M
o-xylene	NA	NA	U	NA	0.441 F	U	3 M	U	3.9 M	2.8 M	3.8 M	57 M	3 M
tetrachloroethylene (pce)	U	0.896 F	U	U	U	2200	70	U	0.97 F	U	U	57 M	23
toluene	NA	NA	1.92	NA	1.49	U	21	U	14	12	20	75 M	15
trichloroethylene (tce)	0.43 J	U	U	U	U	81000*	19,000 J*	4,700 J*	1500*	69*	320*	3600*	6,500 M*
vinyl chloride	U	U	U	U	U	U	M	U	U	U	U	U	U

Notes:

F - The analyte was detected above the method detection limit (MDL), but below the reporting limit (RL).

J- The analyte was positvely identified, but the quantitation is an approximation.

NA- Not Available

 $[\]mu g/m^3 \colon microgram \ per \ cubic \ meter.$ Exceedance of the Air Force Industrial/Commercial SVI Screening Levels

^{*-} TCE above EPA Industrial Regional Screening Level (3 µg/m3)

3.4 Risk Assessment

The risk assessment included the evaluation of indoor air concentrations and sub-slab vapor data that includes a conservative dilution attenuation factor (DAF) of 10. This evaluation included potential cancer risks and non-cancer health hazards from exposures to VOCs in indoor air at Buildings 774, 776, 785 and 786. The indoor air concentrations were within the acceptable risk range established under the NCP of 1 x 10⁻⁶ to 1 x 10⁻⁴ (one in a million to one in ten thousand) and below the goal of protection of a Hazard Quotient (HQ) of 1 for all chemicals.

The evaluation of the baseline sampling event results (March 2011 through August 2011) showed that the highest indoor air concentrations found among the VOCs was TCE. Several indoor air sample results indicated TCE concentrations above EPA industrial screening level for indoor air but within the acceptable range associated with a cancer risk of 1 x 10^{-6} (3 $\mu g/m^3$) to 10^{-4} (300 $\mu g/m^3$). The indoor air TCE concentrations were 4.4 $\mu g/m^3$ at Building 774, 3.6 $\mu g/m^3$ at Building 776, 1.1 $\mu g/m^3$ at Building 785, and 2.5 $\mu g/m^3$ at Building 786. All TCE concentrations were below the non-cancer HQ of 1 (8.8 $\mu g/m^3$).

A separate analysis was conducted for sub-slab vapor concentrations assuming a conservative DAF of 10 between sub-slab vapor and indoor air results of a concentration of 30 μ g/m³ in sub-slab vapor at a risk of 1 x 10⁻⁶ and a concentration of 3,000 μ g/m³ at a cancer risk of 1 x 10⁻⁴. The concentration associated with an HQ = 1 in sub-slab vapor with a conservative DAF is 88 μ g/m³. Evaluation of the sub-slab data indicates elevated TCE concentrations in sub-slab vapor samples above the 1 x 10⁻⁴ cancer risk and non-cancer HQ = 1 of 88 μ g/m³. The maximum detected sub-slab vapor TCE concentration was 2,900 μ g/m³ at Building 774, 830 μ g/m³ at Building 776, 720 μ g/m³ at Building 785, and 4,900 μ g/m³ at Building 786.

3.5 Interim Remedial Action

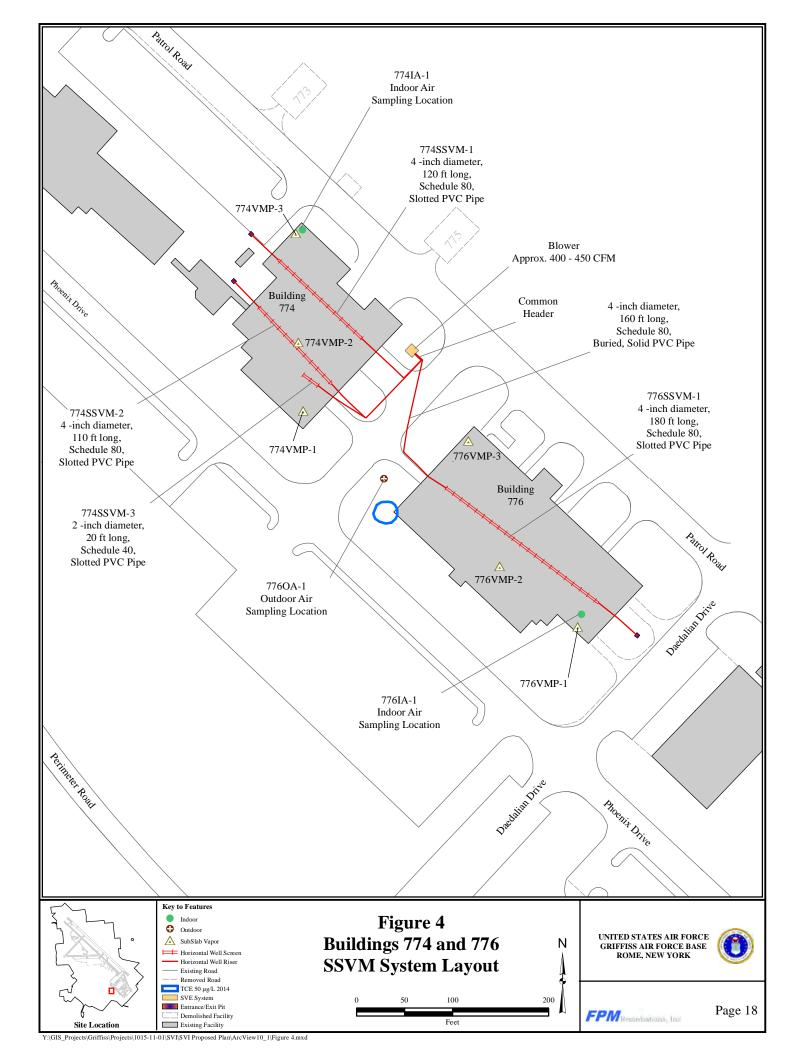
Based on the findings of the FS, the preferred alternative was implemented as an IRA at Buildings 774, 776, 785, and 786 to assess the effectiveness of horizontal sub-slab depressurization.

3.5.1 SD-052-02 Building 775 Site (Buildings 774 and 776)

A sub-slab vapor mitigation (SSVM) system, horizontal sub-slab depressurization, was installed at SD-052-02 Building 775 Site (Buildings 774 and 776) in Spring 2011. The system is composed of four horizontal wells as shown in Figure 4.

3.5.1.1 SSVM System Components

The SSVM system is composed of three horizontal wells for Building 774 (774SSVM-1 -2, and -3) and one horizontal well for Building 776 (776SSVM-1). The horizontal wells are illustrated on Figure 4. The depths of the horizontal wells range from 6 ft to 8 ft bgs with screen lengths ranging from 20 ft to 180 ft long. The horizontal extraction wells are connected in line with a regenerative blower capable of achieving a maximum flow rate of 600 standard cubic feet per minute (scfm) and a maximum vacuum of 106 inches of water gauge (in w.g.). The regenerative



blower is connected in line with a vapor-after-treatment system comprising of two air purification canisters each containing granular activated carbon (GAC). The GAC is used to remove chlorinated solvents in the vapor phase. The calculated life span of GAC is approximately four months.

3.5.1.2 Vapor Monitoring Points

The sub-slab vapor monitoring points (VMPs) were strategically placed to monitor effective Radius of Influence (ROI) and vapor transport and mitigation. In Building 774, three sub-slab VMPs were installed; 774VMP-1, -2, and -3 with one interval screened less than a foot beneath the sub-slab. Building 776 also has three sub-slab VMPs: 776VMP-1, -2 and -3. The VMPs are located from 25 ft to 45 ft off axis of the horizontal wells. All VMPs are illustrated on Figure 4.

3.5.1.3 Baseline and Start-up Vapor Monitoring Point Sub-Slab Sampling

A baseline sample event was conducted prior to SSVM system start-up at each newly installed VMP location. At Building 774, TCE concentrations were reported above the 2014 industrial EPA RSL¹ of 30 μ g/m³ at 774VMP-1, -2, and -3 (580 μ g/m³, 2,900 μ g/m³, and 300 μ g/m³, respectively). The EPA RSL is associated with a cancer risk of 1 X 10⁻⁶ or one-in-a-million. At Building 776, TCE concentrations were reported above the 2014 EPA RSLs. 776VMP-2 and -3 showed TCE in sub-slab vapor at 300 μg/m³ and 360 μg/m³, respectively. The concentrations are also above the non-cancer HQ=1 of 88 µg/m³.

In addition to sub-slab sampling, indoor and outdoor air quality samples were also collected. The Building 774 indoor air concentration for TCE was 4.4 µg/m³ while the indoor air concentration for TCE in Building 776 was 3.6 µg/m³. Both concentrations were above the 2014 industrial EPA RSL for indoor air at 3 µg/m³ (EPA, November 2014). The EPA RSL is associated with a cancer risk of 1 X 10⁻⁶ or one-in-a-million. One outdoor air sampled was collected between the two buildings where the result for TCE was 0.98 µg/m³, which is within the acceptable EPA risk range. The concentrations meet the non-cancer HQ=1 of 8.8 µg/m³.

3.5.1.4 Ongoing Operations and Maintenance - Building 774 and 776

The Building 774 and 776 SSVM system has operated since June 2011. Operation and Maintenance (O&M) includes weekly system component readings (system temperature, flow, vacuum and motor status), semi-annual VMP vacuum measurements, and GAC disposal and replacement every four months. Indoor and outdoor air sampling, sub-slab vapor sampling, and influent sampling are conducted semi-annually during the heating and cooling months (CAPE/FPM, January 2015). Semi-annual monitoring results from 2011 to 2014 show a decrease in TCE sub-slab vapor and indoor air concentrations. TCE concentrations have decreased from 410 μg/m³ to non-detect at 774VMP-1, 84 μg/m³ to non-detect² at 774VMP-2, 11 μg/m³ to 9.2 $\mu g/m^3$ at 774VMP-3, 38 $\mu g/m^3$ to 0.71 J $\mu g/m^3$ at 776VMP-1, 3.8 $\mu g/m^3$ to 1.1 J $\mu g/m^3$ at 776VMP-2, and 10 µg/m³ to 3.5 µg/m³ at 776VMP-3. The J data qualifier indicates that the concentration is an estimation.

¹ Sub-slab RSLs calculated using the EPA Vapor Intrusion Screening Level Calculator (VISL, May 2014).

² The detection limit for TCE is 0.049 μg/m³

In addition, no TCE was detected in indoor air samples, from 2011 through 2014, above the 2014 industrial EPA RSL for indoor air of 3 μ g/m³. All sub-slab vapor, indoor air, and outdoor air sampling results are presented in Table 5 and influent air sampling results are presented in Table 6. Figures 5 and 6 show the trend for sub-slab results at Buildings 774 and 776 since the start-up of the SSVM system. All indoor and outdoor air concentrations were within an acceptable range and did not pose any unacceptable risk to building occupants.

3.5.2 SD-052-01 Apron 2 Chlorinated Plume Site (Buildings 785 and 786)

The SSVM system, horizontal sub-slab depressurization, was installed at the SD-052-01 Apron 2 Chlorinated Plume Site (Buildings 785 and 786) in Winter and Spring 2011. The system is shown in Figure 7.

3.5.2.1 SSVM System Components

The Building 785 and 786 system is composed of two horizontal wells. The horizontal well for Building 786 (786SSVM-1) was constructed of a 160 ft screen at a depth of 10 ft bgs. The horizontal well for Building 785 (785SSVM-1) was constructed of a 140 ft screen at a depth of 8 ft bgs. The horizontal extraction wells (785SSVM-1 and 786SSVM-1) are connected in line with a regenerative blower, including all blower components. The blower capacity is capable of achieving a maximum flow rate of 420 scfm and a maximum vacuum of 110 in w.g. The regenerative blower is connected in line with a vapor-after-treatment system comprising of two air purification canisters each containing 140 pounds of GAC. The GAC is used to remove chlorinated solvents in the vapor phase. The calculated life span of GAC is approximately four months.

3.5.2.2 Vapor Monitoring Points

The VMPs were strategically placed to monitor effective ROI and vapor transport and mitigation. At Building 786, 786VMP-1, -2 and -3 are respectively 15 ft, 30 ft and 45 ft off the 786SSVM-1 well axis. At Building 785, 785VMP-2, -4, and -5 are respectively 15 ft, 30 ft, and 60 ft off the well axis. The VMPs for both horizontal wells contain three intervals of depth, a shallow (2 to 2.5 ft bgs), a medium (5 to 5.5 ft bgs) and a deep (10 to 10.5 ft bgs).

3.5.2.3 Baseline and Start-up Vapor Monitoring Point Sub-Slab Sampling

A baseline sample was collected prior to SSVM system start-up at each newly installed VMP location. At Building 785, TCE concentrations were reported above the EPA screening level (30 $\mu g/m^3$) at 785VMP-4 and -5 (720 $\mu g/m^3$ and 610 $\mu g/m^3$, respectively). The EPA RSL is associated with a cancer risk of 1 X 10⁻⁶ or one-in-a-million. At Building 786, TCE concentrations were reported above the EPA screening level at 786VMP-1, -2, and -3 (4,900 $\mu g/m^3$, 740 $\mu g/m^3$, and 2,200 $\mu g/m^3$, respectively). The concentrations are also above the non-cancer HQ=1 of 88 $\mu g/m^3$.

Table 5 **Building 774 and 776 SSVM Performance Monitoring** Sub-Slab Vapor, Indoor and Outdoor Air Results

Sample Location	1	1					774VMP-1				
Sample Education Sample ID	Sub-slab Vapor	Indoor Air	774VMP0101AA	774VMP0101AB	774VMP0101AC	774VMP0101AD	774VMP0101AG	774VMP0101HA	774VMP0101IA	774VMP0101JA	774VMP0101KA
Sample Type	Screening Level*	Screening Level*	sub-slab								
Sample Type Sample Date	(μg/m³)	(μg/m ³)	4-May-2011	24-Aug-2011	21-Oct-2011	25-Jan-2012	6-Aug-2012	21-Feb-2013	8-Aug-2013	30-Jan-2014	17-Jul-2014
Sample Depth (ft bgs / ags)	(µg/m)	(μg/m)	1	1	1	1	1	1	1	1	1
Sample Collection Duration (hr)			0.5	0.5	0.5	0.5	0.5	0.5	0.5	0.5	0.5
Volatiles (TO-15) in ug/m ³				7.0		,	410	7.0			,,,,
1.1.1-trichloroethane	220,000	22.000	59	8.3	U	U	U	U	U	0.84 J	U
1,1-dichloroethane	77	7.7	0.53 J	U	U	U	Ü	U	U	U	U
1,2,4-trimethylbenzene	310	31	6.7	3.2	U	12	1.8	1.3 J	U	U	U
1.2-dichloroethane	4.7	0.47	U	U	U	U	U	0.37 J	Ü	Ü	U
1.3.5-trimethylbenzene	NA	NA	2.5	0.9	U	3.2 J	0.47 J	0.52 J	U	II	U
1.3-dichlorobenzene	NA NA	NA	U	U	Ü	1.4 J	0.40 J	U	Ü	U	U
1,4-dichlorobenzene	11	1.1	U	Ü	Ü	U	U	Ü	0.31 J	Ü	Ü
1,4-dioxane	NA	NA	Ü	Ü	U	U	Ü	Ü	U	Ü	Ü
2.2.4-trimethylpentane	NA	NA	Ü	1.9	Ü	2.6 J	2.2	15	1.1	U	U
4-ethyltoluene	NA	NA	4.6	1.2	U	3.2 J	0.56 J	0.26 J	U	Ü	Ü
4-isopropyltoluene	NA	NA	NA	NA	NA	U	0.28 J	U	U	U	U
acetone	1,400,000	140,000	54	31	18	64	30 B	86	28	43 J	U
benzene	16	1.6	1.6	4.3	U	U	0.44 J	1.3	0.64	0.49 J	U
carbon disulfide	31,000	3,100	U	0.66	Ü	Ü	U	0.42 J	1.3 J	U	U
carbon tetrachloride	20	2	1	0.70 J	U	U	0.50 J	0.76 J	0.71 J	0.55 J	U
chlorobenzene	2,200	220	U	0.51 J	U	Ü	U	U	0.15 J	U	Ü
chloroethane	NA	NA	Ü	U	Ü	U	Ü	Ü	U	U	Ü
chloroform	5.3	0.53	18	9.1	U	Ü	0.38 J	Ü	0.42 J	0.82 J	Ü
chloromethane	3.900	390	3.5	U	Ü	U	1.1	2.1	1.2	1.5	Ü
cis-1,2-dichloroethene	NA	NA	0.89	0.77	Ü	U	U	U	IJ	U	Ü
cumene	18.000	1.800	NA	NA	NA	1.1 J	Ü	Ü	0.42 J	Ü	Ü
cyclohexane	260,000	26,000	4.8	7.8	2.4	U	2.3	18	0.91	1.1	U
ethyl acetate	3,100	310	U	U	0.77 J	Ü	U	U	NA	U	U
ethylbenzene	49	4.9	1.4	2.8	U	4.1 J	0.95	1.8	0.97	Ü	U
freon 11 (trichlorofluoromethane)	31.000	3.100	31	19	2.0	1.9 J	2.3	2 J	3.7	2.4	15 J
freon 113 (freon TF)	1,300,000	130,000	U	0.78 J	U	U	0.63 J	0.65 J	0.50 J	0.62 J	U
freon 12 (dichlorodifluoromethane)	4,400	440	2.1	2.8	2.5	2.4 J	2.8	3.4 J	2.3 J	3.1	2.8 J
freon 22	2.200.000	220,000	NA	NA	NA	300	83	7.3 J	17	8.2	1100
heptane	NA	NA	U	3.7	U	U	0.68 J	18	0.57 J	0.51 J	U
hexane	31.000	3,100	U	7.9	U	5.1	1.2	27	0.67 J	0.71	U
isopropyl alcohol	NA	NA	U	U	2.8	17 J	22	65	15	4.0 J	9.0 J
m,p-xylene (sum of isomers)	4,400	440	5.3	9	U	12	3.1	6.4	2.5	U	U
methyl butyl ketone	NA	NA	U	U	U	U	0.43 J	U	0.58 J	U	U
methyl ethyl ketone	220,000	22,000	1.7	4.9	1.7	1.9 J	3.2 B	6.1	3.2	2.5	U
methyl isobutyl ketone	130,000	13,000	U	U	U	U	1.1 J	U	0.61 J	0.40 J	U
methyl methacrylate	31,000	3,100	NA	NA	NA	U	U	U	U	U	U
methylene chloride	12,000	1,200	U	0.99	0.46 J	U	0.72 J	0.77 J	0.50 J	0.69 J	U
Naphthalene	3.6	0.36	U	U	U	U	0.60 J	1.1 J	U	U	U
n-Butane	NA	NA	NA	NA	NA	U	1.4	3.7	1.0 J	12	U
n-Propylbenzene	44,000	4,400	NA	NA	NA	2.2 J	0.36 J	U	U	U	U
o-xylene	4,400	440	2.4	2.4	U	7.9	1.2	2	0.63 J	U	U
styrene	44,000	4,400	U	U	U	U	0.48 J	0.41 J	U	U	U
tert-Butyl alcohol	ŇA	NA	NA	NA	NA	U	U	1.4 J	1.4 J	U	U
tetrachloroethylene (pce)	470	47	0.97 J	1	U	U	U	U	U	U	U
tetrahydrofuran	NA	NA	3.1	U	U	U	2.2 J	U	U	U	U
toluene	220,000	22,000	1.6	17	2.1	5.2	4.2	7.4	3.3	0.69 J	1.4 J
trichloroethylene (tce)	30	3	580	410	3.7	4.8 J	1.0 J	0.24 J	0.18 J	6.8	U
vinyl chloride	28	2.8	U	U	U	U	U	U	U	U	U

NA- Not Available

µg/m²: microgram per cubic meter.

Exceedance of the screening levels.

B - Analytes detected in the trip blank:
"USEPA Industrial Screening Levels (associated with risk range of 10-4 to 10-6)
(http://www.epa.gov/reg3/scd/risk/human/rb-concentration_table/Generic_Tables/index.htm)

Table 5 **Building 774 and 776 SSVM Performance Monitoring** Sub-Slab Vapor, Indoor and Outdoor Air Results

Sample Location			1				774VMP-2				
Sample ID	Sub-slab Vapor	Indoor Air	774VMP0201AA	774VMP0201AB	774VMP0201AC	774VMP0201AD	774VMP0201AG	774VMP0201HA	774VMP0201IA	774VMP0201JA	774VMP0201KA
Sample Type	Screening Level*	Screening Level*	sub-slab								
Sample Date	$(\mu g/m^3)$	$(\mu g/m^3)$	4-May-2011	24-Aug-2011	21-Oct-2011	25-Jan-2012	6-Aug-2012	21-Feb-2013	8-Aug-2013	30-Jan-2014	17-Jul-2014
Sample Depth (ft bgs / ags)	7.5 /	4.6	1	1	1	1	1	1	1	1	1
Sample Collection Duration (hr)			0.5	0.5	0.5	0.5	0.5	0.5	0.5	0.5	0.5
Volatiles (TO-15) in μg/m ³											
1,1,1-trichloroethane	220,000	22,000	85	2.4	U	U	2.6	U	U	U	U
1,1-dichloroethane	77	7.7	U	U	U	U	U	U	U	U	U
1,2,4-trimethylbenzene	310	31	12	4	0.65 J	6.0 J	1.7	0.45 J	0.34 J	0.31 J	U
1,2-dichloroethane	4.7	0.47	U	U	U	U	U	U	U	U	U
1,3,5-trimethylbenzene	NA	NA	3.9	2	U	U	0.43 J	U	U	U	U
1,3-dichlorobenzene	NA	NA	U	U	U	U	0.37 J	U	U	U	U
1,4-dichlorobenzene	11	1.1	U	U	U	U	U	U	U	U	U
1,4-dioxane	NA	NA	U	U	U	U	U	U	U	U	U
2,2,4-trimethylpentane	NA	NA	U	2.2	U	2.1 J	U	12	U	0.26 J	U
4-ethyltoluene	NA	NA	8.5	1.5	U	U	0.52 J	U	U	U	U
4-isopropyltoluene	NA	NA	NA	NA	NA	U	0.34 J	U	U	0.47 J	U
acetone	1,400,000	140,000	53	U	11	110 J	43	82	22	47 J	U
benzene	16	1.6	6	4.4	U	U	0.53 J	1.2	0.34 J	0.79	U
carbon disulfide	31,000	3,100	0.95	0.6	U	U	1.2 J	U	U	U	U
carbon tetrachloride	20	2	1.4	0.70 J	U	U	0.59 J	U	1.0 J	0.78 J	U
chlorobenzene	2,200	220	U	0.56 J	U	U	U	U	U	U	U
chloroethane	NA	NA	U	U	U	U	U	U	U	U	U
chloroform	5.3	0.53	45	1.8	0.69 J	U	0.69 J	U	0.76 J	1.1	U
chloromethane	3,900	390	U	U	U	U	0.77 J	1.9	1.3	1.0 J	U
cis-1,2-dichloroethene	NA	NA	0.73	U	U	U	U	U	U	U	U
cumene	18,000	1,800	NA	NA	NA	U	U	U	U	U	U
cyclohexane	260,000	26,000	5.9	10	3.5	U	1.8	12	1.3	1.6 J	U
ethyl acetate	3,100	310	U	0.62 J	U	U	U	U	NA	U	U
ethylbenzene	49	4.9	1.6	3.2	U	1.9 J	0.94	1.5	0.31 J	0.25 J	U
freon 11 (trichlorofluoromethane)	31,000	3,100	400	22	2.2	U	3.8	1.8	7.3	3.5	14 J
freon 113 (freon TF)	1,300,000	130,000	0.86 J	0.78 J	U	U	0.61 J	U	0.51 J	0.82 J	U
freon 12 (dichlorodifluoromethane)	4,400	440	2.8	2.8	2.1	3.1 J	2.5	2.9	2.4 J	3.4	U
freon 22	2,200,000	220,000	NA	NA	NA	750	130	6.7 J	27	U	1300 J
heptane	NA	NA	U	4.2	6.2	U	0.88	18	0.32 J	0.75 J	U
hexane	31,000	3,100	U	8.2	U	U	0.77	23	0.49 J	0.83	U
isopropyl alcohol	NA	NA	4.4	15	2.4	20 J	30	39	44	7.2 J	12 J
m,p-xylene (sum of isomers)	4,400	440	5.1	12	0.53 J	5.5 J	3.1	4.7	0.89 J	0.63 J	U
methyl butyl ketone	NA	NA 22.000	U	U	U	U	U	U	0.19 J	U	U
methyl ethyl ketone	220,000	22,000	4.3	3	U	U	3.4 B	5.4	1.2 J	2.0	U
methyl isobutyl ketone	130,000	13,000	U	U	U	U	1.3 J	U	0.44 J	0.45 J	U
methyl methacrylate	31,000	3,100	NA	NA	NA	U	U	U	U	U	U
methylene chloride	12,000	1,200	U	U	U	U	0.59 J	U	0.48 J	1.1 J	U
Naphthalene	3.6	0.36	U	U	U	U	1.9 J	U	U	U	U
n-Butane	NA 44.000	NA 4.400	NA	NA	NA NA	U	1.2 J	3.6	4.7	18 J	U
n-Propylbenzene	44,000	4,400 440	NA 2.2	NA 2.0	NA	U	0.31 J	U	U	U	U
o-xylene	4,400		2.2	2.8	U	3.6 J	1.1	1.2	0.34 J	0.23 J	U
styrene	44,000	4,400	U	U	U	U	0.44 J	U U	0.18 J U	U	U
tert-Butyl alcohol	NA 470	NA 47	NA 2.0	NA	NA	U	U			U	U
tetrachloroethylene (pce)	470	47	2.8	U	U	U	U	U	U	0.25 J	U
tetrahydrofuran	NA 220 000	NA 22.000	6.7	U	U	U	1.4 J	U	U	U	U
toluene	220,000	22,000	3.2	17	1.4	4.8 J	3.9	4.7	1.4	1.2 J	U
trichloroethylene (tce)	30	3	2,900	84	11	4.2 J	20	U	0.21 J	3.3 J	U
vinyl chloride	28	2.8	U	U	U	U	U	U	U	U	U

NA- Not Available

µg/m²: microgram per cubic meter.

Exceedance of the screening levels.

B - Analytes detected in the trip blank:
"USEPA Industrial Screening Levels (associated with risk range of 10-4 to 10-6)
(http://www.epa.gov/reg3/scd/risk/human/rb-concentration_table/Generic_Tables/index.htm)

Table 5 **Building 774 and 776 SSVM Performance Monitoring** Sub-Slab Vapor, Indoor and Outdoor Air Results

Sample Location			ı				774VMP-3				
Sample ID	Sub-slab Vapor	Indoor Air	774VMP0301AA	774VMP0301AB	774VMP0301AC	774VMW0301AD	774VMP0301AG	774VMP0301HA	774VMP0301IA	774VMP0301JA	774VMP0301KA
Sample Type	Screening Level*	Screening Level*	sub-slab	sub-slab	sub-slab						
Sample Date	(μg/m ³)	(μg/m ³)	4-May-2011	24-Aug-2011	21-Oct-2011	26-Jan-2012	6-Aug-2012	21-Feb-2013	8-Aug-2013	30-Jan-2014	17-Jul-2014
Sample Depth (ft bgs / ags)	(µg/m/)	(μg/III)	1	1	1	1	1	1	1	1	1
Sample Collection Duration (hr)			0.5	0.5	0.5	0.5	0.5	0.5	0.5	0.5	0.5
Volatiles (TO-15) in μg/m ³											
1.1.1-trichloroethane	220.000	22,000	12	0.67 J	U	U	U	U	U	U	U
1,1-dichloroethane	77	7.7	U	U	U	U	U	U	U	U	U
1,2,4-trimethylbenzene	310	31	6.3	4.1	0.95	U	0.35 J	1.4 J	U	U	U
1,2-dichloroethane	4.7	0.47	U	U	U	U	U	U	U	U	U
1,3,5-trimethylbenzene	NA	NA	2.2	1.8	U	U	U	U	U	U	U
1,3-dichlorobenzene	NA	NA	U	U	U	U	U	U	U	U	U
1,4-dichlorobenzene	11	1.1	U	U	U	U	U	U	U	U	U
1,4-dioxane	NA	NA	U	U	U	U	U	U	U	U	U
2,2,4-trimethylpentane	NA	NA	U	2.3	U	U	U	13	0.22 J	U	U
4-ethyltoluene	NA	NA	4.2	1.6	U	U	U	U	U	U	U
4-isopropyltoluene	NA	NA	NA	NA	NA	U	0.27 J	1.8 J	U	U	U
acetone	1,400,000	140,000	17	19	12	30 J	25 B	94	11 J	U	170 J
benzene	16	1.6	2.5	3.8	0.39 J	U	0.38 J	2.9 J	0.34 J	U	5.8 J
carbon disulfide	31,000	3,100	0.95	1.4	U	U	0.32 J	9	0.25 J	U	U
carbon tetrachloride	20	2	0.45	U	U	U	U	U	U	U	U
chlorobenzene	2,200	220	U	0.84	U	U	U	U	0.10 J	U	U
chloroethane	NA	NA	U	U	U	U	U	U	U	U	U
chloroform	5.3	0.53	9.1	U	U	U	0.22 J	U	0.16 J	U	U
chloromethane	3,900	390	U	U	U	U	0.43 J	1.3 J	0.79 J	U	U
cis-1,2-dichloroethene	NA	NA	U	U	U	U	U	U	U	U	U
cumene	18,000	1,800	NA	NA	NA	U	U	U	U	U	U
cyclohexane	260,000	26,000	6.2	11	4.8	U	0.83	12	0.94	U	12 J
ethyl acetate	3,100	310	U	U	U	U	U	U	NA	U	U
ethylbenzene	49	4.9	1.5	3.6	U	U	0.45 J	4 J	0.26 J	U	2.5 J
freon 11 (trichlorofluoromethane)	31,000	3,100	630	120	9.5	21	15	5.4 J	40	15 J	370
freon 113 (freon TF)	1,300,000	130,000	0.86 J	0.78 J	U	U	0.51 J	U	0.45 J	U	U
freon 12 (dichlorodifluoromethane)	4,400 2,200,000	440 220,000	U	2.6	2.4	3.5 J	2.4 J	3.5 J	2.1 J	U	24 J
freon 22	2,200,000 NA	220,000 NA	NA U	NA 3.5	NA U	880 U	26 0.72 J	11 J 17	11 0.23 J	U U	4000 U
heptane hexane	31.000	3,100	U	7.5	U	U	1.6	20	0.23 J 0.37 J	U	II.
isopropyl alcohol	NA	3,100 NA	U	7.3 U	U	25 J	4.2 J	65	7.4 J	U	110 J
m,p-xylene (sum of isomers)	4,400	440	4.5	12	1.2 J	U U	1.2 J	15	0.66 J	U	5.6 J
methyl butyl ketone	4,400 NA	NA	4.3 U	U	U	U	0.81 J	U	U.00 J	U	U 3.0 J
methyl ethyl ketone	220.000	22.000	U	U	U	7.6 J	3.8 B	13	U	U	U
methyl isobutyl ketone	130.000	13,000	U	U	U	U	0.37 J	1.1 J	0.37 J	U	U
methyl methacrylate	31,000	3,100	NA	NA	NA NA	U	U	U	U	U	U
methylene chloride	12,000	1,200	U	U	U	U	2.1	2.3 J	0.51 J	U	U
Naphthalene	3.6	0.36	U	U	U	II	0.68 J	U	U	U	U
n-Butane	NA	NA	NA	NA	NA	IJ	2.7	3.2 J	0.96 J	Ü	Ü
n-Propylbenzene	44.000	4.400	NA	NA	NA	Ü	U	U	U	Ü	Ü
o-xylene	4,400	440	2.2	3.2	U	Ü	0.38 J	3.7 J	0.26 J	Ü	U
styrene	44,000	4,400	U	1.4	U	Ü	0.31 J	U	0.23 J	Ü	5.0 J
tert-Butyl alcohol	NA	NA	NA	NA	NA	Ü	1.3 J	U	0.50 J	Ü	U
tetrachloroethylene (pce)	470	47	U	U	U	Ü	U	U	0.24 J	Ü	U
tetrahydrofuran	NA	NA	Ü	Ü	U	12 J	1.3 J	Ü	U	Ü	Ü
toluene	220,000	22,000	2.3	16	2.2	1.3 J	4.0	12.0	1.1	U	8.6 J
trichloroethylene (tce)	30	3	300	11	3.0	U	1.0 J	1.3 J	0.33 J	Ü	9.2 J
vinyl chloride	28	2.8	U	U	U	U	U	U	U	U	U

pgm²: microgram per cubic meter.

Exceedance of the screening levels.

B - Analytes detected in the trip blant.

"USEPA Industrial Screening Levels (associated with risk range of 10-4 to 10-6) (http://www.epa.gov/reg3hscd/risk/human/rb-concentration_table/Generic_Tables/index.htm)

Table 5 **Building 774 and 776 SSVM Performance Monitoring** Sub-Slab Vapor, Indoor and Outdoor Air Results

Sample Location		1					774-IA				
Sample ID	Sub-slab Vapor	Indoor Air	774IA1AD	774IA1AE	774IA1AF	774IA1AG	774IA1AH	774IA1IA	774IA1JA	774IA1KA	774IA1LA
Sample Type	Screening Level*	Screening Level*	Indoor	Indoor	Indoor	Indoor	Indoor	Indoor	Indoor	Indoor	Indoor
Sample Type Sample Date	٠,	· .	5-May-2011	6-Sep-2011	21-Oct-2011	25-Jan-2012	6-Aug-12	21-Feb-13	8-Aug-13	30-Jan-14	17-Jul-14
Sample Depth (ft bgs / ags)	(μg/m³)	(μg/m ³)	5-May-2011 5	5	5	25-Jan-2012 5	0-Aug-12 5	5	6-Aug-13	5	5
Sample Collection Duration (hr)			12	12	12	12	12	12	12	12	12
			12	12	12	12	12	12	12	12	12
Volatiles (TO-15) in µg/m ³	220.000	22.000	.,	**	**	**	**	.,	**	**	**
1,1,1-trichloroethane	220,000	,	U	U	U	U	U	U	U	U	U
1,1-dichloroethane	77	7.7	U	U	U	U	U	U	U	U	U
1,2,4-trimethylbenzene	310	31	2.7	1.6	0.65 J	U	U	U	0.28 J	0.32 J	0.20 J
1,2-dichloroethane	4.7	0.47	U	U	U	U	U	U	U	U	U
1,3,5-trimethylbenzene	NA	NA	U	U	U	U	U	U	U	U	U
1,3-dichlorobenzene	NA	NA	U	U	U	U	U	0.27 J	U	U	U
1,4-dichlorobenzene	11	1.1	U	U	U	U	U	0.46 J	U	U	U
1,4-dioxane	NA	NA	U	U	U	U	U	1.6 J	U	U	U
2,2,4-trimethylpentane	NA	NA	U	U	U	U	U	0.55 J	0.24 J	U	U
4-ethyltoluene	NA	NA	U	U	U	U	U	U	U	U	U
4-isopropyltoluene	NA	NA	NA	NA	NA	U	U	U	U	U	U
acetone	1,400,000	140,000	52	34	19	28 J	32 B	44	18	47	18 J
benzene	16	1.6	1.3	U	U	U	U	0.69	0.31 J	0.80	0.24 J
carbon disulfide	31,000	3,100	0.66	U	U	U	U	U	U	U	U
carbon tetrachloride	20	2	0.51	0.90 J	U	U	0.45 J	0.46 J	0.44 J	0.53 J	0.49 J
chlorobenzene	2,200	220	0.7	U	Ü	Ü	U	U	U	U	U
chloroethane	NA NA	NA NA	U	Ü	Ü	U	U	0.2 J	U	U	U
chloroform	5.3	0.53	0.55 J	U	U	Ü	0.28 J	0.32 J	0.18 J	0.57 J	U
chloromethane	3.900	390	U	1.2	U	1.7 J	1.2	2.7	1.0 J	1.7	1.2 J
cis-1.2-dichloroethene	NA	NA NA	U	U	U	U	U	U	U	0.21 J	U
cumene	18.000	1.800	NA	NA NA	NA NA	U	U	U	U	U.ZI J	U
cyclohexane	260.000	26.000	1.3	U	U	U	U	0.57 J	0.14 J	U	U
ethyl acetate	3.100	310	U	U	U	U	U	U.57.3	NA	U	U
ethylbenzene	49	4.9	0.84	0.57 J	U	U	U	0.19 J	0.24 J	0.26 J	0.23 J
freon 11 (trichlorofluoromethane)	31.000	3.100	33	77	4.2	8.9	5.0	3.2	40	16	18
freon 113 (freon TF)	1.300.000	130.000	U	0.86 J	4.2 U	8.9 U	0.56 J	0.72 J	0.55 J	0.65 J	U
	,,										2.9 J
freon 12 (dichlorodifluoromethane)	4,400	440	U	2.8	2.4	U	2.4 J	3	2.2 J	3.0	
freon 22	2,200,000	220,000	NA	NA	NA	350	40	10 J	11	13	330
heptane	NA	NA 2 100	1.7	U	U	U	U	0.66 J	0.21 J	0.51 J	U
hexane	31,000	3,100	33	U	U	U	U	1.9	0.42 J	0.74	0.34 J
isopropyl alcohol	NA	NA	11	32	9.9	29 J	8.3 J	26	14	26	11 J
m,p-xylene (sum of isomers)	4,400	440	2.4	1.2 J	0.57 J	U	U	0.44 J	0.65 J	0.61 J	0.45 J
methyl butyl ketone	NA	NA	U	U	U	U	0.62 J	U	0.61 J	U	U
methyl ethyl ketone	220,000	22,000	U	2.8	U	2.5 J	2.2 B	15	2.6	1.6	3.5 J
methyl isobutyl ketone	130,000	13,000	U	U	U	U	0.37 J	1 J	0.35 J	0.30 J	U
methyl methacrylate	31,000	3,100	NA	NA	NA	U	U	0.93 J	U	U	U
methylene chloride	12,000	1,200	U	1.1	U	U	0.45 J	1 J	0.59 J	0.76 J	U
Naphthalene	3.6	0.36	U	U	U	U	U	U	U	U	U
n-Butane	NA	NA	NA	NA	NA	U	0.32 J	2.5	1.0 J	18	U
n-Propylbenzene	44,000	4,400	NA	NA	NA	U	U	U	U	U	U
o-xylene	4,400	440	0.71	0.49 J	U	U	U	0.18 J	0.27 J	0.23 J	U
styrene	44,000	4,400	0.78	0.56 J	U	U	U	0.18 J	0.24 J	0.16 J	0.43 J
tert-Butyl alcohol	NA	NA	NA	NA	NA	U	U	1.7 J	0.69 J	U	U
tetrachloroethylene (pce)	470	47	U	U	U	U	U	U	U	U	U
tetrahydrofuran	NA	NA	U	U	U	U	U	U	U	U	U
toluene	220.000	22.000	5.1	2.5	1.3	0.76 J	0.47 J	0.71 J	1	1.2	0.65 J
trichloroethylene (tce)	30	3	4.4	2.3	0.87	1.5 J	0.35 J	0.22 J	U	0.34 J	U
	28	2.8	U	U	U	U	U	U.22.3	U	5.5.5	U

NA - Not Available

yg/m². Inicrogram per cubic meter.

Exceedance of the screening levels.

B - Analytes detected in the trip blank.

"USEPA Industrial Screening Levels (associated with risk range of 10-4 to 10-6)

(http://www.epa.gov/reg3/scd/risk/human/rb-concentration_table/Generic_Tables/index.htm)

Table 5 **Building 774 and 776 SSVM Performance Monitoring** Sub-Slab Vapor, Indoor and Outdoor Air Results

Sample Location							776VMP-1				
Sample ID	Sub-slab Vapor		776VMP0101AA	776VMP0101AB	776VMP0101AC	776VMP0101AD	776VMP0101AG	776VMP0101HA	776VMP0101IA	776VMP0101JA	776VMP0101KA
Sample Type	Screening Level*	Indoor Air Screening	sub-slab	sub-slab							
Sample Date	$(\mu g/m^3)$	Level* (µg/m³)	4-May-2011	6-Sep-2011	21-Oct-2011	25-Jan-2012	6-Aug-2012	21-Feb-2013	9-Aug-2013	30-Jan-2014	17-Jul-2014
Sample Depth (ft bgs / ags)	(1-8)		1	1	1	1	1	1	1	1	1
Sample Collection Duration (hr)			0.5	0.5	0.5	0.5	0.5	0.5	0.5	0.5	0.5
Volatiles (TO-15) in µg/m ³											
1,1,1-trichloroethane	220,000	22,000	4.5	U	U	U	U	U	U	U	U
1,1,2,2-tetrachloroethane	2.1	0.21	U	U	U	U	U	U	U	U	U
1,2,4-trimethylbenzene	310	31	9.0	3.5	U	U	0.46 J	0.66 J	0.27 J	U	U
1,2-dichloroethane	4.7	0.47	U	0.45 J	U	U	0.32 J	U	U	U	U
1,3,5-trimethylbenzene	NA	NA	3.8	1.6	U	U	U	U	U	U	U
1,3-dichlorobenzene	NA	NA	U	U	U	U	U	U	U	U	U
1,4-dioxane	NA	NA	U	U	U	U	U	U	U	U	U
2,2,4-trimethylpentane	NA	NA	U	U	0.47 J	U	U	6.5	0.18 J	U	U
4-ethyltoluene	NA	NA	7.2	0.9	U	U	U	U	U	U	U
4-isopropyltoluene	NA	NA	NA	NA	NA	U	0.33 J	U	U	U	U
acetone	1,400,000	140,000	25	39	39	23	57	37	26	11 J	24
benzene	16	1.6	1.0	0.55	1.3	0.52 J	0.43 J	0.87	0.30 J	0.68	0.26 J
bromomethane	220	22	U	U	U	U	U	U	U	U	U
carbon disulfide	31,000	3,100	1.2	0.57	0.44 J	U	9.5	U	0.22 J	U	2.3 J
carbon tetrachloride	20	2	0.77	0.77 J	U	0.53 J	0.83 J	0.51 J	1.1 J	0.52 J	0.47 J
chlorobenzene	2,200	220	U	U	U	U	U	U	U	U	U
chloroethane	NA	NA	U	U	U	U	U	U	U	U	U
chloroform	5.3	0.53	11	0.79	U	0.27 J	U	U	0.66 J	0.17 J	0.25 J
chloromethane	3,900	390	U	1.1	U	0.67 J	1.3	1.4	1.2	1.1	0.85 J
cis-1,2-dichloroethene	NA	NA	U	9.70	U	U	U	U	U	U	U
cumene	18,000	1,800	NA	NA	NA	U	U	U	U	U	U
cyclohexane	260,000	26,000	6.8	1.6	3.0	1.2	2.9	6.6	1.1	0.9	1.1 J
ethyl acetate	3,100	310	U	U	U	U	U	U	NA	U	U
ethylbenzene	49	4.9	1.6	0.79	1.6	U	0.92	0.76 J	0.40 J	0.30 J	U
freon 11 (trichlorofluoromethane)	31,000	3,100	1.7	2.5	1.3	1.4	1.3	1.5	1.2	1.4	1.2 J
freon 113 (freon TF)	1,300,000	130,000	8.6	0.86 J	U	0.70 J	0.65 J	0.73 J	0.54 J	0.69 J	0.63 J
freon 12 (dichlorodifluoromethane)	4,400	440	6.6	2.9	2.2	2.9	2.5	2.9	U	3.0	2.7 J
freon 22	2,200,000	220,000	NA	NA	NA	12	13	52 J	3	17	130
heptane	NA	NA	U	U	1.0	U	0.38 J	8.3	0.20 J	U	U
hexane	31,000	3,100	U	U	1.9	0.38 J	U	9.8	0.29 J	0.35 J	0.33 J
isopropyl alcohol	NA	NA	U	21	21	49	46	46	19	24	15 J
m,p-xylene (sum of isomers)	4,400	440	5.4	1.9	4.0	0.23 J	1.8 J	2.4	0.87 J	0.60 J	U
methyl butyl ketone	NA	NA	U	U	U	U	1.4 J	U	0.63 J	U	U
methyl ethyl ketone	220,000	22,000	2.9	2.7	1.9	5.9	4.3	3.9	2.8	0.86 J	4
methyl isobutyl ketone	130,000	13,000	2.2	U	U	U	3.1	U	1.1 J	0.22 J	0.28 J
methyl methacrylate	NA	NA	NA	NA	NA	U	U	U	U	U	U
methyl tert-butyl ether	31,000	3,100	U	U	U	U	U	U	U	U	U
methylene chloride	12,000	1,200	U	13	0.46 J	0.49 J	0.52 J	1 J	0.47 J	0.67 J	U
naphthalene	3.6	0.36	U	U	U	U	3.2 J	U	0.61 J	U	U
n-Butane	NA 4.400	NA 440	NA 2.5	NA 0.07	NA	2.4	2.8	2.4	1.1 J	3.3	U
o-xylene	4,400	440	2.5	0.97	1.1	U	0.65 J	0.78 J	0.31 J	0.23 J	U
styrene	44,000	4,400	1.1	1.1	0.56 J	U	1.0	0.2 J	0.31 J	0.20 J	U
tert-Butyl alcohol	NA 470	NA 47	NA	NA 2.7	NA	1.3 J	2.0 J	1 J	0.89 J	U	U
tetrachloroethylene (pce)	470		U	2.7	U	U	U	U	U	U	U
tetrahydrofuran	NA 220 000	NA 22 000	4.8	1.1	U	9.9 J	0.72 J	U	U	U	U
toluene	220,000	22,000	5.6	4.1	6.1 U	0.40 J	1.5 U	3.1	1.1 U	0.85 0.36 J	0.38 J
trichloroethylene (tce)	30	3	21 U		II U	0.36 J	II U	U	II U	0.36 J	0.71 J
vinyl chloride	28	2.8	U	0.81	U	U	U	U	U	U	U

J- The analyte was positively identified; the quantitation is an estimation. NA- Not Available

Table 5 **Building 774 and 776 SSVM Performance Monitoring** Sub-Slab Vapor, Indoor and Outdoor Air Results

Sample Location							776VMP-2				
Sample ID	Sub-slab Vapor		776VMP0201AA	776VMP0201AB	776VMP0201AC	776VMP0201AD	776VMP0201AG	776VMP0201HA	776VMP0201IA	776VMP0201JA	776VMP0201KA
Sample Type	Screening Level*	Indoor Air Screening	sub-slab	sub-slab							
Sample Date	(μg/m ³)	Level* (µg/m³)	4-May-2011	6-Sep-2011	21-Oct-2011	25-Jan-2012	6-Aug-2012	21-Feb-2013	9-Aug-2013	30-Jan-2014	17-Jul-2014
Sample Depth (ft bgs / ags)	(μg/)		1	1	1	1	1	1	1	1	1
Sample Collection Duration (hr)			0.5	0.5	0.5	0.5	0.5	0.5	0.5	0.5	0.5
Volatiles (TO-15) in ug/m ³											
1,1,1-trichloroethane	220,000	22,000	8.7	U	U	U	U	U	U	U	U
1,1,2,2-tetrachloroethane	2.1	0.21	U	Ü	U	Ü	Ü	U	U	Ü	U
1,2,4-trimethylbenzene	310	31	9.1	3.3	0.65 J	U	0.45 J	0.73 J	2	5.6	2.7
1.2-dichloroethane	4.7	0.47	U	0.49 J	U	U	U	U	U	0.27 J	U
1.3.5-trimethylbenzene	NA	NA	2.8	1.2	U	U	U	U	0.55 J	1.6	0.74 J
1,3-dichlorobenzene	NA	NA	U	U	Ü	U	U	Ü	U	44	7.8
1.4-dioxane	NA	NA	U	U	U	U	U	U	U	U	U
2,2,4-trimethylpentane	NA	NA	U	U	Ü	0.24 J	0.56 J	6.5 J	2.1	0.92 ♦	0.80 J
4-ethyltoluene	NA	NA	5.1	1.0	U	U	U	0.27 J	0.58 JM	1.7	0.81 J
4-isopropyltoluene	NA	NA	NA	NA	NA	0.49 J	0.41 J	U	U	1.8 ♦	U
acetone	1,400,000	140,000	17	39	45	20	43	36	38	58	38 ♦
benzene	16	1.6	1.1	0.45 J	1.5	0.65	0.43 J	0.92	0.7	1.7 ♦	0.60 J♦
bromomethane	220	22	U	U	U	U	U	U	U	U	U
carbon disulfide	31.000	3,100	0.98	0.79	0.38 J	0.64 J	0.41 J	0.33 J	3.4	0.44 J ♦	Ü
carbon tetrachloride	20	2	0.77	0.77 J	0.70 J	0.53 J	0.70 J	0.56 J	0.42 J	0.62 J ♦	U
chlorobenzene	2,200	220	U	U	U	0.13 J	U	U	U	0.31 J♦	U
chloroethane	NA	NA	Ü	Ü	Ü	U	Ü	U	Ü	U	U
chloroform	5.3	0.53	8.3	Ü	Ü	0.30 J	0.22 J	U	0.24 J◆	0.22 J	0.33 J♦
chloromethane	3.900	390	U	1.2	Ü	0.85 J	1.4	1.7	1.4♦	1.8	1.3 J
cis-1.2-dichloroethene	NA NA	NA	U	U	Ü	U	U	U	U	0.36 J	U
cumene	18.000	1,800	NA	NA	NA	Ü	Ü	Ü	Ü	U	0.34 J♦
cyclohexane	260,000	26,000	4.5	7.3	8.5	1.4	2.1	5.5	0.79	6.9 J ♦	1.3 J ♦
ethyl acetate	3,100	310	U	1.9	U	U	U	U	NA	U	U
ethylbenzene	49	4.9	0.66	0.88	1.4	0.75 J	1.1	0.98	1.4	4.1 J♦	2.1
freon 11 (trichlorofluoromethane)	31.000	3.100	2.5	1.8	1.6	1.6	1.4	1.5	1.2	1.6 ♦	1.5 J
freon 113 (freon TF)	1.300.000	130.000	6.8	1.0 J	U	1.2 J	0.67 J	0.68 J	0.53 J	0.73 J ♦	0.74 J
freon 12 (dichlorodifluoromethane)	4.400	440	11.0	3.0	2.6	3.1	2.5	2.5 ♦	0.47 J	3.3 ♦	3.0 J
freon 22	2,200,000	220,000	NA	NA	NA	16	14	68 J	3.3	99 J ♦	170
heptane	NA	NA	0.67	1.3	U	0.38 J	0.43 J	71.1	0.72 J	2.3 ♦	0.69 J♦
hexane	31.000	3,100	U	U	U	0.53 J	0.43 J	8.5 J	0.68 J	2.3 ♦	0.79 J ♦
isopropyl alcohol	NA	NA	U	68	31	41	40	44	30	95	48
m,p-xylene (sum of isomers)	4.400	440	2.1	2.4	3.4	1.9 J	2.4	3.2	4.7	11	5.8
methyl butyl ketone	NA	NA	U	U	U	U	1.0 J	U	1.0 J	0.94 J	U
methyl ethyl ketone	220,000	22,000	1.7	U	3.9	1.2 J	4.3 B	3.6	5.9	9.4	7.0 ♦
methyl isobutyl ketone	130,000	13,000	U	U	U	0.44 J	1.9 J	0.39 J	0.89 J	1.0 J	1.2 J◆
methyl methacrylate	NA	NA	NA	NA	NA	U	U	U	U	U	0.74 J
methyl tert-butyl ether	31,000	3,100	U	U	U	U	U	U	U	U	0.33 J
methylene chloride	12.000	1,200	U	0.53	U	0.55 J	0.92 J	0.98 J	0.83 J◆	0.89 J	U
naphthalene	3.6	0.36	U	U	Ü	U	1.9 J	0.5 J	0.61 J	U	Ü
n-Butane	NA	NA	NA	NA	NA	3.2	3.3	2.7 ♦	1.4	5.8 J♦	1.6 J
o-xylene	4,400	440	1.1	0.93	0.97	0.79 J	0.82 J	1	1.8	4.5 J♦	2.1
styrene	44.000	4,400	0.78	1.0	0.65	0.44 J	1.8	U	0.44 J	4.8	1.6 J
tert-Butyl alcohol	NA	NA	NA	NA	NA	U	1.3 J	1.7 J	1.7 J	17	5.0 J♦
tetrachloroethylene (pce)	470	47	1.4	U	7.4	U	U	U	0.17 J◆	0.52 J♦	U
tetrahydrofuran	NA	NA NA	1.6	4.3	U	U	1.1 J	3.3 J◆	U	1.4 J	U
toluene	220,000	22,000	3.2	4.5	6.9	1.4	1.7	3.6 J	4.5	19 J ♦	4.8
trichloroethylene (tce)	30	3	360	3.8	3.7	3.0	1.4	0.33 J	0.20 J◆	0.81 J	1.1 J
vinyl chloride	28	2.8	U	II.	U	U	U	U	U.2034	U	U

J- The analyte was positively identified; the quantitation is an estimation. NA- Not Available

NA- Not Available

µg/m² microgram per cubic meter.

Exceedance of the screening levels.

B - Analytes detected in the trip blank.

+ Denotes higher nominal value of duplicate sample result.

*USEPA Industrial Screening Levels (associated with risk range of 10-4 to 10-6)

Table 5 **Building 774 and 776 SSVM Performance Monitoring** Sub-Slab Vapor, Indoor and Outdoor Air Results

Sample ED	
Sample Page Servering Level (g/gm) Flore (g/gm)	776VMP0301KA
Sample Popt (in Ber / 92) Sample Color (in Ber / 93) Sample Color (i	sub-slab
Sample Depth (18 per / sgs)	17-Jul-2014
Sample Collection Duration (by 1.5 0	1
	0.5
1.1.1-inchiocedame	
11.23-bringerschanne	U
12.4-timethylburone	U
L3-chishorechure	0.36 J
1.5.5-time/pleanere	0.27 J
L3-dishorbehrene	0.11 J
22.44 trinsthylpenane	U
Section Sect	0.79 J
4-sogroptiolatene	0.16 J
Section 1,400,000 140,000 120 30 58 34 50 37 19 37	0.12 J
Detection Dete	0.12 J
Denzeme	26
carbon disulfide 31,000 3,100 0.95 0.95 0.63 6.0 0.44 J U 0.21 J U carbon tetraelheride 20 2 0.38 0.83 J 0.70 J 0.51 J 0.60 J 0.53 J 0.41 J 0.49 J chlorochane 2,200 220 U <td>0.31 J</td>	0.31 J
tarbon tetrachloride 20 2 0.38 0.83 J 0.70 J 0.51 J 0.60 J 0.53 J 0.41 J 0.49 J chlorobenzene 2,200 220 U	0.11 J
Eblorobenzene 2,200 220 U U U U U 0,22J U U U U U U U U U	2.0
Enforcethane	U
Ebloroform	U
Chloromethane 3,900 390	0.093 J
cis-1,2-dichloroethene NA NA U <td>0.44 J</td>	0.44 J
cumene 18,000 1,800 NA NA NA U NA U W NA U U U U U U U NA U U W U U U W NA U	1.3
eyclohexane 260,000 26,000 5.4 3.5 4.8 1.2 2.8 5 0.71 3.4 ethyl acetate 3,100 310 U U U U U U U W U U W U U U U U U NA U U NA U U U U U U U NA U U U U U U U NA U <td>U</td>	U
ethyl acetate 3,100 310 U NA U feb)12 (fichlorodiloromethane) 31,000 31,000 150,000 1.6 0.93 J U 0.60 J 0.61 J 0.63 J 0.52 J 0.57 J feon 12 (dichlorodifluoromethane) 4,400 440 21 2.9 2.6 2.9 2.5 2.7 2.3 J 2.9 feon 22 2,200,000 220,000 NA U U U 0.025	U
ethylbenzene 49 4.9 1.1 0.66 1.2 0.64 J 0.72 J 0.98 0.56 J 0.47 J freon I1 (trichlorofluoromethane) 31,000 3,100 4.6 1.7 1.5 1.4 1.4 1.5 1.1 1.3 freon 112 (dichlorodifluoromethane) 4.400 440 21 2.9 2.6 2.9 2.5 2.7 2.3 J 2.9 freon 22 2,200,000 220,000 NA NA NA NA 6.3 15 50 J 9.9 1.5 heytane NA NA NA NA NA NA NA 9.9 1.5 heytane 31,000 3,100 U U U 0.36 J 0.45 J 5.4 0.36 J 0.74 J heytane 31,000 3,100 U U U 0.72 0.91 7.2 0.40 J 0.89 1.5 heytane 1.5 4.0 0.40 J 0.89 1.5 1.5	1.2
Freon 11 (trichlorofluoromethane) 31,000 3,100 3,100 4.6 1.7 1.5 1.4 1.4 1.5 1.1 1.3	U
freon 113 (freon TF) 1,300,000 130,000 1.6 0.93 J U 0.60 J 0.61 J 0.63 J 0.52 J 0.57 J freon 12 (dichlorodifluoromethane) 4,400 440 21 2.9 2.6 2.9 2.5 2.7 2.3 J 2.9 feon 22 2,200,000 220,000 NA NA NA NA 6.3 1.5 50 J 9.9 1.5 hexane NA NA NA U U U 0.36 J 0.45 J 5.4 0.36 J 0.74 J hexane 31,000 3,100 U U U 0.72 0.91 7.2 0.40 J 0.89 isopropyl alcohol NA NA NA U 12 21 28 28 34 24 63 mp-xylene (sum of isomers) 4,400 440 3.8 1.7 2.7 1.7 J 1.7 J 1.7 J 2.6 1.6 J 0.65 J methyl butyl ketone NA	0.40 J
freon 12 (dichlorodifluoromethane) 4,400 440 21 2.9 2.6 2.9 2.5 2.7 2.3 J 2.9 freon 22 2,200,000 220,000 NA U U U 0.36 J 0.45 J 5.4 0.36 J 0.74 J 0.89 1.5 6.0 0.72 0.90 J 7.2 0.40 J 0.89 1.6 0.72 0.91 7.2 0.40 J 0.89 1.6 0.72 0.91 7.2 0.40 J 0.89 1.6 1.6 0.68 J 0.74 J 0.89 1.6 1.6 1.6 0.6 3.0 0.72 J 0.91 7.2 0.40 J 0.89 1.6 1.6 1.6 0.36 1.7 1.7 1.7 1.7 1.7 1.7 1.7 1.7 1.7 1.7 1.7 1.7 1.7 1.7 1.7	1.3
freon 22 2,200,000 220,000 NA NA NA 6.3 15 50 J 9.9 15 heptane NA NA U U U U 0.36 J 0.45 J 5.4 0.36 J 0.74 J hexane 31,000 3,100 U U U U 0.72 0.91 7.2 0.40 J 0.89 isopropyl alcohol NA NA NA U 12 21 28 28 34 24 63 m.pxylene (sum of isomers) 4,400 440 3.8 1.7 2.7 1.7J 1.7J 2.6 1.6 J 0.65 J methyl butyl ketone NA NA NA U U U 0.78 J U 0.25 J U methyl butyl ketone 130,000 22,000 2.8 2.0 2.2 2.6 7.0 B 4.6 1.5 6.6 methyl inethacrylate NA NA NA NA <t< td=""><td>0.57 J</td></t<>	0.57 J
heptane	2.8
Dexane 31,000 3,100 U U U 0,72 0,91 7.2 0.40 J 0.89	50
Sopropy alcohol NA	0.34 J
Na	0.24 J
Max	19
methyl ethyl ketone 220,000 22,000 2.8 2.0 2.2 2.6 7.0 B 4.6 1.5 6.6 methyl isobutyl ketone 130,000 13,000 U U U 0.83 J 3.1 U 0.43 J 0.44 J methyl methacrylate NA NA NA NA NA U 0.66 J 0.66 J 0.66 J 0.66 J 0.62 J U U U 0.51 J 1.6 J U 0.62 J U U 0.51 J 1.6 J U 0.62 J U U 0.51 J 1.6 J 1.8 1.2 J 3.3 3.3 1.2 J 3.3 3.3 3.3 3.3 3.3	0.99 J
methyl isobutyl ketone 130,000 13,000 U U U 0.83 J 3.1 U 0.43 J 0.44 J methyl methacrylate NA NA NA NA NA U 0.66 J 0.79 J 0.43 J 0.66 J 0.66 J 0.36 U U U 0.50 J 0.99 J 0.79 J 0.43 J 0.66 J 0.61 J 0.06 J 0.62 J U U 0.51 J 1.6 J U 0.62 J U U 0.51 J 1.6 J 1.8 J 1.2 J 3.3 3.3	U
methyl methacrylate NA NA NA NA NA NA U <td>4.0</td>	4.0
methyl tert-butyl ether 31,000 3,100 U 0.50 J 0.99 J 0.79 J 0.43 J 0.66 J naphthalene 3.6 0.36 U U U U 0.51 J 1.6 J U 0.62 J U n-Butane NA NA NA NA NA 1.7 16 1.8 1.2 J 3.3	1.1 J
methylene chloride 12,000 1,200 U 0.95 U 0.50 J 0.99 J 0.79 J 0.43 J 0.66 J naphthalene 3.6 0.36 U U U U 0.51 J 1.6 J U 0.62 J U n-Butane NA NA NA NA NA 1.7 16 1.8 1.2 J 3.3	U U
naphthalene 3.6 0.36 U U U 0.51 J 1.6 J U 0.62 J U n-Butane NA NA NA NA NA 1.7 16 1.8 1.2 J 3.3	U
n-Butane NA NA NA NA NA 1.7 16 1.8 1.2 J 3.3	1.2 J
	0.69 J
o-xylene 4,400 440 1.6 0.66 0.71 0.70 J 0.58 J U 0.62 J 0.16 J	0.69 J 0.34 J
0-x)virie 44,000 4.400 0.78 0.69 0.71 0.70 0.503 0.79 0.14J 0.31J U	0.34 J
Styrine 44,000 4,000 0.78 0.99 0.363 0.203 0.793 0.143 0.513 U tert-Butyl alcohol NA NA NA NA NA U 1.4.1 1.1 0.601 9.0.1	U.43 J
CET-EMPT aCOUNT NA NA NA NA U U U U U U U U U	U
Centationtentyliner Del 1.0	U
tectanyuonnaan NA NA 11 1.6 0 0.613 2.33 0 0 0 0 0 0 0 0 0 0 0 0 0 0 0 0 0 0	0.88
totterie 220,000 22,000 4.9 5.1 2.3 1.2 1.0 5.8 1.7 5.2 trichlorothylene (tee) 30 3 830 10 7.3 13 12 2.4 U 2.6	3.5
Infinitoriority	3.3 IJ

J- The analyte was positively identified; the quantitation is an estimation. NA- Not Available

Table 5 **Building 774 and 776 SSVM Performance Monitoring** Sub-Slab Vapor, Indoor and Outdoor Air Results

Sample Location			776-IA								
Sample ID	Sub-slab Vapor		776IA1CA	776IA1DA	776IA1EA	776IA1FA	776IA1GA	776IA1HA	776IA1IA	776IA1JA	776IA1LA
Sample Type	Screening Level*	Indoor Air Screening	Indoor	Indoor	Indoor	Indoor	Indoor	Indoor	Indoor	Indoor	Indoor
Sample Date	$(\mu g/m^3)$	Level* (µg/m³)	4-May-2011	6-Sep-2011	21-Oct-2011	25-Jan-2012	6-Aug-2012	21-Feb-2013	8-Aug-2013	30-Jan-2014	17-Jul-2014
Sample Depth (ft bgs / ags)	(1.8 /		5	5	5	5	5	5	5	5	5
Sample Collection Duration (hr)			12	12	12	12	12	12	12	12	12
Volatiles (TO-15) in μg/m ³											
1,1,1-trichloroethane	220,000	22,000	U	U	U	U	U	U	U	U	U
1,1,2,2-tetrachloroethane	2.1	0.21	U	U	U	U	U	U	U	U	U
1,2,4-trimethylbenzene	310	31	1.2	1.7	0.85	U	0.55 J	U	U	U	0.32 J
1,2-dichloroethane	4.7	0.47	U	0.53 J	U	U	U	U	U	U	0.27 J
1,3,5-trimethylbenzene	NA	NA	U	U	U	U	U	U	U	U	U
1,3-dichlorobenzene	NA	NA	U	U	U	U	U	U	U	U	U
1,4-dioxane	NA	NA	U	U	U	U	U	U	U	U	U
2,2,4-trimethylpentane	NA	NA	U	U	U	0.30 J	U	U	0.20 J	U	U
4-ethyltoluene	NA	NA	U	U	U	U	U	U	U	U	0.090 J
4-isopropyltoluene	NA	NA	NA	U	U	U	0.33 J	U	U	U	U
acetone	1,400,000	140,000	54	47	30	18	68	28	22	U	20
benzene	16	1.6	0.49	0.36 J	1.4	0.67 J	0.40 J	1.4	0.29 J	2.4	0.18 J
bromomethane	220	22	U	U	U	U	U	U	U	U	U
carbon disulfide	31,000	3,100	0.41 J	0.82	U	U	0.64 J	U	0.21 J	0.26 J	0.82 J
carbon tetrachloride	20	2	0.51	0.77 J	U	0.57 J	0.46 J	0.44 J	0.41 J	0.55 J	0.51 J
chlorobenzene	2,200	220	U	U	U	U	U	U	U	U	0.33 J
chloroethane	NA	NA	U	U	U	U	U	U	U	U	U
chloroform	5.3	0.53	U	U	0.55 J	0.32 J	0.25 J	U	U	U	0.29 J
chloromethane	3,900	390	1.8	1.5	U	1.4 J	1.5	1.8	1.1	5.3	1.3
cis-1,2-dichloroethene	NA	NA	U	U	U	U	U	U	U	U	U
cumene	18,000	1,800	NA	NA	NA	U	U	U	U	U	U
cyclohexane	260,000	26,000	U	U	U	U	1.2	0.23 J	U	U	U
ethyl acetate	3,100	310	5.8	3.3	U	U	U	U	NA	U	U
ethylbenzene	49	4.9	0.71	0.93	1.3	0.47 J	1.1	0.29 J	0.37 J	0.50 J	0.45 J
freon 11 (trichlorofluoromethane)	31,000	3,100	1.4	1.7	1.3	1.4 J	1.4	1.4	1.3	1.6	1.5
freon 113 (freon TF)	1,300,000	130,000	U	0.93 J	U	U	0.57 J	0.63 J	0.51 J	0.75 J	U
freon 12 (dichlorodifluoromethane)	4,400	440	3.6	3.1	2.2	3.2 J	2.4 J	2.2 J	2.3 J	3.5	3.1
freon 22	2,200,000	220,000	NA	NA	NA	15	14	69	2.4	17	30
heptane	NA	NA	3.2	1.3	U	0.43 J	1.5	0.14 J	0.19 J	1.8	U
hexane	31,000	3,100	2.3	U	U	U	2.0	0.54 J	0.25 J	2.8	U
isopropyl alcohol	NA	NA	50	50	35	100	57	43	23	1.9 J	15
m,p-xylene (sum of isomers)	4,400	440	1.2 J	2.1	2.9	1.0 J	2.5	0.23 J	1.2 J	1.6 J	1.1 J
methyl butyl ketone	NA	NA	U	U	U	U	1.2 J	U	0.53 J	U	U
methyl ethyl ketone	220,000	22,000	3.3	4.1	U	0.84 J	6.5 B	2.1	2.6	U	2.0
methyl isobutyl ketone	130,000	13,000	U	U	U	0.83 J	2.7	1.1 J	1.5 J	U	1.5 J
methyl methacrylate	NA 21.000	NA 2.100	NA	NA	NA	U	U	U	U	U	U
methyl tert-butyl ether	31,000	3,100	U	U	U	U	U	U	U	U	U
methylene chloride	12,000	1,200	U	1.3	U	U	1.7 J	1.2 J	1.8	1.0 J	0.64 J
naphthalene	3.6	0.36	U	U	U	0.71 J	2.2 J	U	U	U	U
n-Butane	NA 4.400	NA	NA 0.44 I	NA 0.75	NA 0.00	2.4	8.9	2.2	3.5	8.5	0.77 J
o-xylene	4,400	440	0.44 J	0.75	0.88	0.46 J	0.81 J	U	0.66 J	0.47 J	0.36 J
styrene	44,000	4,400	1.1	1.0	0.82	0.33 J	1.9	U	0.16 J	U	0.35 J
tert-Butyl alcohol	NA 470	NA 47	NA	NA	NA	0.56 J	5.4 J	U	0.69 J	U	U
tetrachloroethylene (pce)	470	47	U	U	U	U	U	0.38 J	U	U	U
tetrahydrofuran	NA 220 000	NA 22 aaa	U	U	U	U	0.90 J	U	U	U	U
toluene	220,000	22,000	4.4	3.2	3.9	1.3	5.3	4.3	0.97	8.7	1.1
trichloroethylene (tce)	30	3	3.6	1.9	0.98	0.41 J	U	U	U	0.26 J	0.95 J
vinyl chloride	28	2.8	U	U	U	U	U	U	U	U	U

J- The analyte was positively identified; the quantitation is an estimation. NA- Not Available

Table 5 **Building 774 and 776 SSVM Performance Monitoring** Sub-Slab Vapor, Indoor and Outdoor Air Results

Sample Location	1						774/776-OA				
Sample ID	Sub-slab Vapor		776OA1DA	776OA1EA	774776OA1FA	774776OA1GA	774776OA1HA	774776OA1IA	774776OA1JA	774776OA1KA	774776OA1LA
Sample Type	Screening Level*	Indoor Air Screening	Outdoor	Outdoor	Outdoor	Outdoor	Outdoor	Outdoor	Outdoor	Outdoor	Outdoor
Sample Date	(μg/m ³)	Level* (µg/m³)	4-May-2011	6-Sep-2011	21-Oct-2011	25-Jan-2012	6-Aug-2012	21-Feb-2013	8-Aug-2013	30-Jan-2014	17-Jul-2014
Sample Depth (ft bgs / ags)	(1-8)		5	5	5	5	5	5	5	5	5
Sample Collection Duration (hr)			12	12	12	12	12	12	12	12	12
Volatiles (TO-15) in ug/m ³											
1,1,1-trichloroethane	220,000	22,000	U	U	U	U	U	U	U	U	U
1,1,2,2-tetrachloroethane	2.1	0.21	U	U	U	U	U	U	U	U	5.5
1,2,4-trimethylbenzene	310	31	U	1.7	0.60 J	U	1.8	U	0.48 J	U	0.11 J
1,2-dichloroethane	4.7	0.47	U	U	U	U	0.49 J	U	U	U	U
1,3,5-trimethylbenzene	NA	NA	U	U	U	U	0.51 J	U	U	U	U
1,3-dichlorobenzene	NA	NA	U	U	U	U	U	U	U	U	U
1,4-dioxane	NA	NA	U	U	U	U	U	U	U	U	U
2,2,4-trimethylpentane	NA	NA	U	U	U	U	0.94 J	U	0.80 J	4.2	U
4-ethyltoluene	NA	NA	U	U	U	U	0.53 J	U	U	U	U
4-isopropyltoluene	NA	NA	U	U	U	U	0.8 J	U	U	U	U
acetone	1,400,000	140,000	18	53	6.8	1.9 J	97	15	13	7.0 J	9.1 J
benzene	16	1.6	U	0.39 J	U	0.63	0.92 J	0.61 J	0.47 J	0.91	0.16 J
bromomethane	220	22	U	U	U	U	U	U	U	U	U
carbon disulfide	31,000	3,100	0.6	0.35 J	U	U	2.3 J	U	2	U	0.50 J
carbon tetrachloride	20	2	0.51	0.90 J	U	0.51 J	0.5 J	0.47 J	0.42 J	0.55 J	0.48 J
chlorobenzene	2,200	220	U	U	U	U	U	U	U	U	U
chloroethane	NA	NA	U	U	U	U	U	U	U	U	U
chloroform	5.3	0.53	U	U	U	U	U	U	U	U	U
chloromethane	3,900	390	U	1.1	0.76	1.2	1.4 J	1.5	1.1	1.6	1.0
cis-1,2-dichloroethene	NA	NA	U	0.48 J	U	U	U	U	U	U	U
cumene	18,000	1,800	NA	NA	NA	U	U	U	U	U	U
cyclohexane	260,000	26,000	U	U	U	U	5.1	U	1.1	U	U
ethyl acetate	3,100	310	U	U	U	U	U	U	NA	U	U
ethylbenzene	49	4.9	U	U	1.1	U	2.1	U	0.37 J	0.24 J	U
freon 11 (trichlorofluoromethane)	31,000	3,100	1.3	1.7	1.3	1.4	1.4 J	1.4	1.1	1.5	1.3
freon 113 (freon TF)	1,300,000	130,000	U	0.86 J	U	0.56 J	0.61 J	0.64 J	0.57 J	0.68 J	U
freon 12 (dichlorodifluoromethane)	4,400	440	U	2.9	2.5	2.8	3.4 J	2.7	2.2 J	3.2	2.8
freon 22	2,200,000	220,000	NA	NA	NA	U	2.1 J	1.1 J	1.2 J	1.2 J	0.94 J
heptane	NA	NA	1.2	U	U	U	3.6	U	0.37 J	1.2	U
hexane	31,000	3,100	0.9	U	U	0.42 J	8.2	0.48 J	0.73	0.96	U
isopropyl alcohol	NA	NA	U	U	1.2	U	14 J	U	5.6 J	U	0.98 J
m,p-xylene (sum of isomers)	4,400	440	U	1.1 J	2.7	0.33 J	6.2	U	0.98 J	0.68 J	0.20 J
methyl butyl ketone	NA	NA	U	U	U	U	0.56 J	1.5	0.33 J	U	U
methyl ethyl ketone	220,000	22,000	U	8.7 J	U	0.42 J	6.7 B	U	15	1.2 J	2.2
methyl isobutyl ketone	130,000	13,000	U	U	U	U	U	U	0.25 J	U	0.11 J
methyl methacrylate	NA	NA	NA	NA	NA	U	U	U	U	U	U
methyl tert-butyl ether	31,000	3,100	U	U	U	U	U	U	U	U	U
methylene chloride	12,000	1,200	U	0.92	0.56	0.50 J	2.0 J	0.98 J	1.3 J	0.92 J	U
naphthalene	3.6	0.36	U	U	U	U	3.1 J	U	U	U	U
n-Butane	NA	NA	NA	NA	NA	1.8	24	1.4	1.3	4.7	U
o-xylene	4,400	440	U	0.44 J	0.97	0.12 J	2.2	U	0.43 J	0.21 J	U
styrene	44,000	4,400	U	U	U	U	1.2 J	U	0.25 J	U	U
tert-Butyl alcohol	NA	NA	NA	NA	NA	U	1.2 J	U	0.73 J	U	U
tetrachloroethylene (pce)	470	47	U	U	U	U	U	U	0.91 J	U	U
tetrahydrofuran	NA	NA	U	1.3	U	U	8.2 J	U	U	U	U
toluene	220,000	22,000	1	5.8	3.5	0.73 J	20	0.39 J	5.6	1.9	0.37 J
trichloroethylene (tce)	30	3	0.98	2.6	0.60 J	U	U	U	U	1.2	0.53 J
vinyl chloride	28	2.8	U	U	U	U	U	U	U	U	U

Notes: U - Not detected.

J- The analyte was positively identified; the quantitation is an estimation. NA- Not Available

(http://www.epa.gov/reg3hscd/risk/human/rb-concentration_table/Generic_Tables/index.htm)

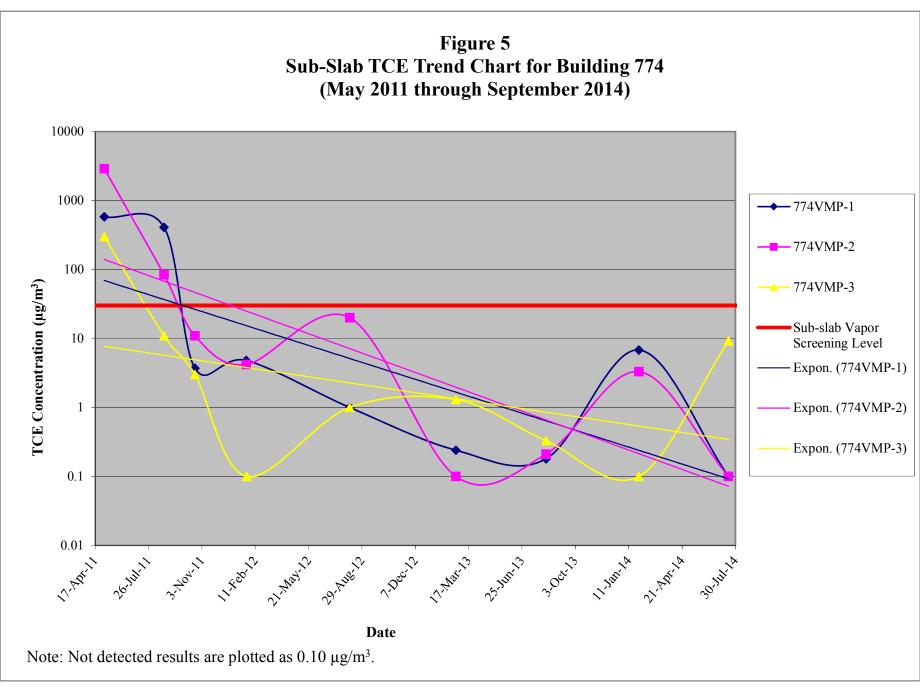
Table 6 Buildings 774 and 776 SSVM System Performance Monitoring Influent Air Results

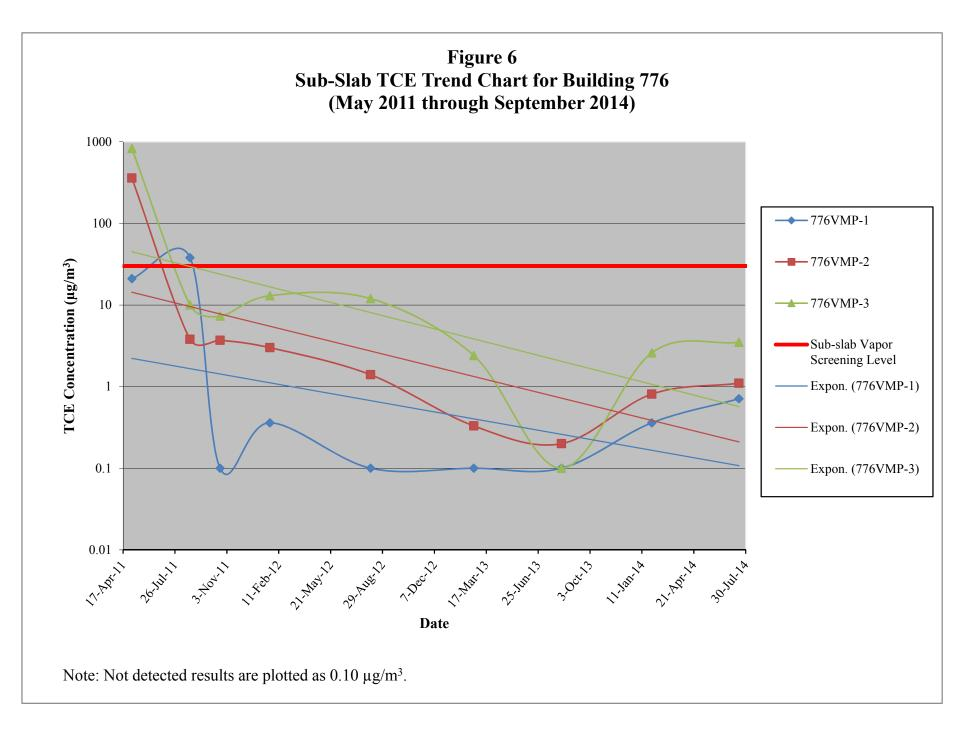
G 1 T 4						774776- Influent					
Sample Location Sample ID	774776CA01AA	774776CA01AB	774776CA01AC	774776CA01AD	774776CA01AE	774776CA01AF	774776CA01AG	774776CA01AH	774776CA01IA	774776CA01JA	774776CA01KA
Sample Type	Influent	Influent	Influent	Influent	Influent	Influent	Influent	Influent	Influent	Influent	Influent
Sample Type Sample Date	6-Jun-2011	23-Aug-2011	14-Oct-2011	14-Oct-2011	25-Oct-2011	24-Jan-2012	3-Aug-2012	15-Feb-2013	7-Aug-2013	28-Jan-2014	16-Jul-2014
Sample Depth (ft bgs / ags)	0-Jun-2011 na	23-Aug-2011 na	14-Oct-2011 na	14-Oct-2011 na	25-Oct-2011 na	24-Jan-2012 na	na	15-Feb-2015 na	7-Aug-2013 na	28-Jan-2014 na	10-Jul-2014 na
Sample Collection Duration (hr)	quick grab	quick grab	quick grab	quick grab	quick grab	quick grab	quick grab	quick grab	quick grab	quick grab	quick grab
•	quick grab	quick grab	quick gran	quick grab	quick gran	quick grab	quick grab	quick gran	quick gran	quick gran	quick grab
Volatiles (TO-15) in μg/m ³		4.0	6.0			501	2.0	0.01.7	1.0	**	**
1,1,1-trichloroethane	6.6 9.5	4.0	6.9	6.1	6.5 1.7	5.0 J	2.9 0.69 J	0.91 J	1.8 0.56 J	U U	U
1,2,4-trimethylbenzene		3.1	U	U		U		U			U
1,3,5-trimethylbenzene	4.7	2.2	U	U	0.55 J	U	U	U	U	U	U
1,3-dichlorobenzene	U	U	U	U	U	U	0.81 J	U	U	U	U
2,2,4-trimethylpentane	U	U	U	U	U	U	U	U	0.23 J	U	U
4-ethyltoluene	6.9	1.0	U	U	U	U	U	U	U	U	U
4-isopropyltoluene	NA	NA	NA	NA	NA	U	0.34 J	U	0.35 J	U	U
acetone	50	30	300	440	27	16 J	23 B	28	35	19 J	63
benzene	0.45 J	4.1	0.42 J	0.7	0.97	1.8 J	0.30 J	0.25 J	0.33 J	3.9	0.65 J
carbon disulfide	0.73	U	U	U	U	U	0.46 J	0.21 J	U	U	U
carbon tetrachloride	U	U	U	U	0.96	U	0.54 J	1.8	0.51 J	U	1.5 J
chloroform	15	4.3	3.6	5.0	4.6	3.6 J	4.9	2.2	5.7	0.93 J	4.4 J
chloromethane	U	U	U	U	U	U	0.71 J	1.5	0.61 J	2.0 J	1.7 J
cis-1,2-dichloroethene	1.80	U	U	U	U	U	U	U	U	U	U
cumene	NA	NA	NA	NA	NA	U	U	U	U	U	0.98 J
cyclohexane	U	U	U	U	U	U	0.36 J	0.38 J	0.14 J	U	U
ethylbenzene	0.62 J	0.93	U	U	0.79	U	0.38 J	U	0.47 J	U	0.32 J
freon 11 (trichlorofluoromethane)	50	130	83	59	49	40	61	29	35	14	24
freon 113 (freon TF)	U	1.9	1.1 J	1.0 J	U	U	0.82 J	0.5 J	0.65 J	U	U
freon 12 (dichlorodifluoromethane)	3.7	16	6.1	6.1	6.4	11 J	7.1	4.7	6.5	4.4 J	6.9 J
freon 22	NA	NA	NA	NA	NA	320	94	33	45	42	510
heptane	0.83	12	U	U	0.87	1.9 J	0.37 J	U	0.30 J	2.5 J	U
hexane	U	U	U	U	U	U	0.66 J	0.27 J	0.27 J	U	U
isopropyl alcohol	U	U	U	U	U	U	7.9 J	2.1 J	13	U	10 J
m,p-xylene (sum of isomers)	1.3 J	3.3	U	U	2.4	U	0.99 J	U	1.4 J	U	0.50 J
methyl ethyl ketone	14	4.4	300	400	15	4.8 J	2.5 B	0.45 J	5	U	4.7 J
methyl isobutyl ketone	U	U	U	U	U	U	0.28 J	U	0.46 J	U	U
methylene chloride	2.2	U	U	U	U	U	0.64 J	1 J	0.41 J	3.8 J	U
naphthalene	U	U	U	U	U	U	1.9 J	U	U	U	U
n-Butane	NA	NA	NA	NA	NA	2.9 J	1.7	3.4	1.1 J	7.3	U
o-xylene	0.84	1.8	U	U	1.0	U	0.42 J	U	0.53 J	U	U
styrene	U	U	U	U	U	U	0.15 J	U	0.14 J	U	U
tert-Butyl alcohol	NA	NA	NA	NA	NA	U	U	U	1.9 J	U	U
tetrachloroethylene (pce)	3.4	2.4	2.3	12	3.5	U	1.5	U	1.1 J	U	1.6 J
tetrahydrofuran	120	6.0	600	770	5.2	U	1.4 J	1.8 J	0.24 U	U	U
toluene	1.8	2.2	0.96	1.4	2.2	0.83 J	1.2	0.17 J	1.1	0.67 J	0.72 J
trichloroethylene (tce)	510	240	670	1,200	650	300	190	20	120	32	97
vinyl chloride	U	U	U	U	U	U	U	U	U	U	U

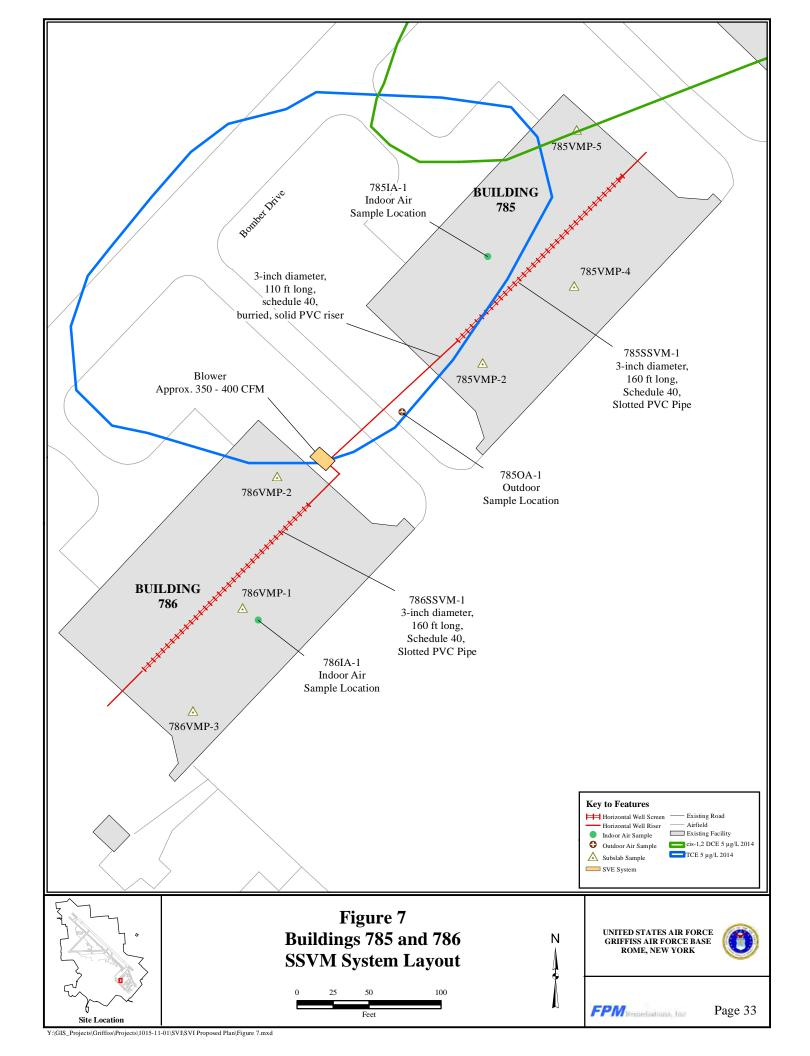
Notes:

Notes:
U - Not detected.
J- The analyte was positively identified; the quantitation is an estimation.
NA- Not Available

 $\mu g/m^3$: microgram per cubic meter B - Analytes detected in the trip blank.







In addition to sub-slab sampling, indoor and outdoor air quality samples were also collected. No indoor or outdoor air results at Buildings 785 and 786 were above the EPA screening levels.

3.5.2.4 Ongoing Operations and Maintenance - Building 785 and 786

The Building 785 and 786 SSVM system has operated since May 2011. O&M includes weekly system component readings (system temperature, flow, vacuum and motor status), semi-annual VMP vacuum measurements, and GAC disposal and replacement every four months. Indoor and outdoor air sampling, sub-slab vapor sampling, and influent sampling are conducted semi-annually during the heating and cooling months (CAPE/FPM, January 2015). The system was shut down August 2013 and re-started September 2014 due to an electrical supply problem caused by renovations to Buildings 785 and 786. Prior to this shut down, semi-annual monitoring results from 2011 to 2014 show a decrease in TCE sub-slab vapor and indoor air concentrations. TCE concentrations decreased from 19 μ g/m³ to 7.2 μ g/m³ at 785VMP-2, 88 μ g/m³ to 17 μ g/m³ at 785VMP-4, 140 μ g/m³ to 7 μ g/m³ at 785VMP-5, 84 μ g/m³ to 16 μ g/m³ at 786VMP-1, 260 μ g/m³ to 150 μ g/m³ at 786VMP-2, and 51 μ g/m³ to 6.5 μ g/m³ at 786VMP-3. Semi-annual monitoring continued during the system shutdown to evaluate the rebound potential. Results showed that TCE concentrations increased to 400 μ g/m³ at 785VMP-2, 170 μ g/m³ at 785VMP-4, 510 μ g/m³ at 785VMP-4, 510 μ g/m³ at 785VMP-5, 270 μ g/m³ at 786VMP-1, 410 μ g/m³ at 786VMP-2, and 200 μ g/m³ at 786VMP-3.

No indoor air TCE concentrations were detected above the 2014 industrial EPA RSL (3 $\mu g/m^3$) from 2011 to 2014. All sub-slab vapor, indoor air, and outdoor air sampling results are presented in Table 7 and influent air sampling results are presented in Table 8. Figures 8 and 9 show the trend for sub-slab results at Buildings 785 and 786 since the start-up of the SSVM system. All indoor and outdoor air concentrations were within an acceptable range and did not pose any unacceptable risk to building occupants.

3.6 Protectiveness of Interim Remedial Action

Performance monitoring data collected and evaluated from January 2011 through July 2014 shows that the systems are protective of human health. This data was compared to human health risk-based screening levels for inhalation of indoor air for an industrial scenario. The screening levels are identified as the current EPA RSLs (November 2014) for indoor air available at http://www.epa.gov/region9/superfund/prg/. All indoor air results are below the 2014 industrial EPA RSLs.

4 SCOPE AND ROLE OF OPERABLE UNIT

To date, remedies have been selected for 40 sites at the former Griffiss AFB. Two of these sites include the SD-052-02 Building 775 and SD-052-01 Apron 2 Chlorinated Plume Sites. The RODs for these sites were finalized in 2008 and selected the remedies for groundwater contamination. It was stated in these RODs, that SVI would be addressed separately. Therefore, this document has been prepared to provide the recommended action to address SVI potential associated with the contaminated groundwater at these sites. This is the final decision document

Table 7 Buildings 785 and 786 SSVM System Performance Monitoring Sub-Slab Vapor, Indoor and Outdoor Air Results

Sample Location			I				785V	MP_2				
Sample ID	Sub-slab Vapor	Indoor Air	785VMP0202AD	785VMP0202AE	785VMP0202AF	785VMP0202AG	785VMP0202AH	785VMP0202IA	785VMP0202JA	785VMP0202KA	785VMP0202LA	785VMP0202MA
Sample Type	Screening Level*	Screening Level*	sub-slab	sub-slab	sub-slab	sub-slab	sub-slab	sub-slab	sub-slab	sub-slab	sub-slab	sub-slab
Sample Type Sample Date	(μg/m³)	(μg/m³)	18-Mar-2011	24-Aug-2011	24-Oct-2011	31-Jan-2012	8-Aug-2012	6-Mar-2013	9-Aug-2013	3-Oct-2013	29-Jan-2014	18-Jul-2014
Sample Depth (ft bgs / ags)	(μg/m)	(µg/m)	2.5	2.5	2.5	2.5	2.5	2.5	2.5	2.5	2.5	2.5
Sample Collection Duration (hr)			0.5	0.5	0.5	0.5	0.5	0.5	0.5	0.5	0.5	0.5
Volatiles (TO-15) in µg/m ³			0.0	0.0	0.0	0.0	OLD.	010	U.S	U.S	010	0.0
1,1,1-trichloroethane	220,000	22.000	U	U	U	0.57 J	U	U	U	0.43 J	U	U
1.2.4-trimethylbenzene	310	31	1.5	1.4	Ü	U	3.7	1.6	Ü	U	Ü	1.4 J
1.2-dichloroethane	4.7	0.47	U	U	Ü	Ü	U	U	Ü	Ü	U	U
1.3.5-trimethylbenzene	NA	NA	Ü	Ü	Ü	Ü	1.0	0.46 J	Ü	Ü	U	0.38 J
1.3-butadiene	4.1	0.41	U	U	U	U	U	U	U	U	U	U
1.3-dichlorobenzene	NA	NA	Ü	Ü	Ü	Ü	3.0	37	Ü	Ü	U	3.1
1,4-dioxane	NA	NA	U	Ü	Ü	U	U	U	Ü	0.36 J	U	6.6 J♦
2,2,4-trimethylpentane	NA	NA	Ü	Ü	1.2	Ü	1.5	5.8	0.17 J	U	U	U
4-ethyltoluene	NA	NA	0.65 J	Ü	U	Ü	1.2	0.65 J	U	Ü	U	0.30 J
4-isopropyltoluene	NA	NA	NA	NA	NA	Ü	0.33 J	U	Ü	U	U	U
acetone	1,400,000	140.000	10	17	3.2	0.76 J	12 JB	4.5 J	15	8.7 J	3.2 J	28
benzene	16	1.6	2.9	0.65	2.2	U	U	U	0.64	0.16 J	0.72	0.68 J
bromodichloromethane	3.3	0.33	U	U	U	U	U	U	U	U	U	U
carbon disulfide	31,000	3,100	0.82	0.63	U	U	0.86 J	U	0.70 J	0.41 J	0.43 J	4.7
carbon tetrachloride	20	2	U	U	0.70 J	0.49 J	0.46 J	0.44 J	0.46 J	U	0.33 J	0.86 J
chlorobenzene	2.200	220	U	U	U.703	U	U	U	U	U	U	U
chloroethane	2,200 NA	NA NA	U	U	U	U	U	U	U	U	U	U
chloroform	5.3	0.53	1.5	U	U	U	U	U	0.16 J	0.55 J	0.24 J	26 J
chloromethane	3,900	390	1.4	1.1	U	3.5	37	0.21 J	8.8	3.7	5.1	12 J
cis-1.2-dichloroethene	NA	NA	U U	U	U	U	U	U.213	U	0.5 J	0.24 J	2.0
cumene	18,000	1.800	NA NA	NA NA	NA NA	U	U	U U	U	U	U.24 J	0.19 J
dibromochloromethane	10	NA	U	U	U	U	U	U	U	U	U	0.193
ethylbenzene	49	4 9	1.5	U	0.75	U	1.2	1.8	0.49 J	0.14 J	0.27 J	0.76 J
freon 11 (trichlorofluoromethane)	31,000	3.100	1.3	1.8	1.5	1.4	1.3	1.3	1.2	1.1	1.1 J	2.7
freon 113 (freon TF)	1.300.000	130.000	U	0.78 J	U	0.58 J	0.59 J	0.61 J	0.59 J	0.79 J	0.88 J	2.6 J
freon 12 (dichlorodifluoromethane)	4,400	440	2.8	3.1	2.6	2.9	2.4 J	2.3 J	2.5	2.3 J	3.1	4.6 J
freon 22	2.200.000	220.000	NA NA	NA NA	NA	U	U U	0.81 J	0.90 J	0.83 J	U	2.0 J
heptane	NA	NA	2.1	U	1.8	U	3.8	3.4	0.22 J	U.833	U	U U
hexane	31,000	3,100	6.9	U	6.1	U	1.3	9.8	0.18 J	0.2 J	U	7.5
isopropyl alcohol	NA	NA	U	U	U	U	13	470	2.4 J	U	U	29
m,p-xylene (sum of isomers)	4,400	440	4.7	0.93 J	2.3	0.21 J	4.5	6.8	0.93 J	0.35 J	0.63 J	1.6 J
methyl butyl ketone	4,400 NA	NA NA	U U	U.93 J	U	U.213	0.47 J	U.8	1.0 J	0.25 J	U.03 J	1.0 J 1.2 J♦
methyl ethyl ketone	220.000	22.000	3	4.1	U	U	3.3 B	6.3	7.1	U.233	U	1.2 3
methyl isobutyl ketone	130.000	13.000	U	4.1 U	U	U	3.3 B 1.0 J	U.5	1.2 J	1.5	U	1.2 J
methyl tert-butyl ether	31,000	3.100	U	U	U	U	U	U	U	U	U	0.38 J
methylene chloride	12,000	1 200	1.4	U	U	II.	2.4	U	0.40 J	0.41 J	U	0.45 J♦
naphthalene	3.6	0.36	1.4 U	U	U	U	2.4 2.2 J	U	U.40 J	U.41 J	U	U.45 J◆
n-Butane	NA	0.36 NA	NA NA	NA NA	NA NA	0.64 J	6.3	0.52 J	1.3	1 J	1.6	2.9
	NA NA	NA NA	NA NA	NA NA	NA NA	U.64 J	0.68 J	U.52 J	1.3 U	U	U U	2.9 U
n-Propylbenzene	NA 4,400	NA 440	NA 1.3	NA U	0.71	U	0.68 J 1.6	2.4	0.27 J	0.14 J	0.23 J	0.68 J
o-xylene	4,400 44,000	440	1.3 U	U	0.71 U	U	0.46 J	0.37 J	0.27 J U	0.14 J U		0.68 J 0.29 J
styrene				NA		U		U.37 J	2.7 J	1.6 J	U U	
tert-Butyl alcohol	NA 470	NA 47	NA U	NA U	NA U	U	1.8 J			1.6 J U	U	8.9 J U
tetrachloroethylene (pce)	470				U	U 4.6 J	0.73 J	0.58 J	0.51 J			
tetrahydrofuran	NA	NA 22.000	8.2	11			87	U	68	46	13 J	95 J
toluene	220,000	22,000	15	3.3	6.2	0.36 JB	3.8	7.5	2.3	0.47 J	1.1	1.9
trichloroethylene (tce)	30	3	U	19	8.9	1.0 J	9.1	0.68 J	7.2	37	6.1	400
vinyl chloride Notes:	28	2.8	U	U	U	U	U	U	U	U	U	U

Notes:
U - Not detected.
J - The analyte was positively identified; the quantitation is an estimation.
NA-Not Available

NA- Not Available
ggm², microgram per cubic meter.

Exceedance of EPA Commercial Regional Screening Levels.

B- Analyses detected in the trip blank.

*Denotes higher nominal value of duplicate sample result.

*USEPA Industrial Screening Levels (associated with risk range of 10-4 to 10-6)

(http://www.epa.gov/reg3/bscd/risk/human/rb-concentration_table/Generie_Tables/index.htm)

Table 7 Buildings 785 and 786 SSVM System Performance Monitoring Sub-Slab Vapor, Indoor and Outdoor Air Results

Sample Location							785V	MP_4				
Sample ID	Sub-slab Vapor	Indoor Air	785VMP0401AA	785VMP0401AB	785VMP0401AC	785VMP0401AD	785VMP0401AG	785VMP0401HA	785VMP0401IA	785VMP0401JA	785VMP0401KA	785VMP0401LA
Sample Type	Screening Level*	Screening Level*	sub-slab									
Sample Type Sample Date	(μg/m³)	(μg/m³)	18-Mar-2011	24-Aug-2011	24-Oct-2011	31-Jan-2012	8-Aug-2012	6-Mar-2013	9-Aug-2013	3-Oct-2013	28-Feb-2014	18-Jul-2014
Sample Depth (ft bgs / ags)	(μg/m)	(µg/m)	1	1	1	1	1	1	1	1	1	1
Sample Collection Duration (hr)			0.5	0.5	0.5	0.5	0.5	0.5	0.5	0.5	0.5	0.5
Volatiles (TO-15) in µg/m ³			0.3	0.3	0.5	0.3	0.5	0.0	0.0	0.3	0.3	0.0
1,1,1-trichloroethane	220,000	22.000	1.7	0.72 J	U	U	0.40 J	U	0.28 J	0.93 J	0.56 J	U
1.2.4-trimethylbenzene	310	31	0.95	6.7	1.8	0.45 J	15	1.4	1.4	1.1 J	0.20 J	U
1.2-dichloroethane	4.7	0.47	U	U	U	U	U	U	U	U	U	U
1,3,5-trimethylbenzene	NA	NA	U	2.1	0.50 J	U	3.9	0.49 J	0.39 J	U	0.072 J	U
1.3-butadiene	4.1	0.41	U	U	U	U	U	U	U	U	U	U
1.3-dichlorobenzene	NA	NA	U	U	U	U	U	30	1.8	U	U	U
1,4-dioxane	NA NA	NA NA	U	U	U	U	U	U	U	U	U	U
2,2,4-trimethylpentane	NA	NA	U	1.5	3.9	0.58 J	U	5.5	0.71 J	U	U	Ü
4-ethyltoluene	NA NA	NA NA	U	2.7	0.85	U	3.6	0.49 J	0.31 J	U	U	U
4-isopropyltoluene	NA NA	NA	NA	NA	NA	U	1.6	U	U	1.1 J	U	U
acetone	1,400,000	140.000	15	16	U	4.9 J	44	8.1 J	73	120	7.2 J	7900
benzene	16	1.6	4.9	4.2	8.4	0.64	0.57 J	0.61 J	0.58 J	0.89 J	0.58 J	U
bromodichloromethane	3.3	0.33	2.6	U	U	U	U	U	U	U	U	U
carbon disulfide	31,000	3,100	4.8	13	9.2	1.1 J	12	0.48 J	2.7	8.3	2.0	U
carbon tetrachloride	20	2	U	U	U	0.51 J	0.47 J	0.43 J	0.39 J	U	U	U
chlorobenzene	2,200	220	U	0.66 J	U	U	U	U.453	U	U	U	U
chloroethane	2,200 NA	NA NA	U	U.003	U	U	U	U	U	U	U	U
chloroform	5.3	0.53	91	0.79	U	U	0.47 J	U	0.33 J	0.74 J	2.5	U
chloromethane	3,900	390	U	U	U	U	0.30 J	0.15 J	0.29 J	0.43 J	U	U
cis-1.2-dichloroethene	NA	NA	2.3	U	U	U	U.503	U.133	U.293	0.75 J	U	U
cumene	18,000	1.800	NA NA	NA NA	NA NA	U	U	U	U	1.5 J	U	U
dibromochloromethane	10	NA	U	U	U	U	U	U	U	1.3 J	U	U
ethylbenzene	49	4.9	1.1	6.1	4.9	0.58 J	3.9	3.1	1.9	1.8	0.39 J	U
freon 11 (trichlorofluoromethane)	31,000	3.100	0.86	1.7	1.3	1.4	1.4	1.3	1.1	1.3 J	0.83 J	U
freon 113 (freon TF)	1.300.000	130.000	1.1 J	0.86 J	U	0.58 J	0.69 J	0.64 J	0.60 J	0.91 J	0.97 J	U
freon 12 (dichlorodifluoromethane)	4,400	440	2.9	2.8	2.5	2.9	2.6	2.6	2.3 J	U.513	2.5	U
freon 22	2.200.000	220.000	NA	NA	NA	U	U U	0.77 J	0.88 J	U	0.75 J	U
heptane	NA	NA	3.6	5.3	8.2	0.45 JB	1.1	3.6	0.69 J	U	U	U
hexane	31,000	3,100	8.2	7.9	13	0.91 B	1.4	9.3	0.57 J	6	0.69	U
isopropyl alcohol	NA	NA NA	U	U	0.62	2.3 J	15	190	5.5 J	10 J	1.3 J	U
m,p-xylene (sum of isomers)	4,400	440	2.7	14	14	1.1 J	3.4	8.7	2.8	1.9 J	0.73 J	U
methyl butyl ketone	4,400 NA	NA	U	U U	U U	U	0.94 J	U	0.61 J	1.9 J	U.73 J	U
methyl ethyl ketone	220.000	22.000	2.3	2.7	U	0.82 J	10 B	4.4	14	19	U	2300
methyl isobutyl ketone	130.000	13.000	U	U U	U	U.823	1.3 J	U	1.7 J	U	2.9	U
methyl tert-butyl ether	31,000	3.100	U	U	U	U	U	U	U	U	U	U
methylene chloride	12,000	1.200	0.95	U	U	0.43 J	0.82 J	0.52 J	0.95 J	1.7 J	U	U
naphthalene	3.6	0.36	U.93	U	U	U.433	0.68 J	U.323	0.72 J	U U	U	U
n-Butane	NA	NA	NA NA	NA NA	NA NA	4.6	3.8	0.44 J	0.72 J	1.6 J	U	U
n-Propylbenzene	NA NA	NA NA	NA NA	NA NA	NA NA	U U	1.5	U.44.3	0.31 J	U	U	U
o-xylene	4,400	440	0.84	5.1	2.8	0.46 J	1.7	3.4	1.1	0.8 J	0.41 J	U
styrene	44,000	4.400	U.84	U	U U	U.403	0.30 J	0.35 J	0.34 J	0.8 J	U U	U
tert-Butyl alcohol	NA	4,400 NA	NA NA	NA NA	NA NA	U	1.8 J	U.33 J	1.2 J	2.2 J	U	U
tetrachloroethylene (pce)	470	47	U	U	1.0	U	1.8 J	0.62 J	0.34 J	0.4 J	U	U
tetrahydrofuran	NA	NA	U	U	U	U	3.4 J	U.02 J	U.343	0.4 J	U	20.000
toluene	220,000	22,000	26	23	42	2.2 B	5.9	8.1	3.3	4.2	1.2	20,000 U
trichloroethylene (tce)	30	3	720	23 88	33	2,2 B 3.5	3.9	8.1	3.3 17	4.2 54	27	170 J
vinyl chloride	28	2.8	720 U	88 U	33 U	3.5 II	U 39	J.	U U	54 U	U U	U
Vinyi chioride Notes:	48	2.0	U	U	U	U	U	U	U	U	U	U

Notes:
U - Not detected.
J - The analyte was positively identified; the quantitation is an estimation.
NA-Not Available

NA- Not Available
ggm², microgram per cubic meter.

Exceedance of EPA Commercial Regional Screening Levels.

B- Analyses detected in the trip blank.

*Denotes higher nominal value of duplicate sample result.

*USEPA Industrial Screening Levels (associated with risk range of 10-4 to 10-6)

(http://www.epa.gov/reg3/bscd/risk/human/rb-concentration_table/Generie_Tables/index.htm)

Sample Location Sample ID	Sub-slab Vapor	Indoor Air	785VMP0501AA	785VMP0501AB	785VMP0501AC	785VMP0501AD	785VMP-5 785VMP0501FA	785VMP0501GA	785VMP0501HA	785VMP0501IA	785VMP0501JA
Sample Type	Sub-siab vapor Screening Level*	Screening Level*	sub-slab	sub-slab	sub-slab	sub-slab	sub-slab	sub-slab	sub-slab	sub-slab	sub-slab
Sample Date	-		25-Aug-2011	24-Oct-2011	31-Jan-2012	8-Aug-2012	6-Mar-2013	9-Aug-2013	3-Oct-2013	29-Jan-2014	18-Jul-2014
Sample Depth (ft bgs / ags)	(μg/m ³)	(μg/m ³)	1	1	1	0-Aug-2012	1	9-Aug-2013	1	1	10-341-2014
											•
Sample Collection Duration (hr)			0.5	0.5	0.5	0.5	0.5	0.5	0.5	0.5	0.5
Volatiles (TO-15) in μg/m ³	220.000	22.000	4.0	1.0	0.52.1	0.747	**	0.54.7	1.4	**	**
1,1,1-trichloroethane	220,000	22,000	4.8 2.2	1.8	0.53 J U	0.74 J 0.69 J	U 0.71 J	0.54 J U	1.4 U	U 0.55 J	U
1,2,4-trimethylbenzene 1,2-dichloroethane	310 4.7	31 0.47	2.2 U	1.4 U	U	U.69 J	U./1.J	0.28 J	U	U.55 J	U
1,3,5-trimethylbenzene	NA	NA	0.85	U	U	U	0.31 J	U.28 J	U	U	U
1,3-butadiene	4.1	0.41	U.83	U	U	U	U.31 J	U	U	U	U
1,3-dichlorobenzene	NA	NA	U	U	U	U	17	U	U	U	U
1,4-dioxane	NA NA	NA NA	U	U	U	U	U	U	0.48 J	U	U
2,2,4-trimethylpentane	NA NA	NA NA	U	1.4	1.3	0.92	6.5	0.96	U.48 J	U	U
4-ethyltoluene	NA NA	NA NA	0.50 J	U 1.4	U U	U.92	0.34 J	U.96	U	U	U
4-isopropyltoluene	NA NA	NA NA	NA	NA NA	U	0.64 J	U	U	U	U	U
acetone	1,400,000	140,000	21	4.3	2.3 J	20 B	6.8 J	8.2 J	2.8 J	10 J	2600
benzene	1,400,000	1.6	0.39 J	2.6	0.64	0.50 J	0.69	0.38 J	0.27 J	0.62	U
bromodichloromethane	3.3	0.33	U	U	U	U	U	U	U	U	U
carbon disulfide	31,000	3,100	0.38 J	U	U	2.7	U	U	U	U	U
carbon tetrachloride	20	2	U.383	U	0.48 J	0.45 J	0.48 J	0.31 J	0.38 J	0.39 J	U
chlorobenzene	2,200	220	U	U	U	U	U	U	U	U	U
chloroethane	NA	NA NA	Ü	Ü	Ü	Ü	U	Ü	Ü	U	Ü
chloroform	5.3	0.53	2.8	0.74	U	U	U	0.19 J	0.21 J	U	46 J
chloromethane	3,900	390	U	U	Ü	0.97 J	0.85 J	0.48 J	0.42 J	1.4	U
cis-1,2-dichloroethene	NA	NA	2.1	Ü	Ü	U	U	0.41 J	U	U	Ü
cumene	18.000	1.800	NA	NA	0.41 J	Ü	Ü	U	Ü	Ü	Ü
dibromochloromethane	10	NA	U	U	U						Ü
ethylbenzene	49	4.9	2.3	1.6	1.8	3.8	2.1	U	0.7 J	0.55 J	U
freon 11 (trichlorofluoromethane)	31,000	3,100	2.2	2.3	1.4	1.5	1.4	1.5	1.4	1.4	U
freon 113 (freon TF)	1,300,000	130,000	0.86 J	U	U	0.58 J	0.62 J	0.50 J	0.58 J	0.60 J	U
freon 12 (dichlorodifluoromethane)	4,400	440	2.9	2.5	2.8	2.4 J	2.6	2.2 J	2,4 J	3.2	U
freon 22	2,200,000	220,000	NA	NA	U	U	0.95 J	0.90 J	U	1.2 J	U
heptane	NA	NA	U	1.9	0.70 JB	1.4	3.4	0.92	U	0.56 J	U
hexane	31,000	3,100	U	U	3.5 B	1.3	9.9	1.4	0.18 J	0.83	U
isopropyl alcohol	NA	NA	8.2	U	U	2.1 J	290	15	U	22	U
m,p-xylene (sum of isomers)	4,400	440	8.2	5.8	3.6	14	7.5	U	2 J	1.5 J	U
methyl butyl ketone	NA	NA	U	U	U	0.86 J	U	U	U	U	U
methyl ethyl ketone	220,000	22,000	2	U	0.37 J	4.3 B	3.9	0.49 J	U	1.5	1200
methyl isobutyl ketone	130,000	13,000	U	U	U	0.49 J	U	U	0.48 J	U	U
methyl tert-butyl ether	31,000	3,100	U	U	U	U	U	U	U	U	U
methylene chloride	12,000	1,200	3.7	U	U	0.59 J	0.6 J	0.43 J	1.7 J	0.72 J	U
naphthalene	3.6	0.36	U	U	U	0.46 J	U	U	U	U	U
n-Butane	NA	NA	NA	NA	4.8	4.4	1.5	0.57 J	0.64 J	3.0	U
n-Propylbenzene	NA	NA	NA	NA	U	U	U	U	U	U	U
o-xylene	4,400	440	3	1.5	1.7	4.7	2.4	U	0.63 J	0.58 J	U
styrene	44,000	4,400	U	U	U	0.64 J	U	U	U	0.58 J	U
tert-Butyl alcohol	NA	NA	NA	NA	U	0.96 J	U	0.55 J	U	2.5 J	U
tetrachloroethylene (pce)	470	47	2.2	U	U	U	U	U	0.3 J	U	U
tetrahydrofuran	NA	NA	U	U	0.21 J	0.41 J	U	U	U	U	6900
toluene	220,000	22,000	2.1	7.4	1.6 B	3.7	4.9	1.2	0.69 J	3.2	U
trichloroethylene (tce)	30	3	610	140	18	20	1.1	7	73	1.2	510
vinyl chloride	28	2.8	U	U	U	U	U	U	U	U	U
Notes: U - Not detected. J- The analyte was positively identified; the quantitation is an estimatio NA- Not Available ### Exceedance of EPA Commercial Regional Screening Levels. B- Analytes detected in the trip blank. D-Benotes higher nominal value of duplicate sample result. VSEPA Industrial Screening Levels (associated with risk range of 10-											

Sample Location	Cult als 1 37	Tender 1 4 1	7051 4 05	7051 107	7051 4 07	7057 + 00	785-IA	7057 4 10	7051+11	7051+12	7051412
Sample ID	Sub-slab Vapor	Indoor Air	785IA05 Indoor	785IA06	785IA07	785IA08	785IA09 Indoor	785IA10 Indoor	785IA11	785IA12 Indoor	785IA13
Sample Type	Screening Level*	Screening Level*	Indoor 24-Aug-2011	Indoor 24-Oct-2011	Indoor 27-Jan-2012	Indoor 8-Aug-2012	Indoor 6-Mar-2013	Indoor 9-Aug-2013	Indoor 3-Oct-2013	Indoor 28-Jan-2014	Indoor 17-Jul-2014
Sample Date	(μg/m³)	(μg/m ³)									
Sample Depth (ft bgs / ags)			5	5	5	5	5	5	5	5	5
Sample Collection Duration (hr)			12	12	12	12	12	12	12	12	12
Volatiles (TO-15) in μg/m ³											
1,1,1-trichloroethane	220,000	22,000	U	U	U	U	U	U	U	U	U
1,2,4-trimethylbenzene	310	31	1.7	1.4	U	0.37 J	U	0.49 J	U	U	0.42 J
1,2-dichloroethane	4.7	0.47	U	U	U	U	U U	U U	U	U	U
1,3,5-trimethylbenzene	NA 4.1	NA 0.41	U U	U	U U	U	0.32 J	U	U	U	0.15 J U
1,3-dichlorobenzene	NA		U	U	U	U	U.32 J		U	U	U
1,3-dicniorobenzene 1,4-dioxane	NA NA	NA NA	U	U	U	U	U	U U	U	U	11 J
2,2,4-trimethylpentane	NA NA	NA NA	U	0.52 J	0.29 J	U	U	U	U	U	U
4-ethyltoluene	NA NA	NA NA	U	U.52 J	U.29 J	U	U	U	U	U	0.12 J
	NA NA	NA NA	NA NA	NA NA	U	U	U	U	U	U	0.12 J
4-isopropyltoluene acetone	1,400,000	140,000	35	11	2.6 J	16 B	9.3 J	9.7 J	6.6 J	U	19
benzene	1,400,000	1.6	U	1.3	0.58 J	0.36 J	9.3 J U	9.7 J U	0.81 J	0.48 J	0.30 J
bromodichloromethane	3.3	0.33	U	U U	U.58 J	U.36 J	U	U	U.31 J	U.48 J	U.30 J
carbon disulfide	31,000	3,100	U	U	U	U	U	U	U	0.76 J	6.8
carbon distinde	20	2	U	U	0.53 J	0.44 J	U	0.48 J	0.43 J	0.76 J 0.49 J	0.51 J
chlorobenzene	2,200	220	U	U	U	U	U	U	U	U	U
chloroethane	NA	NA	U	U	U	0	U	U	0.3 J	U	U
chloroform	5.3	0.53	U	4.7	U	U	U	U	0.39 J	U	U
chloromethane	3,900	390	U	U	1.2	1.1	1.2	1	1.9	1.6	1.5
cis-1,2-dichloroethene	NA	NA	U	U	U	U	U	U	U	U	0.84
cumene	18.000	1.800	NA	NA	U	U	U	U	U	U	U
dibromochloromethane	10	NA	U	U	Ü	Ü	Ü	Ü	U	U	U
ethylbenzene	49	4.9	Ü	0.75	0.13 J	0.22 J	U	0.19 J	0.13 J	Ü	0.69 J
freon 11 (trichlorofluoromethane)	31,000	3,100	1.7	1.3	1.4	1.3	1.4	1.3	1.2	1.4	1.5
freon 113 (freon TF)	1.300.000	130.000	U	U	0.54 J	0.58 J	0.65 J	0.59 J	0.56 J	0.63 J	0.69 J
freon 12 (dichlorodifluoromethane)	4.400	440	2.8	2.3	2.8	2.3 J	2.6	2.3 J	25	3.0	2.6
freon 22	2,200,000	220,000	NA	NA	U	U	1 J	1.0 J	U	1.1 J	1.1 J
heptane	NA	NA	U	0.71	0.37 JB	0.70 J	U	U	U	U	U
hexane	31,000	3,100	U	2.3	2.0 B	0.75	U	U	0.28 J	U	0.29 J
isopropyl alcohol	NA	NA	24	U	U	0.84 J	U	U	U	U	2.1 J
m,p-xylene (sum of isomers)	4,400	440	1.0 J	2.4	0.29 J	0.65 J	U	0.66 J	0.33 J	U	2.1 J
methyl butyl ketone	NA	NA	U	U	U	U	U	U	U	U	U
methyl ethyl ketone	220,000	22,000	3.2	U	0.30 J	2.3 B	1.1 J	1.7	1.1 J	1.0 J	3.9
methyl isobutyl ketone	130,000	13,000	U	U	U	0.38 J	U	0.37 J	U	U	0.37 J
methyl tert-butyl ether	31,000	3,100	U	U	U	U	U	U	U	U	U
methylene chloride	12,000	1,200	0.85	U	U	0.51 J	U	U	0.63 J	0.69 J	U
naphthalene	3.6	0.36	U	U	U	U	U	U	U	U	U
n-Butane	NA	NA	NA	NA	2.0	2.5	1.3	0.70 J	1.1 J	1.4	U
n-Propylbenzene	NA	NA	NA	NA	U	U	U	U	U	U	U
o-xylene	4,400	440	U	0.75	0.11 J	0.22 J	U	0.25 JM	0.14 J	U	0.40 J
styrene	44,000	4,400	U	U	U	U	U	U	U	U	U
tert-Butyl alcohol	NA	NA	NA	NA	U	U	U	U	U	U	U
tetrachloroethylene (pce)	470	47	U	21	U	U	U	U	U	U	U
tetrahydrofuran	NA	NA	U	U	U	U	U	U	U	U	U
toluene	220,000	22,000	4.2	4.0	1.4 B	1.3	U	0.84	0.75	0.33 J	1.3
trichloroethylene (tce)	30	3	1.1	U	U	U	U	U	U	U	0.88 J
vinyl chloride	28	2.8	U	U	U	U	U	U	U	U	U
Notes: U - Not detected. J - The analyte was positively identified; the quantitation is an estimati NA - Not Available upin!: micrognam per cubic meter. Exceedance of EPA Commercial Regional Screening Levels. B - Randytes detected in the trip blank. + Denotes higher nominal value of duplicate sample result. + Chemotes higher nominal value of duplicate sample result.											

Sample Location							785/786-OA				
Sample ID	Sub-slab Vapor	Indoor Air	785OA01	785786OA02	785786OA03	785786OA04	785786OA05	785786OA06	785786OA07	785786OA08	785786OA09
Sample Type	Screening Level*	Screening Level*	Outdoor	Outdoor	Outdoor	Outdoor	Outdoor	Outdoor	Outdoor	Outdoor	Outdoor
Sample Date	(μg/m ³)	$(\mu g/m^3)$	24-Aug-2011	24-Oct-2011	27-Jan-2012	8-Aug-2012	6-Mar-2013	9-Aug-2013	3-Oct-2013	28-Jan-2014	17-Jul-2014
Sample Depth (ft bgs / ags)	4.6 /	4.8	5	5	5	5	5	5	5	5	5
Sample Collection Duration (hr)			12	12	12	12	12	12	12	12	12
Volatiles (TO-15) in μg/m ³											
1,1,1-trichloroethane	220,000	22,000	U	U	U	U	U	U	U	U	U
1,2,4-trimethylbenzene	310	31	1.3	2.6	Ü	0.73 J	Ü	Ü	Ü	Ü	0.073 J
1,2-dichloroethane	4.7	0.47	U	U	U	2.6	U	U	U	U	U
1,3,5-trimethylbenzene	NA	NA	U	U	U	U	U	U	U	U	U
1,3-butadiene	4.1	0.41	U	U	U	U	U	U	U	U	U
1.3-dichlorobenzene	NA	NA	U	U	U	U	U	U	U	U	U
1.4-dioxane	NA	NA	U	U	U	U	U	U	U	U	U
2,2,4-trimethylpentane	NA	NA	U	0.76	0.34 J	0.56 J	U	0.23 J	U	U	U
4-ethyltoluene	NA	NA	Ü	0.65 J	U	U	U	U	U	U	Ü
4-isopropyltoluene	NA	NA	NA	NA	U	U	U	U	U	U	U
acetone	1.400.000	140.000	39	12	19	150	4 J	22	8.5 J	3.3 J	6.2 J
benzene	16	1.6	0.39 J	1.8	0.56 J	0.80 J	0.78	0.32 J	U	0.53 J	0.14 J
bromodichloromethane	3.3	0.33	U	U	U	U	U	U	U	U	U
carbon disulfide	31,000	3,100	Ü	Ü	Ü	0.78 J	Ü	0.57 J	Ü	Ü	0.59 J
carbon tetrachloride	20	2	U	U	0.52 J	U	0.54 J	0.47 J	0.4 J	0.56 J	0.30 J
chlorobenzene	2,200	220	U	U	U	U	U	U	U	U	U
chloroethane	NA	NA	U	Ü	Ü	Ü	Ü	Ü	Ü	Ü	Ü
chloroform	5.3	0.53	U	U	U	U	U	U	U	U	U
chloromethane	3,900	390	U	Ü	1.2	1.2 J	1.4	1.0 J	1.1 J	1.7	1.2
cis-1.2-dichloroethene	NA	NA	U	U	U	U	U	U	U	U	U
cumene	18.000	1.800	NA	NA	U	U	U	U	U	U	U
dibromochloromethane	10	NA	U	U	Ü		Ü	Ü	Ü	Ü	Ü
ethylbenzene	49	4.9	U	1.3	U	1.4 J	U	0.13 J	U	U	U
freon 11 (trichlorofluoromethane)	31,000	3,100	1.7	1.4	1.4	1.4 J	1.4	1.2	1.2	1.5	1.2
freon 113 (freon TF)	1.300.000	130,000	U	U	0.59 J	0.70 J	U	0.55 J	0.54 J	0.70 J	0.54 J
freon 12 (dichlorodifluoromethane)	4,400	440	2.9	2.2	2.8	3.2 J	2.7	2.1 J	2.3 J	3.3	2.5
freon 22	2,200,000	220,000	NA	NA	U	U	0.92 J	0.99 J	U	1.3 J	0.84 J
heptane	NA	NA	U	1.2	0.55 JB	2.7	U	0.14 J	0.89 J	U	U
hexane	31,000	3,100	U	3.8	2.2 B	4.4	U	0.25 J	0.19 J	0.22 J	U
isopropyl alcohol	NA	NA	15	2.2	1.3 J	11 J	U	1.6 J	U	U	1.1 J
m,p-xylene (sum of isomers)	4,400	440	0.75 J	4.3	0.30 J	3.8 J	U	0.37 J	U	U	0.14 J
methyl butyl ketone	NA	NA	U	U	U	1.1 J	Ü	0.37 J	2.2	Ü	U
methyl ethyl ketone	220,000	22,000	3.4	U	0.92 J	8.6 B	U	3.3	U	U	1.3 J
methyl isobutyl ketone	130,000	13,000	U	U	U	U	U	0.17 J	0.28 J	U	U
methyl tert-butyl ether	31,000	3,100	U	U	U	U	U	U	U	U	U
methylene chloride	12,000	1,200	1.1	1.3	0.53 J	2.4 J	U	6.5	0.58 J	1.0 J	0.68 J
naphthalene	3.6	0.36	U	U	U	1.1 J	U	U	U	U	U
n-Butane	NA	NA	NA	NA	1.9	30	1.4	0.54 J	0.95 J	1.5	U
n-Propylbenzene	NA	NA	NA	NA	U	U	U	U	U	U	U
o-xylene	4,400	440	U	1.3	U	1.3 J	U	0.12 J	U	U	U
styrene	44,000	4,400	U	U	U	0.74 J	U	U	U	U	U
tert-Butyl alcohol	NA	NA	NA	NA	Ü	1.8 J	Ü	0.93 J	Ü	Ü	Ü
tetrachloroethylene (pce)	470	47	U	U	U	1.7 J	U	U	U	U	U
tetrahydrofuran	NA	NA	Ü	Ü	Ü	5.9 J	Ü	Ü	Ü	Ü	Ü
toluene	220,000	22,000	2.3	7.2	0.57 JB	17	0.55 J	0.74	0.57 J	0.34 J	0.58 J
trichloroethylene (tce)	30	3	0.82	0.82	U	U	U	U	U	U	U
vinyl chloride	28	2.8	U	U	Ü	Ü	Ü	Ü	Ü	Ü	Ü
Notes:			-			1					-

| Notes: U - Not detected. |
J - Not detected. |
J - The analyte was positively identified; the quantitation is an estimation. |
NA - Not Available | Institute | Note | Institute | Insti

Sample Location							786V	MP-1				
Sample ID	Sub-slab Vapor	Indoor Air	786VMP0102AA	786VMP0102AB	786VMP0102AC	786VMP0102AD	786VMP0102AG	786VMP0102HA	786VMP0102IA	786VMP0102JA	786VMP0102KA	786VMP0102LA
Sample Type	Screening Level*	Screening Level*	sub-slab	sub-slab	sub-slab	sub-slab	sub-slab	sub-slab	sub-slab	sub-slab	sub-slab	sub-slab
Sample Date	(μg/m ³)	$(\mu g/m^3)$	18-Jan-2011	24-Aug-2011	24-Oct-2011	27-Jan-2012	8-Aug-2012	6-Mar-2013	9-Aug-2013	3-Oct-2013	26-Feb-2014	18-Jul-2014
Sample Depth (ft bgs / ags)	(µg/)	(µg/)	2.5	2.5	2.5	2.5	2.5	2.5	2.5	2.5	2.5	2.5
Sample Collection Duration (hr)			0.5	0.5	0.5	0.5	0.5	0.5	0.5	0.5	0.5	0.5
Volatiles (TO-15) in µg/m ³												
1,1,1-trichloroethane	220,000	22,000	12	U	U	U	U	U	U	0.53 J	U	U
1.1-dichloroethane	77	7.7	U	U	U	U	U	U	U	U	U	U
1.2.4-trichlorobenzene	88	9	U	U	U	U	U	U	U	U	U	0.59 J
1.2.4-trimethylbenzene	310	31	7.5	6.9	1.2	U	0.38 J	1.0	1.7	1.3	0.31 J	4.2
1.2-dichloroethane	4.7	0	U	U	U	U	U	U	U	U	U	U
1,3,5-trimethylbenzene	NA	NA	5.2	1.9	Ü	U	U	0.33 J	0.46 J	0.38 J	Ü	1.3 J
1,3-dichlorobenzene	NA	NA	U	U	U	U	U	17 J	2.3	IJ	1.8 J	16
1,4-dichlorobenzene	11	1.1	U	Ü	Ü	U	U	U	U	U	U	U
2-chlorotoluene	NA NA	NA NA	NA	NA	NA	Ü	U	Ü	U	Ü	U	0.30 J
2,2,4-trimethylpentane	NA	NA	19	0.95	3.8	1.9	U	7 J	1.3	U	U	1.2 J
4-ethyltoluene	NA NA	NA NA	3.2	2.7	0.65 J	U	U	0.29 J	0.54 J	0.23 J	U	1.4 J
4-isopropyltoluene	NA	NA	NA	NA	NA NA	U	U	U	U	U	U	U
acetone	1,400,000	140,000	31	20	U	3.3 J	7.8 JB	12 J	7.8 J	9.2 J	U	26
benzene	1,400,000	1.6	19	3.1	9.1	U	7.8 JD	U	0.66	0.47 J	0.71 J	1.4
bromodichloromethane	3.3	0.33	4.0	U	U	U	U	U	U	U.47.3	U	U
bromomethane	220	22	U	U	U	U	U	U	U	U	U	U
carbon disulfide	31,000	3,100	15	0.63	U	U	0.65 J	U	0.56 J	2.6	U	8.2
carbon tetrachloride	20	2	U	U	0.70 J	0.43 J	0.52 J	0.41 J◆	0.35 JM	0.37 J◆	U	0.53 J
chlorobenzene	2.200	220	U	U	U.703	U.433	U.32 J	U.41 JV	U	U	U	0.90 J
chloroform	5.3	0.53	30	0.84	U	U	0.43 J	U	U	1.1	U	2.6
chloromethane	3,900	390	U	U	U	IJ	0.43 J	0.2 J	0.18 J	0.27 J	U	U U
cis-1,2-dichloroethene	NA	NA	9.7	U	U	U	U.243	U U	U.183	U.273	U	U
cumene	18.000	1.800	NA	NA NA	NA NA	U	U	II.	U	U	U	0.67 J
cyclohexane	260,000	26,000	U	2.5	5.7	2.8	U	8.7 J	U	0.25 J	U	2.7
ethyl acetate	3,100	310	U	U	U	U	U	6.7 J	NA NA	U.233	U	U U
ethylbenzene	3,100	4.9	6.6	4.6	3.1	U	0.34 J	0.89	INA 1	2	0.40 J	4.6
freon 11 (trichlorofluoromethane)	31,000	3,100	3.0	1.8	2.6	1.3	1.3	1.3	1.1	1.3	U.40 J	1.6 J
freon 113 (freon TF)	1,300,000	130.000	U U	0.86 J	0.78 J	0.64 J	0.62 J	0.64 J	0.52 J	0.61 J	U	0.84 J
freon 113 (freon 11) freon 12 (dichlorodifluoromethane)	4,400	130,000	3.8	2.9	U.78 J	2.7	0.62 J 2.4 J	2.6 ♦	0.52 J 2.2 J♦	0.61 J 2.3 J	2.0 J	0.84 J 2.9 J
	,	220,000								0.79 J		
freon 22	2,200,000 NA	220,000 NA	NA 25	NA 3.4	NA 8.1	U 4.1	0.86 J U	0.89 J♦ 3.9 J	0.79 J♦ 0.39 J♦	0.79 J 0.37 J	U	0.92 J 1.0 J
heptane	31,000	3,100	52	4.9			II.	3.9 J 13 J	0.39 J◆ 0.22 J◆	2.5	0.81 J	1.03
hexane					16	10	-					
isopropyl alcohol	NA 1.100	NA MA	U	14	U	1.1 J	0.87 J	98 J	6.6 J	14	120	68
m,p-xylene (sum of isomers)	4,400	440	17	19	11	0.32 J	1.0 J	3.4	3.6	5.6	1.2 J	13
methyl butyl ketone	NA 220,000	NA 22.000	U	U	U U	U	U	U	0.31 J♦	0.34 J	U	U
methyl ethyl ketone	220,000	22,000	U	2.3		0.55 J	1.3 JB	4.1 J	1.4 J♦	3.6	U	11
methyl isobutyl ketone	130,000	13,000	U	U	U	3.5	U	U	U	1.2 J	U	1.4 J
methyl methacrylate	NA 21 000	NA 2 100	NA	NA	NA	U	U	U	U	U	U	2.8 J
methyl tert-butyl ether	31,000	3,100	U	U	U	U	U	U	U	U	U	1.3 J
methylene chloride	12,000	1,200	3.8	U	U	U	0.44 J	0.55 J	0.40 J♦	0.84 J	U	U
naphthalene	3.6	0.36	U	U	U	U	U	U	0.98 J	0.85 J	U	U
n-Butane	NA	NA	NA	NA	NA	U	0.43 J	1.2 J◆	U	0.44 J	5.0	2.9
n-Propylbenzene	44,000	4,400	NA	NA	NA	U	U	U	U	U	U	1.0 J
o-xylene	4,400	440	7.5	4.9	2.0	0.11 J	0.39 J	1.3	1.4	1.6	1.7 J	4.3
styrene	44,000	4,400	U	U	U	U	0.20 J	0.2 J	0.37 J◆	0.43 J	U	2.5
tert-Butyl alcohol	NA	NA	NA	NA	NA	U	U	U	0.69 J♦	1.8 J	U	16 J
tetrachloroethylene (pce)	470	47	140	3.7	2.0	2.4	1.5	0.5 J	0.71 J◆	3.3	U	8.3
tetrahydrofuran	NA	NA	U	U	U	U	0.43 J	U	U	2.5 J	U	7.5 J
toluene	220,000	22,000	35	15	29	0.61 J	1.5	3.7 J	3	4.2	3.0	14
trichloroethylene (tce)	30	3	4,900	84	49	13	24	9.1 J♦	16♦	140♦	26	270
vinyl chloride	28	2.8	U	U	U	U	U	U	U	U	U	U

Notes: U - Not detected.

U - Not detected.

J - The analyte was positively identified; the quantitation is an estimation.

NA- Not Available

µg/m² microgram per cubic meter.

Exceedance of EPA Commercial Regional Screening Levels.

B - Analytes detected in the trip blank.

-Denotes higher nominal value of duplicate sample result.

*USEPA Industrial Screening Levels (associated with risk range of 10-4 to 10-6)

(http://www.epa.gov/reg/shscd/risk/human/rb-concentration_table/Generic_Tables/index.htm)

Sample Location							786V	MP_2				
Sample Location Sample ID	Sub-slab Vapor	Indoor Air	786VMP0202AA	786VMP0202AB	786VMP0202AC	786VMP0202AE	786VMP0202AG	786VMP0202HA	786VMP0202IA	786VMP0202JA	786VMP0202KA	786VMP0202LA
Sample Type	Screening Level*	Screening Level*	sub-slab	sub-slab	sub-slab	sub-slab						
Sample Date	(μg/m ³)	(μg/m ³)	18-Jan-2011	24-Aug-2011	24-Oct-2011	7-Feb-2012	8-Aug-2012	6-Mar-2013	9-Aug-2013	3-Oct-2013	29-Jan-2014	18-Jul-2014
Sample Depth (ft bgs / ags)	(µg/m)	(μg/m)	2.5	2.5	2.5	2.5	2.5	2.5	2.5	2.5	2.5	2.5
Sample Collection Duration (hr)			0.5	0.5	0.5	0.5	0.5	0.5	0.5	0.5	0.5	0.5
Volatiles (TO-15) in μg/m ³												
1,1,1-trichloroethane	220,000	22,000	15	4.2	3.7	0.78 J	2.1	U	3.7	6.8	1.5	14
1,1-dichloroethane	77	7.7	U	U	U	U	U	U	U	U	U	U
1,2,4-trichlorobenzene	88	9	U	U	U	U	U	U	U	0.75 J	U	U
1,2,4-trimethylbenzene	310	31	4.5	7.5	1.6	0.62 J	1.2	1.4	1.5	U	0.49 J	U
1,2-dichloroethane	4.7	0	U	U	U	U	U	U	U	U	U	U
1,3,5-trimethylbenzene	NA	NA	1.7	3.1	0.55 J	0.26 J	0.33 J	0.44 J	0.41 J	0.25 J	U	U
1,3-dichlorobenzene	NA	NA	U	U	U	U	U	28	1.9	0.28 J	4.9	U
1,4-dichlorobenzene	11	1.1	U	U	Ü	U	U	Ü	U	U	U	U
2-chlorotoluene	NA	NA	NA	NA	NA	Ü	Ü	Ü	Ü	Ü	Ü	U
2,2,4-trimethylpentane	NA	NA	1.8	U	1.3	Ü	Ü	6.8	0.61 J	U	Ü	U
4-ethyltoluene	NA	NA	0.95	2	0.55 J	0.29 J	0.36 J	0.37 J	0.46 J	Ü	Ü	U
4-isopropyltoluene	NA	NA	NA	NA	NA	U	U	U	U	Ü	Ü	U
acetone	1,400,000	140.000	49	25	U	1.9 J	26 B	25	4.8 J	15	31 J ♦	U
benzene	16	1.6	4.6	0.32 J	2.2	U	0.19 J	0.66	0.44 J	0.42 J	0.66 ♦	0.49 J
bromodichloromethane	3.3	0.33	7.4	3.2	1.7	0.32 J	1.3 J	U	0.70 J	0.96 J	U	2.1 J
bromomethane	220	22	U	U	U	U	U	Ü	U	U	Ü	U
carbon disulfide	31.000	3.100	5.3	1.4	0.41 J	Ü	0.64 J	Ü	0.62 J	0.45 J	Ü	1.1 J
carbon tetrachloride	20	2	U	U	U	0.44 J	0.53 J	0.41 J	0.47 J	0.34 J	U	U
chlorobenzene	2,200	220	U	Ü	Ü	U	U	U	U	U	U	U
chloroform	5.3	0.53	620	100	72	12	31	2.4	55	58	11	160
chloromethane	3,900	390	U	U	U	U	0.27 J	U	0.28 J	0.19 J	U	U
cis-1,2-dichloroethene	NA	NA	1.4	U	U	U	U	Ü	0.34 J	0.32 J	U	0.90 J
cumene	18,000	1.800	NA	NA	NA	Ü	Ü	Ü	U	U	Ü	U
cyclohexane	260.000	26.000	U	U	U	Ü	0.38 J	9.1	U	Ü	3.4 J♦	Ü
ethyl acetate	3.100	310	Ü	1.1	Ü	Ü	U	U	NA	Ü	U	U
ethylbenzene	49	4.9	1.5	8.8	2.7	1.4	1.9	1.6	0.77 J	0.64 J	0.56 J	U
freon 11 (trichlorofluoromethane)	31,000	3,100	2.7	1.7	1.4	1.3	1.4	1.4	1.2	1.3	0.91 J◆	1.9 J
freon 113 (freon TF)	1,300,000	130,000	3.7	1.1 J	1.1 J	0.55 J	0.78 J	0.75 J	0.78 J	1.5	1.2 J♦	2.3 J
freon 12 (dichlorodifluoromethane)	4,400	440	3.5	2.8	2.3	2.5	2.4 J	2.7	1.9 J	2.4 J	3.0 ♦	3.0 J
freon 22	2,200,000	220.000	NA	NA	NA	U	1.2 J	0.98 J	0.73 J	0.82 J	U	1.0 J
heptane	NA	NA	5.8	U	1.7	U	0.38 J	3.7	U	U	0.85 ♦	U
hexane	31.000	3.100	U	U	U	0.22 J	0.76	15	0.19 JM	2.5	1.1 J ♦	U
isopropyl alcohol	NA	NA	U	U	U	1.4 J	1.5 J	170	3.1 J	1 J	24	U
m.p-xylene (sum of isomers)	4,400	440	4.8	32	9.9	4.6	7.2	6.3	2.8	1.5 J	1.5 J	U
methyl butyl ketone	NA	NA	9.2	8.7 J	U	U	0.84 J	U	U	0.58 J	U	U
methyl ethyl ketone	220,000	22,000	15	U	U	U	4.8 B	7	1.4 J	3.2	3.1 ♦	U
methyl isobutyl ketone	130,000	13,000	6.7	U	U	1.0 J	0.74 J	U	U	0.78 J	U	U
methyl methacrylate	NA	NA	NA	NA	NA	U	U	U	U	U	U	U
methyl tert-butyl ether	31,000	3,100	U	U	U	U	U	U	U	U	U	U
methylene chloride	12,000	1,200	1.4	23	2.5	15	2.8	0.83 J	2.3	1.3 J	1.0 J♦	U
naphthalene	3.6	0.36	U	U	U	U	0.53 J	U	0.77 J	0.52 J	U	U
n-Butane	NA	NA	NA	NA	NA	0.67 J	2.1	1.3	0.37 J	0.26 J	0.85 J◆	U
n-Propylbenzene	44,000	4,400	NA	NA	NA	U	U	U	U	U	U	U
o-xylene	4,400	440	2.2	6.6	2.1	1.1	1.6	2.2	1	0.53 J	0.61 J	U
styrene	44,000	4,400	U	2.2	U	U	0.25 J	U	U	0.22 J	0.29 J	U
tert-Butyl alcohol	NA	NA	NA	NA	NA	U	1.1 J	U	U	3.3 J	4.2 J♦	Ü
tetrachloroethylene (pce)	470	47	11	0.83 J	2.9	U	0.82 J	U	0.93 J	0.54 J	U	1.6 J
tetrahydrofuran	NA	NA	16	U	U	Ü	0.67 J	U	U	0.42 J	Ü	1.3 J
toluene	220,000	22,000	6.7	16	11	2.2 B	4.4	5.2	2.1	2	4.3 ♦	0.59 J
trichloroethylene (tce)	30	3	740	260	140	22	110	6.3	150	120	6.3	410
vinyl chloride	28	2.8	U	U	U	U	U	U	U	U	U	U
Notes:					-	1		-	· · · · · · · · · · · · · · · · · · ·		· · · · · · · · · · · · · · · · · · ·	·

Notes: U - Not detected.

U - Not detected.

J - The analyte was positively identified; the quantitation is an estimation.

NA- Not Available

µg/m², microgram per cubic meter.

Exceedance of EPA Commercial Regional Screening Levels.

B - Analytes detected in the trip blank.

- Denotes higher nominal value of duplicate sample result.

*USEPA Industrial Screening Levels (associated with risk range of 10-4 to 10-6) (http://www.epa.gov/reg/8hscd/risk/human/rb-concentration_table/Generic_Tables/index.htm)

Table 7 Buildings 785 and 786 SSVM System Performance Monitoring Sub-Slab Vapor, Indoor and Outdoor Air Results

Sample Location							7861	VMP-3				
Sample ID	Sub-slab Vapor	Indoor Air	786VMP0302AA	786VMP0302AB	786VMP0302AC	786VMP0302AD	786VMP0302AG	786VMP0302HA	786VMP0302IA	786VMP0302JA	786VMP0302KA	786VMP0302LA
Sample Type	Screening Level*	Screening Level*	sub-slab									
Sample Date	(μg/m³)	(μg/m ³)	18-Jan-2011	24-Aug-2011	24-Oct-2011	27-Jan-2012	8-Aug-2012	6-Mar-2013	9-Aug-2013	3-Oct-2013	29-Jan-2014	18-Jul-2014
Sample Depth (ft bgs / ags)	(μg/m)	(µg/m)	2.5	2.5	2.5	2.5	2.5	2.5	2.5	2.5	2.5	2.5
Sample Collection Duration (hr)			0.5	0.5	0.5	0.5	0.5	0.5	0.5	0.5	0.5	0.5
Volatiles (TO-15) in μg/m ³												
1,1,1-trichloroethane	220,000	22,000	16	U	U	U	U	U	U	0.6 J	U	1.9
1,1-dichloroethane	77	7.7	1.4	U	U	U	U	U	U	U	U	0.57 J
1,2,4-trichlorobenzene	88	9	U	U	U	U	0.62 J	U	U	0.39 J	U	U
1,2,4-trimethylbenzene	310	31	13	2.4	0.8	0.33 J	U	Ü	Ü	0.96	0.30 J	6.2
1,2-dichloroethane	4.7	0	U	U	U	U	Ü	Ü	U	U	U	U
1,3,5-trimethylbenzene	NA	NA	9.9	0.65 J	U	Ü	Ü	Ü	U	0.3 J	U	1.6
1,3-dichlorobenzene	NA	NA	U	U	Ü	Ü	Ü	Ü	U	0.41 J	U	18
1,4-dichlorobenzene	11	1.1	Ü	Ü	Ü	Ü	Ü	Ü	Ü	U	U	1.4
2-chlorotoluene	NA NA	NA	NA	NA	NA	U	U	U	U	U	U	0.42 J
2,2,4-trimethylpentane	NA	NA	U	U	1.4	0.24 J	U	U	1.9	U	U	2.3
4-ethyltoluene	NA	NA	8.1	0.60 J	U	U.Z.I.J	Ü	Ü	U	0.28 J	Ü	2.1
4-isopropyltoluene	NA NA	NA NA	NA	NA	NA NA	U	U	U	U	2.2	U	0.76 J
acetone	1,400,000	140.000	50	24	4.3	1.2 J	94	17	5.5 J	9.3 J	31 J	44
benzene	1,400,000	1.6	4.7	0.32 J	4.2	0.25 J	1.0	0.7	U	0.46 J	0.82	3.5
bromodichloromethane	3.3	0.33	2.9	U	U	U	U	U	U	U	U	U
bromomethane	220	22	U	U	U	U	U	U	U	U	U	U
carbon disulfide	31,000	3.100	3.1	0.95	U	U	0.91 J	U	0.38 J	3.3	0.64 J	15
carbon tetrachloride	20	2	U	U	0.64 J	0.48 J	0.55 J	U	0.44 J	0.31 JM	0.28 J	0.45 J
chlorobenzene	2,200	220	U	U	U	U	U	U	U	U	U.20 J	3.0
chloroform	5.3	0.53	47	U	U	U	0.33 J	U	U	0.41 J	0.21 J	1.4
chloromethane	3,900	390	U	Ü	U	Ü	U	0.2 J	0.14 J	0.32 J	U	0.47 J
cis-1,2-dichloroethene	NA	NA	1.1	U	Ü	II	Ü	U	U	U	U	U
cumene	18,000	1.800	NA	NA	NA	U	U	U	U	U	U	1.1
cyclohexane	260,000	26.000	U	U	U	U	Ü	3.6	U	U	U	3.7
ethyl acetate	3,100	310	U	U	U	U	U	U	NA	U	U	II.
ethylbenzene	49	4.9	9.8	1.6	1.1	0.40 J	0.34 J	Ü	U	0.8 J	0.31 J	6.4
freon 11 (trichlorofluoromethane)	31,000	3,100	3.2	1.7	1.5	1.4	1.4 J	1.4	1.2	1.2	1.1	2.
freon 113 (freon TF)	1,300,000	130.000	3.4	0.78 J	U	0.54 J	0.67 J	0.6 J	0.59 J	U	0.69 J	0.67 J
freon 12 (dichlorodifluoromethane)	4,400	440	U	2.8	2.6	2.7	2.7 J	2.6	2.1 J	0.56 J	3.1	3.5
freon 22	2.200.000	220.000	NA	NA	NA	0.97 J	1.0 J	0.98 J	U	0.84 J	0.86 J	1.3 J
heptane	NA	NA	4.7	1.2	1.9	0.40 J	0.83 J	U	0.51 J	U	7.5	2.2
hexane	31,000	3,100	U	U	6.8	1.5	U	2.9	U	0.48 JM	4.9	1.9
isopropyl alcohol	NA	NA	U	11	U	U	2.8 J	34	2.3 J	5.5 J	U	73
m,p-xylene (sum of isomers)	4,400	440	16	5.3	3.4	1.4 J	0.75 J	U	U	1.7 J	0.37 J	17
methyl butyl ketone	NA	NA	7.6	U	U	U	7.6	U	U	U	U	U
methyl ethyl ketone	220,000	22,000	19	6.3 J	U	U	35	3.5	0.95 J	3.6	7.4	11
methyl isobutyl ketone	130,000	13,000	U	U	U	4.0	1.3 J	U	U	0.75 J	1.4 J	2.2
methyl methacrylate	NA	NA	NA	NA	NA	U	U	U	U	U	U	3.3
methyl tert-butyl ether	31,000	3,100	U	U	U	U	U	U	U	U	U	1.7
methylene chloride	12,000	1,200	U	U	U	0.50 J	U	U	U	1.4 J	0.53 J	1.3 J
naphthalene	3.6	0.36	U	U	U	U	0.87 J	U	U	18.0	U	U
n-Butane	NA	NA	NA	NA	NA	U	U	U	U	0.33 J	2.4	0.97 J
n-Propylbenzene	44,000	4,400	NA	NA	NA	U	U	U	U	U	U	2.3
o-xylene	4,400	440	6.2 J	1.5	0.84	0.38 J	0.24 J	U	U	0.62 J	0.19 J	5.2
styrene	44,000	4,400	4.8	0.95	U	U	U	U	U	0.27 J	U	3.0
tert-Butyl alcohol	NA	NA	NA	NA	NA	0.47 J	150	U	U	2.2 J	U	17
tetrachloroethylene (pce)	470	47	85	2.6	1.5	U	4.6	U	4.2	U	0.77 J	8.5
tetrahydrofuran	NA	NA	36	U	U	U	U	11 J	U	2 J	U	12 J
toluene	220,000	22,000	16	5.2	7.7	0.62 J	2.7	0.2 J	0.70 J	3.2	1.0	19
trichloroethylene (tce)	30	3	2,200	51	23	1.9	36	1.8	6.5	58	11	200
vinyl chloride	28	2.8	U	U	U	U	U	U	U	U	U	U
Notes:												

Notes: U - Not detected.

U - Not detected.

J - The analyte was positively identified; the quantitation is an estimation.

NA- Not Available

µg/m². microgram per cubic meter.

Exceedance of EPA Commercial Regional Screening Levels.

B - Analytes detected in the trip blank.

- Denotes higher nominal value of duplicate sample result.

*USEPA Industrial Screening Levels (associated with risk range of 10-4 to 10-6) (http://www.epa.gov/reg3bscd/risk/human/rb-concentration_table/Generic_Tables/index.htm)

Sample Location							786-IA				
Sample ID	Sub-slab Vapor	Indoor Air	786IA04	786IA05	786IA06	786IA07	786IA08	786IA09	786IA10	786IA11	786IA12
Sample Type	Screening Level*	Screening Level*	Indoor	Indoor	Indoor	Indoor	Indoor	Indoor	Indoor	Indoor	Indoor
Sample Date	(μg/m³)	(μg/m ³)	24-Aug-2011	24-Oct-2011	27-Jan-2012	8-Aug-2012	6-Mar-13	9-Aug-13	3-Oct-13	28-Jan-14	17-Jul-14
Sample Depth (ft bgs / ags)	(µg/)	(µg/)	5	5	5	5	5	5	5	5	5
Sample Collection Duration (hr)			12	12	12	12	12	12	12	12	12
Volatiles (TO-15) in μg/m ³											
1,1,1-trichloroethane	220,000	22,000	U	U	U	U	U	U	U	U	U
1,1-dichloroethane	77	7.7	U	U	U	U	U	U	U	U	U
1,2,4-trichlorobenzene	88	9	U	U	U	U	U	U	U	U	U
1,2,4-trimethylbenzene	310	31	5.1	1.9	U	0.59 J	U	U	2.8	U	0.15 J
1,2-dichloroethane	4.7	0	U	U	U	0.44 J	U	U	U	U	U
1,3,5-trimethylbenzene	NA	NA	2.6	U	U	U	U	U	0.78 J	U	U
1,3-dichlorobenzene	NA	NA	U	U	U	U	U	U	U	U	U
1,4-dichlorobenzene	11	1.1	U	U	U	U	U	U	U	U	U
2-chlorotoluene	NA	NA	NA	NA	U	U	U	U	U	U	U
2,2,4-trimethylpentane	NA	NA	0.81	U	0.41 J	0.80 J	2.4	0.38 J	U	0.76 J	U
4-ethyltoluene	NA	NA	1.2	0.60 J	U	U	U	U	0.74 J	U	U
4-isopropyltoluene	NA	NA	NA	NA	U	U	U	U	U	U	U
acetone	1,400,000	140,000	49	12	3.3 J	46	21	15	18	U	9.2 J
benzene	16	1.6	0.91	1.3	0.75	0.47 J	0.77	0.41 J	0.68	0.52 J	0.22 J
bromodichloromethane	3.3	0.33	U	U	U	U	U	U	U	U	U
bromomethane	220	22	U	U	U	U	U	U	U	U	0.12 J
carbon disulfide	31,000	3,100	U	U	U	1.8	U	0.38 J	U	1.2 J	U
carbon tetrachloride	20	2	U	U	0.53 J	0.43 J	0.5 J	0.44 J	0.4 J	0.53 J	0.45 J
chlorobenzene	2,200	220	U	U	U	U	U	U	U	U	U
chloroform	5.3	0.53	U	U	U	0.19 J	U	U	U	U	U
chloromethane	3,900	390	U	U	1.2	1.3	U	0.86 J	1	1.6	1.2
cis-1,2-dichloroethene	NA	NA	0.64	U	U	U	U	U	U	U	U
cumene	18,000	1.800	NA	NA	U	U	U	U	U	U	U
cyclohexane	260,000	26,000	U	1.7	0.28 JB	0.35 J	U	0.18 J	U	U	U
ethyl acetate	3,100	310	U	U	U	U	U	NA	U	U	U
ethylbenzene	49	4.9	3	1.8	0.67 J	1.3	U	1.1	14	U	0.11 J
freon 11 (trichlorofluoromethane)	31,000	3,100	1.7	1.1	1.4	1.4	1.6	1.1 J	1.2	1.4	1.3
freon 113 (freon TF)	1,300,000	130,000	0.78 J	U	0.56 J	0.61 J	0.68 J	0.53 J	0.49 J	0.63 J	0.59 J
freon 12 (dichlorodifluoromethane)	4,400	440	2.8	2.0	2.8	2.5	3	2.0 J	2.3 J	3.1	2.5
freon 22	2.200.000	220,000	NA	NA	U	1.3 J	1.1 J	0.78 J	0.86 J	1.1 J	1.1 J
heptane	NA	NA	1.7	0.96	0.48 JB	0.92	1.2	0.36 J	U	0.82	U
hexane	31,000	3,100	U	2.6	1.3 B	1.5	8.2	0.56 J	0.38 J	0.77	U
isopropyl alcohol	NA	NA	8.2	3.0	U	3.0 J	1.1 J	2.6 J	1.8 J	U	1.8 J
m,p-xylene (sum of isomers)	4,400	440	11	6.2	1.8 J	3.9	U	3.3	47	U	0.30 J
methyl butyl ketone	NA	NA	U	U	U	0.40 J	Ü	0.42 J	U	U	U
methyl ethyl ketone	220,000	22,000	5.9	Ü	0.76 J	4.5 B	3.8	3.1	7.6	Ü	1.2 J
methyl isobutyl ketone	130,000	13,000	U	U	2.6	0.71 J	U	0.98 J	2.7	U	U
methyl methacrylate	NA	NA	NA	NA	U	U	U	U	U	U	U
methyl tert-butyl ether	31.000	3,100	U	U	U	Ü	U	U	U	U	U
methylene chloride	12,000	1,200	2.7	U	0.67 J	1.0 J	0.69 J	0.47 J	0.75 J	0.68 J	U
naphthalene	3.6	0.36	U	U	U	U	U	0.86 J	U	U	U
n-Butane	NA	NA	NA	NA	2.3	7.8	3.2	1.3	1.4	2.2	U
n-Propylbenzene	44.000	4,400	NA	NA	U	U	U	U	0.48 J	U	Ü
o-xylene	4.400	440	2.7	1.7	0.51 J	1.0	U	0.80 J	14	U	0.11 J
styrene	44,000	4,400	1.8	U	U	0.62 J	U	0.33 J	0.58 J	U	U
tert-Butyl alcohol	NA	NA	NA	NA NA	U	U.023	U	0.56 J	U.383	U	U
tetrachloroethylene (pce)	470	47	U	U	U	0.34 J	U	U	U	U	1.2 J
tetracinoroetnyiene (pce)	NA	NA	U	U	U	1.5 J	U	U	U	U	U U
toluene	220,000	22,000	8.8	9.4	2.4 B	7.3	0.98	4.5	9.3	0.33 J	0.52 J
trichloroethylene (tce)	30	3	2.5	U	U	U	U.38	4.3 U	U	U.333	U.32.3
vinyl chloride	28	2.8	2.3 U	U	U	U	U	U	U	U	U
Notes:	20	2.0		0							Ü

Notes: U - Not detected.

U - Not detected.

J The analyte was positively identified; the quantitation is an estimation.

NA Not Available
ugi'm': microgram per cubic meter.

Exceedance of EPA Commercial Regional Screening Levels.

B - Analytes detected in the trip blank.

Denotes higher nominal value of duplicate sample result.

*USEPA Industrial Screening Levels (associated with risk range of 10-4 to 10-6)

(http://www.epa.gov/reg3hscd/risk/human/rb-concentration_table/Generic_Tables/index.htm)

Table 8 Buildings 785 and 786 SSVM Performance Monitoring Influent Results

Sample Location				785786-Influent			
Sample ID	785786CA01AA	785786CA01AB	785786CA01AC	785786CA01AD	785786CA01AG	785786CA01AH	785786CA01IA
Sample Type	Influent	Influent	Influent	Influent	Influent	Influent	Influent
Sample Date	19-May-2011	23-Aug-2011	25-Oct-2011	24-Jan-2012	3-Aug-2012	14-Feb-2013	7-Aug-2013
Sample Depth (ft bgs)	na	na	na	na	na	na	na
Sample Collection Duration (hr)	quick grab	quick grab	quick grab	quick grab	quick grab	quick grab	quick grab
Volatiles (TO-15) in μg/m ³							
1,1,1-trichloroethane	4.8	1.4	1.6	0.32 J	U	U	0.36 J
1,2,4-trimethylbenzene	6.9	1.7	2.8	0.26 J	1.4 J	0.73 J	0.74 J
1,3,5-trimethylbenzene	6.3	1.5	U	U	0.65 J	U	U
1,3-butadiene	U	U	U	U	U	0.23 J	U
1,3-dichlorobenzene	U	U	U	U	0.49 J	U	U
2,2,4-trimethylpentane	300	31	33	7.9	9.5	10	2.8
4-ethyltoluene	U	0.75	U	U	0.36 J	U	U
acetone	180	5.1	U	1.2 J	56	110	4.3 J
benzene	1.9	0.81	U	U	0.51 J	0.72 J	0.47 J
carbon disulfide	6.9	0.79	U	U	0.70 J	U	U
carbon tetrachloride	U	U	U	0.48 J	0.44 J	0.45 J	0.37 J
chloroform	59	8.1	7.8	1.6	2.8	U	1.2
chloromethane	U	U	U	U	0.45 J	0.59 J	0.24 J
cis-1,2-dichloroethene	17	4.5	3.0	0.56 J	1.6	U	1
cyclohexane	180	28	U	U	4.4	7.6	U
ethylbenzene	5.9	2.9	1.7	0.30 J	1.1 J	U	0.41 J
freon 11 (trichlorofluoromethane)	1.4	1.8	1.5	1.4	1.4 J	1.5 J	1.1
freon 113 (freon TF)	0.78 J	0.78 J	U	0.52 J	0.62 J	0.73 J	0.52 J
freon 12 (dichlorodifluoromethane)	2.4	2.7	U	2.5	2.3 J	3.3 J	2.3 J
freon 22	NA	NA	NA	U	U	1.3 J	U
heptane	130	30	26	3.1	2.5	10	0.15 J
hexane	150	13	U	1.5	5.4	22	0.20 J
isopropyl alcohol	U	U	U	U	9.6 J	6.8 J	3.9 J
m,p-xylene (sum of isomers)	16	6.3	6.0	0.98 J	3.3	1 J	1.5 J
methyl ethyl ketone	20	U	U	0.27 J	5.3 B	2.3 J	0.66 J
methylene chloride	1.4	U	U	0.54 J	2.0 J	U	0.55 J
naphthalene	U	U	U	U	2.3 J	U	0.56 J
n-butane	NA	NA	NA	2.8	13	2.8	U
o-xylene	6.5	3.4	1.9	0.30 J	1.3 J	0.4 J	0.47 J
styrene	U	U	U	U	0.48 J	U	0.14 J
tert-butyl alcohol	NA	NA	NA	U	1.0 J	U	U
tetrachloroethylene (pce)	250	52	72	11	22	6.6	11
tetrahydrofuran	510	U	U	U	2.6 J	U	U
toluene	5.6	3.4	3.8	0.44 J	9.5	0.97 J	1.6
trichloroethylene (tce)	3500	520	740	140	250	93	130
vinyl chloride	U	U	U	U	U	U	U

Notes:

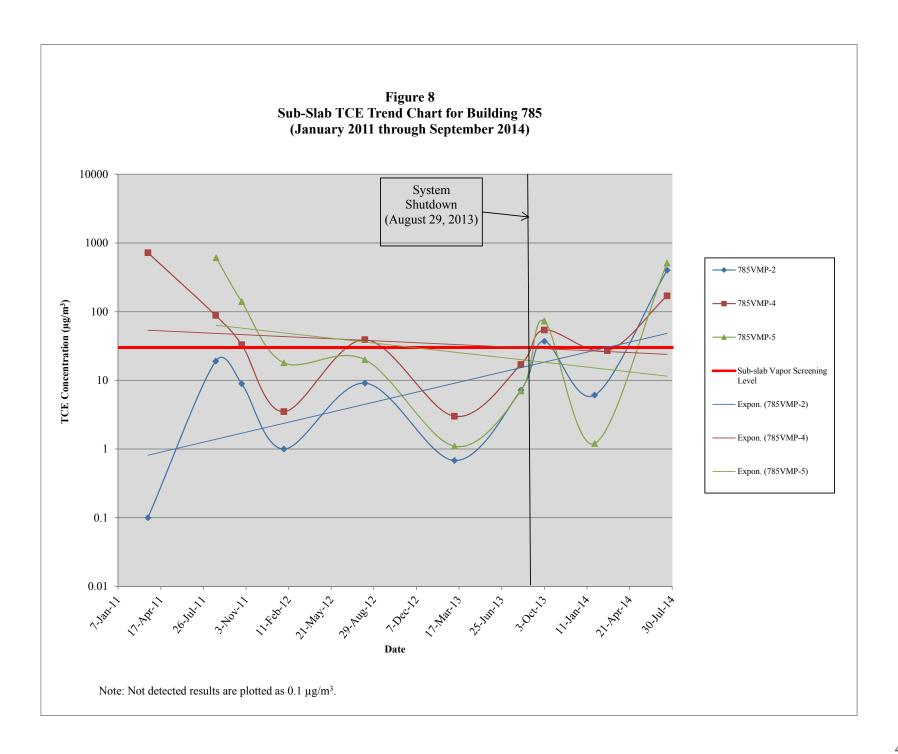
U - Not detected.

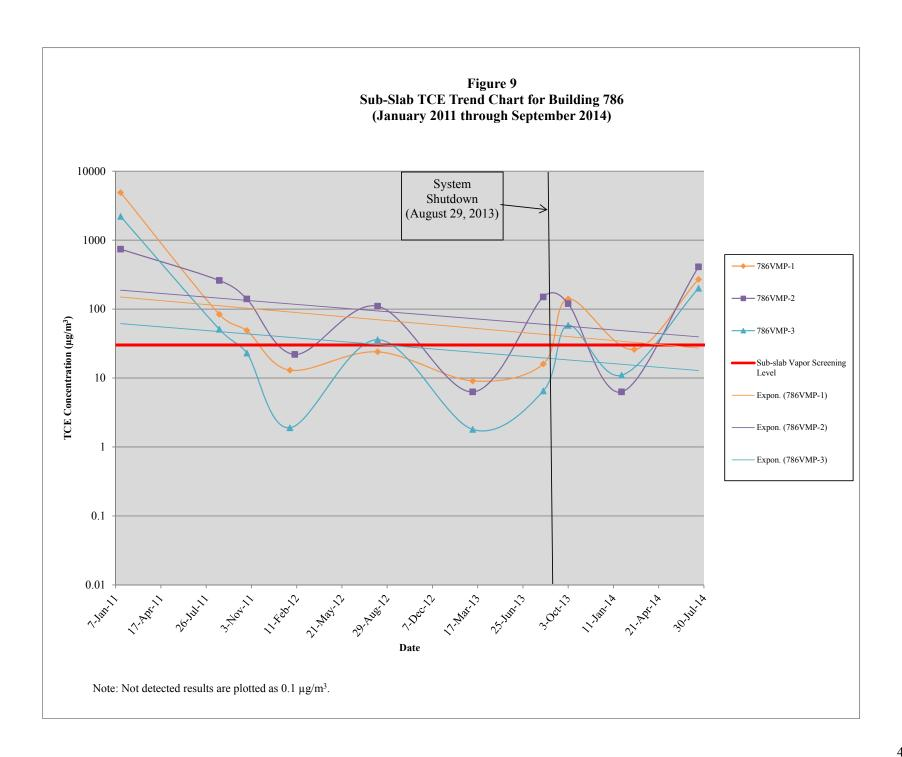
J- The analyte was positively identified; the quantitation is an estimation.

NA- Not Available

 $\mu\,g/m^3$: microgram per cubic meter.

B - Analytes detected in the trip blank.





scheduled for the former Griffiss AFB.

The former Griffiss AFB was included on the NPL in 1987 with a portion of the base being deleted from the NPL in 2009. The SD-052-02 Building 775 and SD-052-01 Apron 2 Chlorinated Plume Sites are among a number of sites administrated under the former Griffiss AFB IRP and are within the 655 acres remaining of the 3,552 acres initially on the NPL.

5 REMEDIAL ACTION OBJECTIVES

To address the potential for SVI at unacceptable risk levels, a remedial action objective (RAO) was established for SD-052-02 Building 775 Site (Buildings 774 and 776) and SD-052-01 Apron 2 Chlorinated Plume Site (Buildings 785 and 786). The established RAO is to prevent individual human exposure to soil gas vapor levels within buildings at unacceptable levels represented by an excess cancer risk greater than 1 x 10⁻⁶ and also represented by a potential non-cancer risk for a hazard index greater than one. Current EPA RSLs represent the RAOs for evaluating the protectiveness of the IRA. It should be noted that the RSLs are Preliminary Remediation Goals since RSLs are not cleanup levels. Future exit strategy decisions, provided in Section 8, will rely on applicable NYSDOH criteria, applicable EPA RSLs, or a site-specific human health risk assessment prepared in accordance with EPA guidelines.

6 SUMMARY OF ALTERNATIVES

The following 3 alternatives were developed for SVI mitigation at SD-052-02 Building 775 Site (Buildings 774 and 776) and SD-052-01 Apron 2 Chlorinated Plume Site (Buildings 785 and 786).

- Alternative 1: No Further Action
- Alternative 2: LTM
- Alternative 3: Continued Operation of Interim Remedial Action

Alternative 1: No Further Action -

This alternative involves no action for SVI mitigation. The source of the contamination would continue to migrate and naturally attenuate. No monitoring would be conducted to evaluate the progress of these natural processes.

Alternative 2: LTM -

This alternative involves LTM of a specified duration or indefinite monitoring, as appropriate, to serve as an early warning system for the protection of potential receptors prior to completion of exposure pathways. No active measures would be conducted. Monitoring will be performed following a specified schedule of indoor, outdoor, sub-slab, and possibly soil vapors to determine the SVI potential. The monitoring data would be evaluated as it became available. For the sites, a comprehensive review of prior monitoring data would be conducted every five years to determine whether appropriate mitigation action should be considered at that time, or whether monitoring should be continued or discontinued, as needed.

Alternative 3: Continued Operation of Interim Remedial Action –

Continued operation of the IRA of horizontal sub-slab depressurization would coincide with the current O&M activities. O&M includes system component readings (system temperature, flow, vacuum and motor status), VMP vacuum measurements, and GAC disposal and replacement every four months. Indoor and outdoor air sampling, sub-slab vapor sampling, and influent sampling are also conducted.

7 EVALUATION OF ALTERNATIVES

The alternatives for the SD-052-02 Building 775 Site (Buildings 774 and 776) and SD-052-01 Apron 2 Chlorinated Plume Site (Buildings 785 and 786) were analyzed with respect to the nine criteria specified in the NCP, which directs remediation of inactive hazardous waste sites. A brief description of each criterion and the evaluation of alternatives based on these criteria are presented below. The EPA has categorized the evaluation criteria into three principal groups:

<u>Threshold Criteria</u> - The recommended alternative must meet these requirements.

- 1. *Overall Protection of Human Health and the Environment* determines whether an alternative eliminates, reduces, or controls threats to public health and the environment through institutional controls, engineering controls, or treatment.
- 2. *Compliance with ARARs* evaluates whether the alternative meets Federal and State environmental statutes, regulations, and other requirements that pertain to the site, or whether a waiver is justified.

<u>Primary Balancing Criteria</u> - The most favorable and cost-effective alternative is determined using these criteria (a remedy is cost effective if its costs are proportional to its overall effectiveness).

- 1. **Long-term Effectiveness and Permanence** considers the ability of an alternative to maintain protection of human health and the environment over time.
- 2. **Reduction of Toxicity, Mobility, or Volume of Contaminants through Treatment** evaluates an alternative's use of treatment to reduce the harmful effects of principal contaminants, their ability to move in the environment, and the amount of contamination present.
- 3. **Short-term Effectiveness** considers the length of time needed to implement an alternative and the risks the alternative poses to workers, residents, and the environment during implementation.
- 4. *Implementability* considers the technical and administrative feasibility of implementing the alternative, including factors such as the relative availability of goods and services.

5. *Cost* includes estimated capital and annual O&M costs, as well as present worth cost. Present worth cost is the total cost of an alternative over time in terms of today's dollar value. Cost estimates are expected to be accurate within a range of +50 to -30 percent.

<u>Modifying Criteria</u> - The recommended alternative may be modified by public input before it is finalized and presented in the ROD.

- 1. *State Acceptance* considers whether the State agrees with the EPA's analyses and recommendations, as described in the RI/FS and Proposed Plan.
- 2. *Community Acceptance* considers whether the local community agrees with EPA's analyses and preferred alternative. Comments received on the Proposed Plan are an important indicator of community acceptance.

Alternative 1: No Further Action

The No Action alternative does not meet the requirement of the first threshold criteria for the overall protection of human health and environmental because the potential for SVI at the sites would not be mitigated. Therefore, the no action alternative is rejected.

Alternative 2: LTM

Overall Protection of Human Health and the Environment: No action would be taken to mitigate potential SVI; however, this alternative will act as an early warning system to warrant a needed action.

Compliance with ARAR: Under this alternative, analytical results will provide confirmation to the absence or presence of COC concentrations above the EPA human health risk-based screening levels for indoor air.

Long-term Effectiveness and Permanence: The proposed alternative is long term. However, it is not completely protective of human health and the environment because the alternative does not include a remedial action.

Reduction of Toxicity, Mobility, or Volume of Contaminants through Treatment: There is no reduction of toxicity, mobility or volume of contaminants because a remedial action will not be implemented.

Short-term Effectiveness: This alternative would require coordination with building superintendents to perform sampling events and coordination with an environmental laboratory to perform sampling analysis. Two weeks prior to sampling events coordination would occur. The building occupants would not be at risk during sampling events.

Implementability: Goods and services are needed for monitoring include sampling personnel and sampling equipment. For reporting and analysis of sampling results and the 5 year review of data, an environmental scientist would be needed.

Cost: This alternative would cost approximately \$52,000 annually.

State Acceptance: The NYSDEC has commented on the Draft and Draft Final Proposed Plan. These comments have been incorporated or addressed in the development of this document. State input will be considered during any further revision of the Proposed Plan and preparation of the ROD.

Community Acceptance: Results of the IRA have been reported at Restoration Advisory Board (RAB) meetings conducted since the IRA was implemented. No comments or objections were received in association with the IRA. Community input will be considered in future revisions of the Proposed Plan and preparation of the ROD.

Alternative 3: Continued Operation of Interim Remedial Action/ Horizontal Sub-Slab Depressurization

Overall Protection of Human Health and the Environment: Overall protection of human health and the environment would be achieved under this alternative. Current performance monitoring results demonstrate that the IRA is protective to receptors.

Compliance with ARAR: Evaluation of the current IRA has confirmed the mitigation of COCs to concentrations below the industrial EPA RSLs for indoor air within all four buildings.

Long-term Effectiveness and Permanence: The IRA has been in place since 2011 and is demonstrating long term effectiveness and permanence.

Reduction of Toxicity, Mobility, or Volume of Contaminants through Treatment: The IRA has reduced toxicity, mobility and volume of contaminants based on sub-slab vapor and influent air sampling results.

Short-term Effectiveness: Under this alternative, sub-slab depressurization will be in place until COC concentrations are below Groundwater applicable or relevant and appropriate requirements (ARARs). Per the On-Base Groundwater ROD, remediation of groundwater to ARARs at SD052-01 and SD052-02 could take between 10 to 30 years (AFRPA, December 2008). In addition, sub-slab depressurization O&M and performance monitoring will be performed. This requires coordination with building superintendents to perform sampling events and coordination with an environmental laboratory to perform sampling analysis. Coordination occurs two weeks prior to sampling events. The building occupants would not be at risk during sampling events.

Implementability: This alternative is already implemented. However, it would require O&M and LTM. O&M would require field personnel to perform the tasks and may require replacement parts and services for the horizontal sub-slab depressurization systems. Goods and services needed for monitoring include sampling personnel and sampling equipment. For reporting and analysis of sampling results an environmental scientist would be needed.

Cost: This alternative would be the most expensive option. Implementation of the IRA cost approximately \$250,000 for each system. Continued operation and maintenance would cost approximately \$77,000 annually for each system (including \$25,000 for system O&M and \$52,000 for LTM).

State Acceptance: The NYSDEC has commented on the Draft and Draft Final Proposed Plan. These comments have been incorporated or addressed in the development of this document. State input will be considered during any further revision of the Proposed Plan and preparation of the ROD.

Community Acceptance: Results of the IRA have been reported at RAB meetings conducted since the IRA was implemented. No comments or objections were received in association with the IRA. Community input will be considered in future revisions of the Proposed Plan and preparation of the ROD.

The IRA was the preferred alternative in the FS. In addition, current performance monitoring results demonstrate that the IRA is protective to receptors. It is likely to receive community acceptance.

8 DESCRIPTION OF THE PREFERRED ALTERNATIVE

Under the selected remedial approach for SD-052-02 Building 775 Site (Buildings 774 and 776) and SD-052-01 Apron 2 Chlorinated Plume Site (Buildings 785 and 786), horizontal sub-slab depressurization will continue to operate at Buildings 774, 776, 785, and 786. In addition, Land use Controls/Institutional Controls (LUC/ICs) will be implemented at both sites which will include deed restrictions that prohibit compromising the slabs without the prior written approval of EPA, NYSDEC and the Air Force.

SVI Mitigation by Horizontal Sub-Slab Depressurization: The interior of the buildings are untouched under this alternative, and there will be no installation of vapor barriers. The sub-slab is actively depressurized by imposing negative pressure under the slabs by mechanical (regenerative) blowers, and the extracted vapors are discharged to a vapor treatment system consisting of GAC vessels. The latest sampling results from the IRA where compared to the baseline sampling results at SD-052-02 Building 775 Site (Buildings 774 and 776) and SD-052-01 Apron 2 Chlorinated Plume Site (Buildings 785 and 786) SSVM systems and indicate a decreasing trend in sub-slab TCE vapors. In addition, all indoor and outdoor air concentrations were below 2014 industrial EPA RSLs and did not pose any unacceptable risk to building occupants. Influent sampling results at both sites indicated a decreasing trend in TCE. During SVI mitigation, the SSVM systems will continue to be checked weekly (vacuum gage readings, flow meter readings, etc) to ensure proper operation. Sub-slab vapor, indoor air, and outdoor air sampling is included in this alternative to verify the effectiveness of the alternative and to show that the alternative meets its objective. Results will be reported after each sampling event and the performance monitoring program will be reviewed for effectiveness.

The SSVM systems will be shut down when it has been determined that the SVI RAO has been achieved or that continued operation of the system is not effective or needed; i.e., contamination

is no longer being removed, sub-slab soil gas concentrations have been reduced to a level that would not impact indoor air at unacceptable levels, and/or there is no remaining groundwater contamination in the vicinity of the buildings at concentrations greater than groundwater ARARs (New York State Ambient Water Quality Standards and Guidance Values, June 1998) that could impact the SVI pathway into the buildings.

Two exit strategies have been developed for this alternative. They include the exit strategy for converting a SSVM system into a passive SSVM system and for permanently shutting the SSVM systems down (active or passive).

Conversion of the SSVM Systems into Passive SSVM Systems

Under the passive SSVM Mitigation system, the horizontal wells will be connected to vertical pipes with wind-powered exhaust turbines. The components of the active systems will remain in place once the systems are converted to passive systems. During the operation of the passive systems, the active systems will be inspected/tested periodically. The following are exit strategy guidelines for converting the SSVM systems into passive SVI mitigation systems:

- Groundwater Samples: The concentrations of VOCs in groundwater in the vicinity of the SVE systems will be evaluated to assess the SVI pathway into the buildings. Conversion of the active SSVM system to a passive SSVM system will be evaluated if the VOC concentrations do not meet groundwater ARARs (i.e., established groundwater quality standards). Therefore, conversion of the system will be evaluated using the SSCM influent and Sub-Slab Soil Vapor Rebound Sample Result indicators discussed in the next two bullets.
- SSVM Influent: As an indicator of remediation progress in the sub-slab environment, VOCs in the influent to the SSVM system prior to any carbon treatment will be sampled periodically for laboratory analysis. When influent air data reach a stable trend (i.e., they are no longer decreasing) or the laboratory results for the SSVM system influent indicate that the sub-slab soil gas concentrations are below the NYSDOH no further action screening criteria (NYSDOH, October 2006 or updated criteria) and the applicable EPA industrial use RSLs (http://www.epa.gov/region9/ superfund/prg/) for contaminants of concern, the active SSVM systems will be converted into passive SSVM systems.
- Sub-Slab Soil Vapor Rebound Sample Results: Following the conversion of the systems, periodic performance monitoring will be conducted. If sub-slab soil gas concentrations are reported higher than the industrial use screening criteria cited for two consecutive sampling events, the active SSVM systems will be re-started.

Permanently shutting down the SSVM systems / passive SVI mitigation systems

The following are exit strategy guidelines for permanently shutting down the SSVM systems / passive SVI mitigation systems:

• Groundwater Samples: The concentrations of VOCs in groundwater in the vicinity of the SVE systems will be evaluated to assess the SVI pathway into the buildings. VOC concentrations

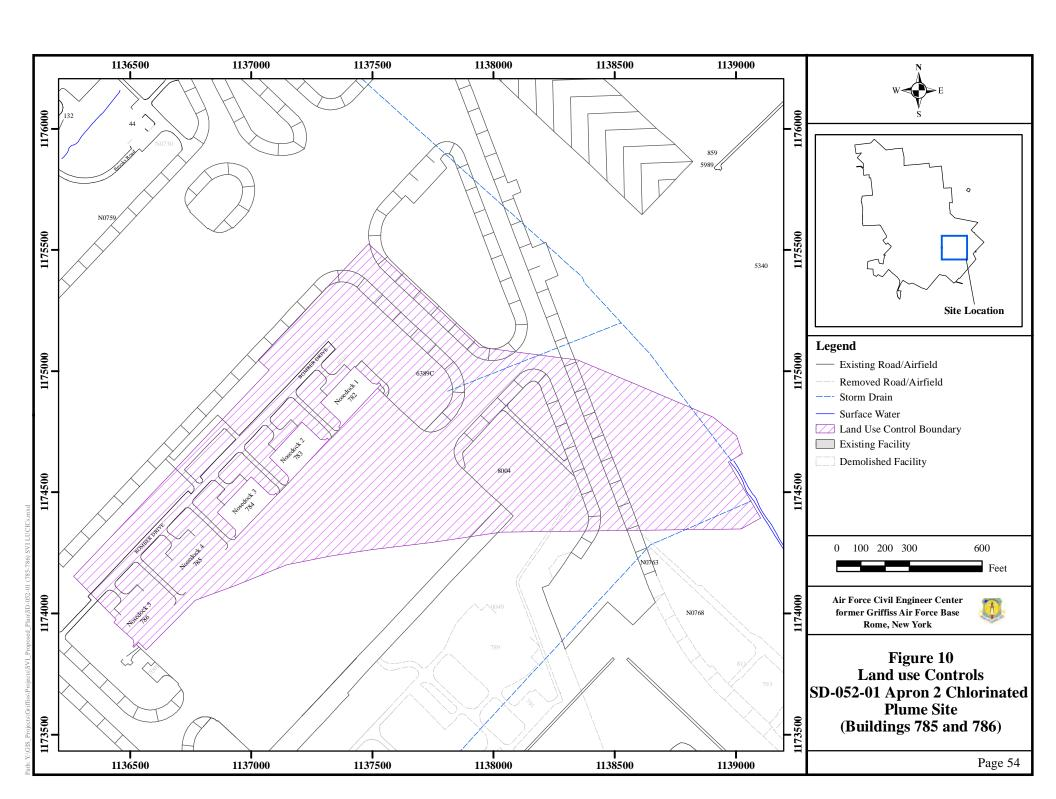
should meet groundwater ARARs (i.e., established groundwater quality standards) before evaluating whether or not to permanently shut down the SSVM systems / passive SVI mitigation systems.

- SSVM Influent: As an indicator of remediation progress in the sub-slab environment, VOCs in the influent to the SSVM system prior to any carbon treatment will be sampled periodically for laboratory analysis. When influent air data reach a stable trend (i.e., they are no longer decreasing) or the laboratory results for the SSVM system influent indicate that the sub-slab soil gas concentrations are below the NYSDOH no further action screening criteria and the current EPA RSLs for contaminants of concern, the SSVM systems will be shut down temporarily. Influent air samples will not be collected if the passive SVI mitigation system has already been implemented. Therefore, this criterion will be skipped for the passive systems.
- Sub-Slab Soil Vapor Rebound Sample Results: Rebound will be evaluated following the temporary shutdown. The rebound evaluation will consist of three consecutive heating season sampling events. If the sampling results for each of the three consecutive heating seasons are below the NYSDOH no further action screening criteria and the applicable EPA residential use RSLs for the contaminants of concern, then the SSVM systems will be shut down permanently. If, however, the sub-slab soil gas concentrations are higher than the screening criteria cited, the systems may be re-started. Alternatively, if the laboratory results are approaching but are still higher than the screening criteria cited, a human health risk assessment (prepared in accordance with EPA guidelines) will be performed to determine if the remedial action objective for SVI has been achieved. The same scenario exists for the passive SVI mitigation systems.

<u>LUC/ICs</u>: LUC/ICs in the form of soil restrictions, groundwater restrictions, and land-use restrictions for non-residential use were implemented at the SD-052-02 Building 775 Site and SD-052-01 Apron 2 Chlorinated Plume Site in the On-base Groundwater AOC Record of Decision (AFRPA, December 2008). SVI LUC/ICs will be implemented at these sites pursuant to the remedy recommended in this Proposed Plan.

Deed restrictions related to SVI have been placed in the deed for SD-052-01 Apron 2 Chlorinated Plume Site (Buildings 785 and 786). However, a modification to that deed will be necessary to follow the language provided below. The restrictions will remain within the Area Subject to ICs until EPA and NYSDEC approve a change:

• With respect to the potential for risks posed via indoor air contaminated by chemicals volatilizing from below the building slab (vapor intrusion), a grantee covenant will be included in the deed of any property within the SVI restriction area (Figure 10) that will require either of the following: (a) mitigation of any unacceptable risk as that risk is determined under CERCLA and the NCP in a circumstance with (1) any construction of new buildings (which includes any expansion of the footprint of an existing building) or (2) any change in the current use of existing buildings to a use that would increase the potential exposure of its users to vapor intrusion (e.g., "up zoning", as in changing land use



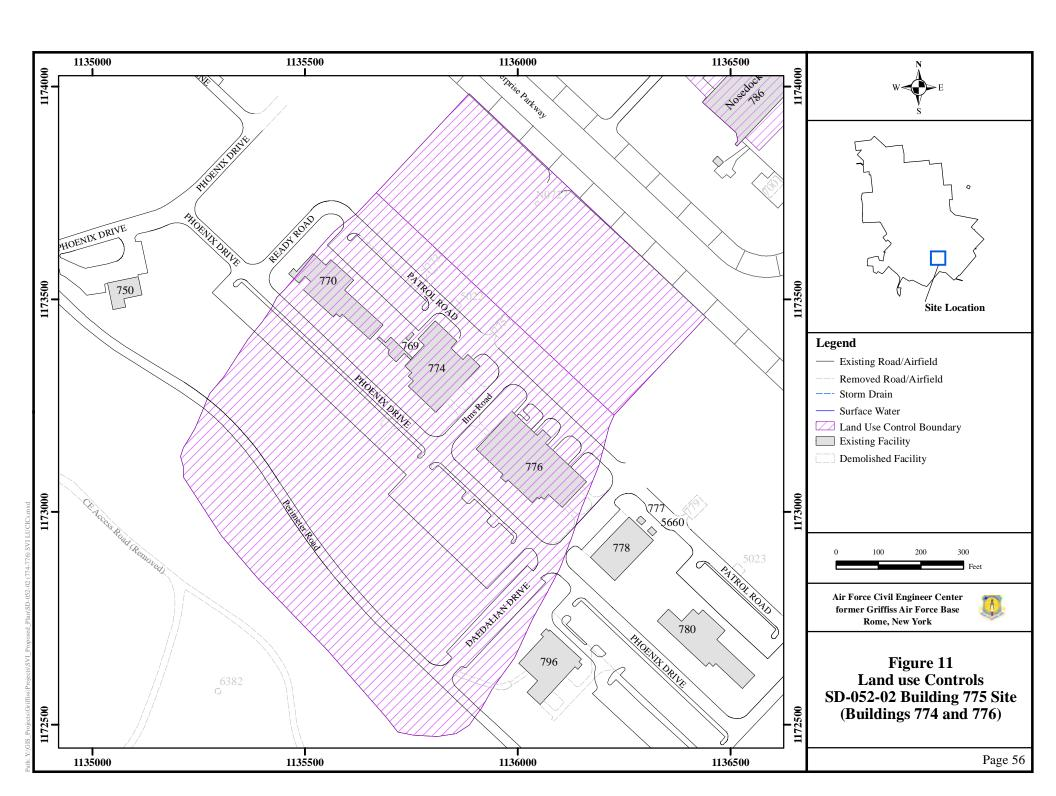
from commercial to residential); or (b) an evaluation of the potential for unacceptable risk associated with vapor intrusion that must occur prior to any construction of new buildings or any up zoning in the current use of existing buildings, and if an unacceptable risk under CERCLA and the NCP associated with vapor intrusion is posed, mitigation of the vapor intrusion shall be included in the design/construction of the structure prior to occupancy or implemented prior to the change in use. Any such mitigation or evaluations will be coordinated with the EPA and NYSDEC. This covenant will remain on the property until the property meets applicable criteria for acceptable risk for specified property use as such criteria and use are established in the applicable ROD, or until such time as it is agreed to by the Air Force, EPA, and NYSDEC.

• The slabs of Buildings 785 and 786 shall not be compromised without the prior written approval of EPA, NYSDEC and the Air Force.

As shown in Figure 10, the SVI boundary does not include Buildings 782, 783, and 784. An SVI evaluation was conducted at these buildings and all detections were below established screening levels and were indicative of acceptable risk. Therefore, the Nosedocks 1 and 2 ROD selected no further SVI action or evaluation for these buildings (AFRPA, July 2011).

Since Buildings 774 and 776 have been transferred, a modification to that deed will be necessary. The deed(s) for SD-052-02 Building 775 Site (Buildings 774 and 776) will be modified to include the following restrictions related to SVI and will remain within the Area Subject to Institutional Controls until EPA and NYSDEC approve a change:

- With respect to the potential for risks posed via indoor air contaminated by chemicals volatilizing from below the building slab (vapor intrusion), a grantee covenant will be included in the deed of any property within the SVI restriction area (Figure 11) that will require either of the following: (a) mitigation of any unacceptable risk as that risk is determined under CERCLA and the NCP in a circumstance with (1) any construction of new buildings (which includes any expansion of the footprint of an existing building) or (2) any change in the current use of existing buildings to a use that would increase the potential exposure of its users to vapor intrusion (e.g., "up zoning", as in changing land use from commercial to residential); or (b) an evaluation of the potential for unacceptable risk associated with vapor intrusion that must occur prior to any construction of new buildings or any up zoning in the current use of existing buildings, and if an unacceptable risk under CERCLA and the NCP associated with vapor intrusion is posed, mitigation of the vapor intrusion shall be included in the design/construction of the structure prior to occupancy or implemented prior to the change in use. Any such mitigation or evaluations will be coordinated with the EPA and NYSDEC. This covenant will remain on the property until the property meets applicable criteria for acceptable risk for specified property use as such criteria and use are established in the applicable ROD, or until such time as it is agreed to by the Air Force, EPA, and NYSDEC.
- The slabs of Buildings 774 and 776 shall not be compromised without the prior written approval of EPA, NYSDEC and the Air Force.



9 COMMUNITY PARTICIPATION

The agencies desire to have an open dialogue with citizens concerning the proposed remedy and encourage citizens to participate by commenting on the proposal for SVI mitigation by horizontal sub-slab depressurization at the sites. This interaction between the agencies and the public is critical to the CERCLA process and to making sound environmental decisions. Details on these sites, the environmental program, and all reports referred to in this document are available for review in the AFCEC administrative record website at http://afcec.publicadmin-Record.us.af.mil.

The public is encouraged to review all aspects of previous investigations for these sites and administrative record and comment on the agencies' proposal for SVI mitigation by horizontal sub-slab depressurization at the sites.

The agencies will consider all public comments on this proposed plan in preparing the ROD. Depending on comments received, the plan presented in the ROD could be different from the preferred alternatives presented in this proposed plan. All written and verbal comments will be summarized and responded to in the responsiveness summary section of the ROD, which is scheduled to be issued by **DATE**, 20156.

To Participate:

Whether you are reading this type of document for the first time or are familiar with the Superfund process, you are invited to participate in the process.

- Read this proposed plan and review additional documents in the administrative record file.
- Contact the Air Force, EPA, or NYSDEC project managers listed on page 58 to ask questions or request information.
- Attend a public meeting and give verbal comments.
- Submit written comments by DATE, 2016.

9.1 Public Comment Period

The agencies have set a public comment period from DATE, 2016 to DATE, 2016 to encourage public participation in the selection process. Written comments should be sent to:

Mr. David S. Farnsworth AFCEC/CIBE – Plattsburgh 8 Colorado Street, Suite 121 Plattsburgh NY, 12903

9.2 Public Meeting

The comment period includes a public meeting at which the Air Force will present the proposed plan. Representatives from the agencies will be available to answer questions and accept both oral and written comments. The public meeting is scheduled for TIME pm, DATE, 2016, and will be

held at Griffiss Institute, 725 Daedalian Drive, Griffiss Business & Technology Park, Rome, New York.

9.3 Additional Griffiss Air Force Base Environmental Information

Site documentation and general information concerning the environmental program at the former Griffiss AFB can be found on the AFCEC administrative record website at http://afcec.publicadmin-Record.us.af.mil. Visit the website to inquire about the installation activities or obtain background information.

9.4 Agencies

Three agencies have been identified in the Federal Facilities Agreement: the Air Force, NYSDEC, and EPA. The agreement ensures that environmental impacts on public health, welfare, and the environment associated with past and present activities at the former Griffiss AFB are thoroughly investigated and appropriate remedial actions are taken as necessary to protect public health, welfare, and the environment. Any of the following agency representatives may be contacted to obtain additional information:

Air Force:

Mr. David S. Farnsworth AFCEC/CIBE – Plattsburgh 8 Colorado Street, Suite 121 Plattsburgh, New York 12903 518-563-2871

NYSDEC:

Ms. Heather Bishop NYSDEC 625 Broadway Albany, New York 12233 518-402-9692

EPA:

Mr. Robert Morse EPA, Region II 290 Broadway, 18th Floor New York, New York 10007-1866 212-637-4331

10 REFERENCES

- AECOM, CAPE, FPM, Final Uniform Federal Policy For Quality Assurance Project Plan, Former Griffiss Air Force Base, Rome, New York, November 2011.
- Air Force Institute for Operational Health, *Guide for the Assessment of the Vapor Intrusion Pathway*, IOH-RS-BR-SR-2206-0001, February 2006.
- Air Force Real Property Agency, *Final Record of Decision for the On-base Groundwater AOC (SD-52)*, Former Griffiss Air Force Base, Rome, New York, December 2008.
- Air Force Real Property Agency, Final Record of Decision for the Nosedocks 1 and 2 Area of Concern at the Former Griffiss Air Force Base, Rome, NY, July 2011
- CAPE/FPM Remediations, Inc., Quarterly Operations and Maintenance Report, (4th Quarter / Calendar Year 2011), SD052 (Buildings 774, 776, 785 and 786), Monitoring Program, Former Griffiss Air Force Base, Rome, New York, Revision 1.0, May 2012.
- CAPE/FPM Remediations, Inc., Quarterly Operations and Maintenance Report, (3rd Quarter / Calendar Year 2014), SD052 (Buildings 774, 776, 785 and 786), Monitoring Program, Former Griffiss Air Force Base, Rome, New York, January 2015.
- Ecology & Environment, Inc., *Final Feasibility Study at Building 775*, Former Griffiss Air Force Base, Rome, New York, April 2005.
- Ecology & Environment, Inc., Final Soil Vapor Intrusion Survey Data Summary Report for Apron 2, Building 817/WSA, Building 775, and AOC 9, Former Griffiss Air Force Base, Rome, New York, August 2007.
- FPM Group Ltd, Final Remedial Investigation Report at Nosedocks/Apron 2, Former Griffiss Air Force Base, Rome, New York, April 2004.
- FPM Group Ltd, *Feasibility Study at Nosedocks/Apron* 2, Former Griffiss Air Force Base, Rome, New York, May 2005.
- FPM Group Ltd, Assumptions and Screening Levels for Soil Vapor Intrusion Evaluation, Industrial/Commercial Scenario, Revision 0.1, October 2007.
- FPM Group Ltd, Final Work Plan for Soil Vapor Intrusion Sampling at Multiple Sites, former Griffiss Air Force Base, Revision 0.0, April 2008.
- FPM Group Ltd, *Draft Soil Vapor Intrusion Evaluation, Soil Vapor Intrusion Sampling Buildings* 774, 776, 785, 786 and 817, Former Griffiss Air Force Base, Revision 0.0, July 2008.

- FPM Group Ltd., Final Spring 2010 Annual Report Performance Monitoring at On-Base Groundwater Area of Concern, Former Griffiss Air Force Base, Rome, NY, December 2011.
- FPM Group Ltd., Draft Spring 2014 Annual Report Performance Monitoring at On-Base Groundwater Area of Concern, Former Griffiss Air Force Base, Rome, NY, July 2014.
- FPM Group Ltd., Final Feasibility Study Evaluation of Alternatives and Conceptual Design of Soil Vapor Mitigation at Buildings 774, 776, 785 and 786, Former Griffiss Air Force Base, Rome, New York, February 2010.
- FPM Group Ltd., *Draft Report Sub-Slab Vapor Mitigation Pilot Study*, Former Griffiss Air Force Base, Rome, NY, May 2011.
- FPM Remediations, Inc., *Draft Work Plan for Sub-Slab Vapor Mitigation Design*, Former Griffiss Air Force Base, Revision 0.0, February 2011.
- FPM Remediations, Inc. Final Completion Report Sub-Slab Vapor Mitigation Systems, Buildings 774, 776, 785 and 786, Former Griffiss Air Force Base, Rome, New York, Revision 0.0, February 2013.
- FPM Remediations, Inc. Final Quarterly Operations and Maintenance Report for SD-052-02 Building 775 Site [Buildings 774 and 776] and SD-052-01 Apron 2 Chlorinated Plume Site [Buildings 785 and 786] Sub-slab Vapor Mitigation Systems (3rd Quarter/2014), February 2015.
- Law Engineering and Environmental Services, Inc., *Draft-Final Remedial Investigations at 31 AOCs*, Former Griffiss Air Force Base, Rome, NY, December 1996.
- New York State Department of Health, Guidance for Evaluating Soil Vapor Intrusion in the State of New York, Public, Final, October 2006.
- NYSDEC, New York State Ambient Water Quality Standards and Guidance Values, June 1998.
- Parsons, Final Remedial Action Work Plan (RA WP), On-Base Groundwater Remediation Work Plan, Former Griffiss Air Force Base, Rome, NY, July 2008.
- United States Environmental Protection Agency, *Soil Vapor Extraction Technology: Reference Handbook*. Cincinnati, OH: Office of Research and Development. EPA/540/2-91/003, 1991.
- United States Army Corps of Engineers, Soil Vapor Extraction and Bioventing Engineer Manual (EM-1110-1-4001), 3 June 2002.

11 GLOSSARY

Administrative Record: A file established and maintained in compliance with section 113(K) of the Comprehensive Environmental Response, Compensation, and Liability Act consisting of information upon which the lead agency bases its final decisions on the selection of remedial method(s) for a Superfund site. The Administrative Record is available to the public.

Agency for Toxic Substances and Disease Registry (ATSDR): The federal agency responsible for performing health assessments for facilities on the National Priorities List.

Base Realignment and Closure Act (BRAC): A federal law that established a commission to determine which military bases would be closed and which would remain active.

Comprehensive Environmental Response, Compensation, and Liability Act (CERCLA): A federal law passed in 1980 and modified in 1986 by the Superfund Amendments and Reauthorization Act (SARA). The act requires federal agencies to investigate and remediate abandoned or uncontrolled hazardous waste sites.

Federal Facility Agreement: An agreement between the EPA, the State of New York, and the Air Force to evaluate waste disposal sites at the former Griffiss AFB and perform remediation if necessary.

Feasibility Study (FS): An evaluation to identify and evaluate appropriate remedial goals and remedial alternatives for a site based upon United States Environmental Protection Agency criteria.

Groundwater Recharge Zone: An area where the underlying aquifer (water bearing zone) receives water (recharge) through downward flow from both precipitation which infiltrates into the ground and other surface water bodies such as streams, lakes, etc.

Installation Restoration Program (IRP): The United States Air Force subcomponent of the Defense Environment Restoration Program (DERP) that specifically deals with investigating and remediating sites associated with suspected releases of toxic and hazardous materials from past activities. The DERP was established to clean up hazardous waste disposal and spill sites at Department of Defense facilities nationwide.

Institutional Controls: Non-engineering measures designed to prevent or limit exposure to hazardous substances left in place at a site, or to verify the effectiveness of the chosen remedy. Institutional controls are usually, but not always, legal controls, such as easements, restrictive covenants, and zoning ordinances.

Monitoring: Ongoing collection of information about the environment that helps gauge the effectiveness of a cleanup action. Information gathering may include groundwater well sampling, surface water sampling, soil sampling, air sampling, and physical inspections.

National Oil and Hazardous Substances Pollution Contingency Plan (NCP): The NCP provides the organization, structure and procedures for preparing for and responding to discharges of oil and releases of hazardous substances, pollutants, and contaminants. The NCP is required under CERCLA and the Clean Water Act, and EPA has been delegated the responsibility for preparing and implementing the NCP. The NCP is applicable to response actions taken pursuant to the authorities under CERCLA and the Clean Water Act.

National Priorities List: EPA's list of the most serious uncontrolled or abandoned hazardous waste sites identified for possible long-term remedial action under the Superfund program.

Operation and Maintenance (O&M): A step in the remedial program. While a site is being remediated, it is overseen to make sure that the remedy is working as planned and that the construction remains operational.

Proposed Plan: A public document that solicits public input on a recommended remedial alternative to be used at a National Priorities List (NPL) site. The Proposed Plan is based on information and technical analysis generated during the RI/FS. The recommended remedial action could be modified or changed based on public comments and community concerns.

Record of Decision (ROD): A public document that explains the remedial alternative to be used at a National Priorities List (NPL) site. The ROD is based on information and technical analysis generated during the remedial investigation, and on consideration of the public comments and community concerns received on the Proposed Plan. The ROD includes a Responsiveness Summary of public comments.

Remedial Action: An action that stops or substantially reduces a release or threat of a release of hazardous substances that is serious but not an immediate threat to human health or the environment.

Remedial Investigation (RI): An investigation that determines the nature and extent and composition of contamination at a hazardous waste site. It is used to assess the types of remedial options that are developed in the feasibility study.

Semivolatile Organic Compounds (SVOCs): Organic constituents which are generally insoluble in water and are not readily transported in groundwater.

Superfund: The trust fund, created by CERCLA out of special taxes, used to investigate and clean up abandoned or uncontrolled hazardous waste sites. Out of this fund EPA either: (1) pays for site remediation when parties responsible for the contamination cannot be located or are unwilling or unable to perform the work or (2) takes legal action to force parties responsible for site contamination to clean up the site or pay back the federal government for the cost of the remediation. Federal facilities are not eligible for Superfund monies.

Volatile Organic Compounds (VOCs): Organic constituents which tend to volatilize or to change from a liquid to a gas form when exposed to the atmosphere. Many VOCs are readily transported in groundwater.

